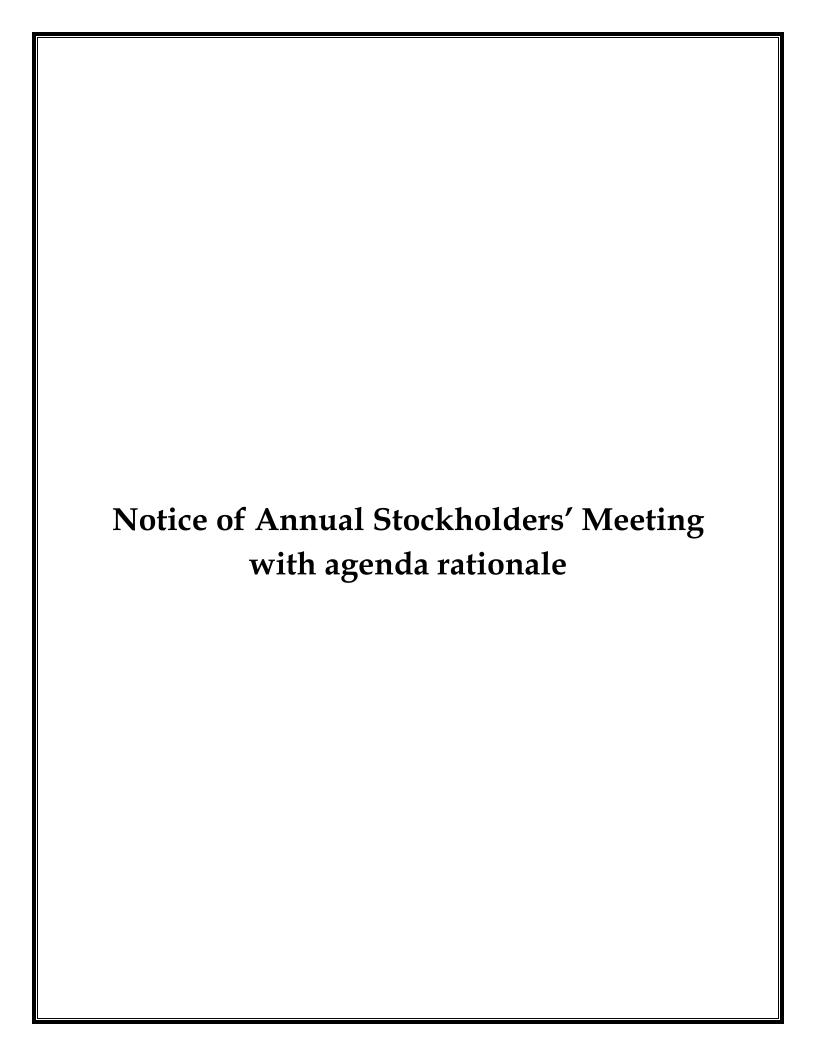
COVER SHEET

														0	0	0	0	0	2	3	7	3	6	
						1					1							1					- 1	
\mathbf{S}	T	E	N	I	E	L		M	A	N	U	F	A	C	T	U	R	I	N	G				
	Ι _	-				-		-	1 -	1 ,	<u> </u>	I			1	1								
C	O	R	F		0	R	A	T	I	()	N												
									(C	omp	oany	's F	ull N	lame	e)									
G	A	T	E	W	7 A	Y		В	U	S	Ι	N	E	S	S		P	Α	R	K				
						1						1								ı				
В	R	G	Y			J	A	V	A	L	E	R	A		G	E	N	•						
						1																1	1	1
T	R	I	A	S		C	A	V	I	T	E													
						1				ı	1	1	1	1	1	1	1				1		1	1
							(Bu	sines	ss A	ddre	ess :	No.	Stre	et/C	ity/P	rovi	nce))						
		PH	IIL I	V/	AN A	. CI	HAN	[Г				868	7 119	95		
					ct Pe											_	С	omr					Numb	er
					_													•	,		•			
1	2		3	1																				
												Defi							L				y of	
												ifor									Ap	ril		
Mo	nth		Do	av.					L	Т		State RM T										_		
MO		al Y		лy						1	·Or	LIVI I	IPI	2						Δr	ทแล	1 Me	eting	г
	1 150	our r	Cui						Г											7 11	iiiuu	1 1710	عادانات	,
							S	Secoi	ıdar	y Li	cen	se T	ype,	If A	pplio	cable	e							
										,			,											
De	pt. R	lequ	iring	th	is Do	oc.																ticles	S	
																			Nur	nber	/Sec	tion		
														Т-	.t.1	۰ - د د	+	ot D			œ			
														10	tal A	4IIIO	unt	OI E	OIT	ywin	gs			
To	tal N	lo 0	f Sto	ck	hold	ers				<u> </u>			Don	nesti	c			L			For	eign		
10	iui i	.0.0	1 500	, CIX	nora	515							Don	10511	•						1 01	01511		
	To be accomplished by SEC Personnel concerned																							
LL			File	Nu	mbe	r								LCU	J				_					
		Γ	ocu	me	nt I.I).																		
											-		(Cash	ier			-						
		ST	AM	PS	5																			

 $\Remarks = pls$. Use black ink for scanning purposes.



STENIEL MANUFACTURING CORPORATION NOTICE OF ANNUAL MEETING OF STOCKHOLDERS

Dear Stockholder:

Please be advised that **STENIEL MANUFACTURING CORPORATION** (the **Company**) will hold its annual stockholders' meeting **(ASM) VIRTUALLY**¹ on **November 19**, **2020**, Thursday at 1:30 p.m.

The agenda of the meeting shall be as follows:

- 1. Call to Order
- 2. Certification of Notice and Determination of Quorum
- 3. Approval of the Minutes of the Previous Annual Stockholders' Meeting held on July 17, 2019
- 4. President's Report
- 5. Ratification of all acts of the Board, the Board Committees and Management during their term
- 6. Election of Directors
- 7. Appointment of the External Auditor for 2020-2021
- 8. Reconfirmation of the Increase of the Company's Authorized Capital Stock from One Billion Pesos (Php1,000,000,000.00) divided into One Billion (1,000,000,000) Common Shares with par value of One Peso (Php1.00) per share to Two Billion Pesos (Php2,000,000,000.00) divided into Two Billion (2,000,000,000) Common Shares with par value of One Peso (Php1.00)
- 9. Other Matters
- 10. Open Forum
- 11. Adjournment

Attached is the rationale for the above agenda items for reference.

In light of the COVID-19 pandemic, the Company will not be conducting a physical ASM. Stockholders of record as of October 16, 2020 are entitled to notice of, and may only attend and/or participate in, the ASM or any adjournment thereof via proxy and remote communication, and vote *in absentia*.

Should you choose to participate in the ASM via remote communication and to cast your votes *in absentia*, please notify the Office of the Corporate Secretary at **steniel.asm@gmail.com** and submit the complete supporting documents no later than **November 9, 2020**. The detailed registration and voting procedures may be accessed at http://www.steniel.com.ph/asm-2020,

¹ Through remote or electronic means of communication

Steniel

STENIEL MANUFACTURING CORPORATION

and in the Guidelines for Participation via Remote Communication and Voting *In Absentia* (the **Guidelines**) appended as Annex "A".

In case you wish to appoint a proxy for the meeting, you may accomplish a proxy form (which need not be notarized) together with complete supporting documents set forth in the *Guidelines* and submit the same to the Office of the Corporate Secretary at the 33rd Floor, The Orient Square, F. Ortigas Jr. Road, Ortigas Center, Pasig City via courier delivery or by email to **steniel.asm@gmail.com** on or before **November 9, 2020.**

Stockholders who have successfully registered may cast their votes and will be provided access to the live streaming of the meeting. For complete information on the ASM, please visit http://www.steniel.com.ph/asm-2020.

Your attendance is earnestly requested.

PHIL IVAN A. CHAN

Mis amile

Corporate Secretary

Rationale for Agenda Items:

Agenda Item No. 3: Approval of Minutes of the Annual Stockholders' Meeting Held on July 17, 2019

The Minutes of the annual stockholders' meeting held on July 17, 2019 were prepared within the period prescribed by pertinent laws, rules and regulations. The results of the annual stockholders' meeting were also disclosed with The Philippine Stock Exchange, Inc. immediately after the annual meeting. The Board of Directors recommends the shareholders to consider subject minutes for approval on November 19, 2020.

Agenda Item No. 4: Approval of Annual Report for the Year 2019

The Company's 2019 performance results have been duly summarized in the Annual Report, which includes the Audited Financial Statements (AFS) of the Company for the year ended 2019. The AFS have been reviewed by the Audit Committee and the Board of Directors, and have been audited by the external auditors who expressed an unqualified opinion on the aforementioned financial statements. The Annual Report is posted in the Company's website.

Agenda Item No. 5: General ratification of the acts of the Board of Directors, Board Committees and the Management from the date of the last annual stockholders' meeting up to the date of this meeting

The Company's performance in 2019, as detailed in the Annual Report, is attributed to the strategic directions and key policies set by the Board of Directors which were effectively executed and complied with by management in conformance with good corporate governance and ethical best practices.

Agenda Item No. 6: Election of Directors for 2020-2021

The Company's Nomination Committee has pre-screened the list of candidates for directors. Their proven competence, expertise and qualifications based on current regulatory standards, will help sustain the Company's solid performance for the benefit of all its shareholders.

Agenda Item No. 7: Appointment of External Auditor

Based on the recommendation of the Audit Committee, the Board concurred with the recommendation to re-appoint KPMG R.G. Manabat & Co. as the Company's external auditors for the fiscal year 2020. KPMG R.G. Manabat & Co. is one of the leading auditing firms in the country and is duly accredited with the SEC.

Agenda Item No. 8: Reconfirmation of the Increase of Authorized Capital Stock

The increase of the Company's authorized capital stock from Php1 Billion to Php2 Billion which was approved by the stockholders in the annual stockholders' meeting held on 17 July 2019 will be presented to the stockholders for reconfirmation, in compliance with the six (6)-month reglementary period from the date of approval for filing of the application with the Securities and Exchange Commission as required under Section 37 of the Revised Corporation Code.

Annex "A"

STENIEL MANUFACTURING CORPORATION 2020 ANNUAL STOCKHOLDERS' MEETING November 19, 2020 at 1:30 p.m.

Guidelines for Participating via Remote Communication and Voting In Absentia

The 2020 Annual Stockholders' Meeting (**ASM**) of Steniel Manufacturing Corporation (the **Company**) will be held on **November 19, 2020**, Thursday, at **1:30 p.m.** Stockholders of record as of October 16, 2020 are entitled to notice of, to attend and, to participate in and vote at the ASM or any adjournment thereof.

In light of the COVID-19 pandemic and in consideration of the health risks and safety concerns of everyone involved, the Company will not be conducting a physical ASM. Stockholders may attend, vote at, and participate in, the ASM via proxy and remote communication or *in absentia*.

Pursuant to Sections 57 and 23 of the Revised Corporation Code and SEC Memorandum Circular No. 6-2020, which allow voting *in absentia*, the Company has set up the following procedure for stockholder registration, participation via remote communication and voting *in absentia* on the ASM agenda items.

Stockholders who vote *in absentia* or who participate via remote communication shall be deemed present for purposes of quorum.

(1) Pre-ASM Registration and Validation Procedures

Stockholders who choose to participate in the ASM via remote communication and cast their votes *in absentia* must notify the Corporate Secretary *no later than* **November 9, 2020** by sending scanned copies of the foregoing via <u>EMAIL</u> to **steniel.asm@gmail.com**.

Scanned copies of the documents submitted as attachments via email must be in clear copies in JPG or PDF format, with each file size not exceeding 2MB.

The Office of the Corporate Secretary, shall reply via email, within three (3) business days from receipt of the documents, confirming successful registration and providing the link and meeting details to the Company's 2020 ASM **OR** requiring re-submission in case of deficient documents. Should you not receive an e-mail reply within three (3) business days from receipt of your submission, please call +632 8687 1195 to 96. You may also call +632 8403 9853 and look for Mr. Zaldy A. Adana.

<u>Steniel</u>

STENIEL MANUFACTURING CORPORATION

Documentary Requirements

Certificated Individual Stockholders

- 1. Stockholder's valid government-issued ID² with photo, signature and personal details, preferably with residential address
- 2. Stock certificate number/s
- 3. A valid and active e-mail address and contact number of the stockholder
- 4. In case of proxy appointment, a duly accomplished and signed proxy indicating the votes on the agenda items.

Certificated Multiple Stockholders or Joint Owners

- 1. Valid government-issued ID³ of ALL stockholders with photo, signature and personal details, preferably with residential address
- 2. Stock certificate number/s
- 3. A valid and active e-mail address and contact number of the authorized representative
- 4. Proof of authority of stockholder voting the shares signed by the other registered stockholders, for shares registered in the name of multiple stockholders (need not be notarized)
- 5. In case of proxy appointment, a duly accomplished and signed proxy indicating the votes on the agenda items.

Certificated Corporate/Partnership Stockholders

- 1. Secretary's Certification of Board resolution attesting to the authority of the representative to participate by remote communication for and on behalf of the Corporate/Partnership
- 2. Stock certificate number/s
- 3. Authorized representative's valid government-issued ID ⁴ with photo, signature and personal details, preferably with residential address
- 4. A valid and active e-mail address and contact number of the authorized representative
- 5. In case of proxy appointment, a duly accomplished and signed proxy indicating the votes on the agenda items.

Stockholders with Shares under PCD Participant/Broker Account

- 1. Certification from broker as to the number of shares owned by the stockholder
- 2. Stockholder's valid government-issued ID⁵ with photo, signature and personal details, preferably with residential address

² E.g. passport, driver's license, unified multipurpose ID

³ E.g. passport, driver's license, unified multipurpose ID

⁴ E.g. passport, driver's license, unified multipurpose ID

⁵ E.g. passport, driver's license, unified multipurpose ID

Steniel

STENIEL MANUFACTURING CORPORATION

- 3. A valid and active e-mail address and contact number of the stockholder
- 4. In case of proxy appointment, a duly accomplished and signed proxy indicating the votes on the agenda items.

(2) Procedure for Voting in Absentia

Stockholders who have successfully registered will be duly notified via email by the Office of the Corporate Secretary. Registered stockholders may then cast their votes for the agenda items by accomplishing the print-out of the Company's ballot form. The ballot form can be accessed and downloaded from the Company's website at http://www.steniel.com.ph/asm-2020.

Steps for Voting in Absentia

- 1. Access and download the ballot form.
- 2. Vote on each agenda item on the ballot print-out.

Kindly refer to the rationale for agenda items appended to the Notice of Meeting for a brief description of each agenda item.

- 2.a. Stockholders may vote "Yes", "No", or "Abstain" on each agenda item for approval.
- 2.b. For the election of directors, a stockholder has the following options:
 - i. vote for all nominees;
 - ii. withhold vote for any of the nominees; or
 - iii. vote for certain nominees only

Reminder: A stockholder (a) may vote such number of his/her shares for as many persons as there are directors to be elected, or (b) may cumulate said shares and give one (1) candidate as many votes as the number of directors to be elected (15 Directors) multiplied by the number of his shares shall equal, or (c) may distribute them on the same principle among as many candidates as he/she shall see fit, provided, that the total number of votes cast shall not exceed the number of shares owned by the stockholder.

3. Upon finalizing his/her vote, the stockholder can submit the ballot by sending a clear, scanned copy thereof in JPG or PDF format to steniel.asm@gmail.com <u>no later than November 18, 2020.</u>

The e-mail attachment file size must not exceeding 2MB.

(3) ASM Proper via Livestream

Livestream Access

The ASM will be broadcasted live. Registered stockholders can participate via remote communication by accessing the livestream through the link and meeting details provided by the Office of the Corporate Secretary. Instructions on how to access the livestream will also be provided to registered stockholders in the confirmation of registration via e-mail reply from the Office of the Corporate Secretary.

The meeting proceedings shall be recorded and adequately maintained by the Company in video format, and will be made available to participating stockholders upon request. Stockholders may access the video recording of the ASM by sending an e-mail request to steniel.asm@gmail.com

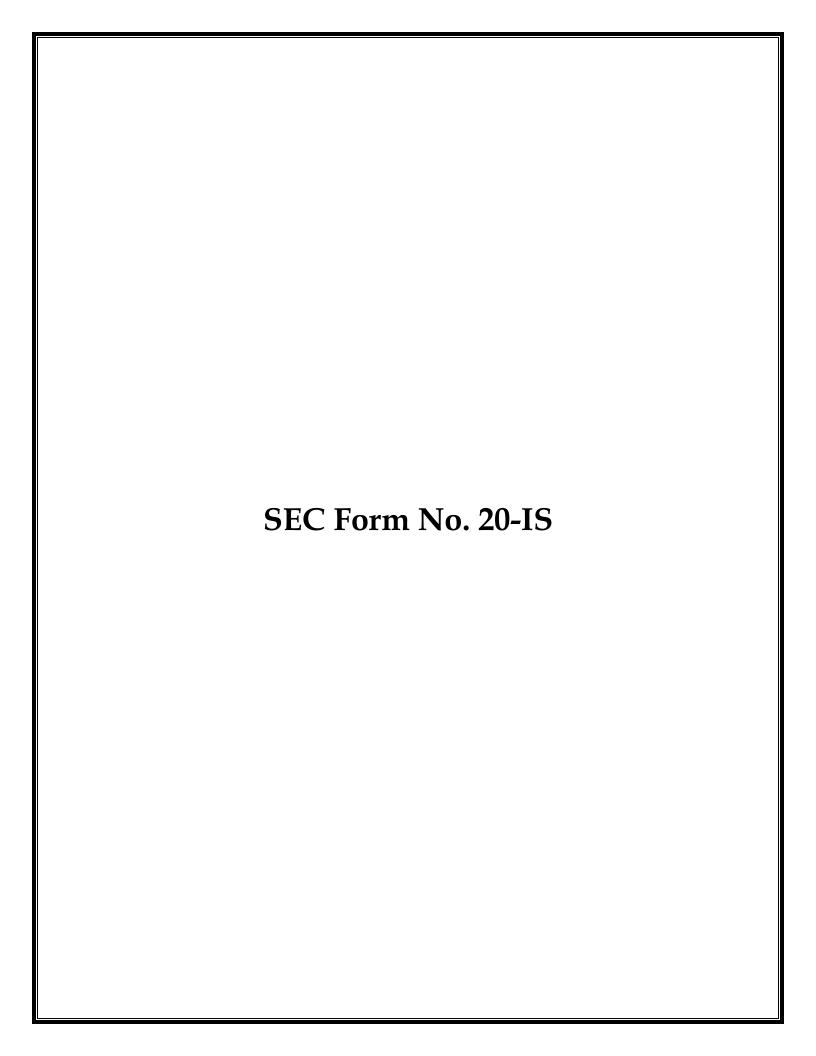
Open Forum

The Company will hold an Open Forum during a portion of the virtual ASM, during which the meeting's moderator will read and where representatives of the Company shall endeavor to answer as many of the matters or issues raised by stockholders as time will permit.

Stockholders may send their questions/comments in advance by sending an email with the subject head "ASM 2020 Open Forum" to steniel.asm@gmail.com not later than 1:30 p.m. of November 19, 2020. Stockholders may also course their comments and/or questions during the ASM through the "chatbox" feature to be provided in the livestreaming platform.

Matters or issues raised and received but not entertained during the Open Forum due to time constraints will be addressed separately by the Company through the stockholders' email address.

For any clarifications on the foregoing procedures, or for any other ASM-related queries, please contact the Office of the Corporate Secretary at steniel.asm@gmail.com.



SECURITIES AND EXCHANGE COMMISSION

SEC FORM 20-IS INFORMATION STATEMENT PURSUANT TO SECTION 20 OF THE SECURITIES REGULATION CODE

1.	Check the appropriate box:	
	[] Preliminary Information Statement[✓] Definitive Information Statement	
2.	Name of Registrant as specified in its charte	er: Steniel Manufacturing Corporation
3.	Province, country or other jurisdiction of incorporation or organization:	Manila, Philippines
4.	SEC Identification Number:	23736
5.	BIR Tax Identification Code:	000-099-128
6.	Address of Principal Office/Postal Code:	Gateway Business Park, Brgy. Javalera General Trias, Cavite City
7.	Registrant's telephone number, including area code:	(046) 433-00-66
8.	Date, time and place of the meeting of secu	rity holders:
	November 19, 2020, Th via Remote Cor	
9.	Approximate date on which the Information Statement is first to be sent or given to security holders:	October 29, 2020
10.		8 and 12 of the Securities Regulation Code or s Act (information on number of shares and rate registrants):
	Title of Each Class	Number of Shares of Common Stock Outstanding or Amount of Debt Outstanding
	Common Shares	1,000,000,000
11.	Are any or all of registrant's securities liste Yesx No	d on a Stock Exchange?
	If yes, disclose the name of such Stock Excl	nange and the class of securities listed therein:

STENIEL MANUFACTURING CORPORATION

INFORMATION STATEMENT

WE ARE NOT ASKING FOR A PROXY AND YOU ARE REQUESTED NOT TO SEND US A PROXY.

A. GENERAL INFORMATION

ITEM 1. DATE, TIME AND PLACE OF ANNUAL MEETING OF SECURITY HOLDERS (THE "ANNUAL MEETING") OF STENIEL MANUFACTURING CORPORATION (THE "COMPANY")

(a) Date: **November 19, 2020, Thursday**

Time: 1:30 p.m.

Place: N/A (via Remote Communication)

Complete mailing address of the Principal office of the Registrant:

Gateway Business Park, Brgy. Javalera General Trias, Cavite

(b) Approximate date on which copies of the Information Statement are first to be sent or given to Security Holders:

October 29, 2020

In light of the COVID-19 pandemic, the Company will not be conducting a physical Annual Meeting. Stockholders of record as of **October 16, 2020** are entitled to notice of, and may only attend and/or participate in, the Annual Meeting or any adjournment thereof via proxy or remote communication, and vote *in absentia*. The detailed registration and voting procedures may be accessed at http://steniel.com.ph/asm-2020, and in the Guidelines for Participation via Remote Communication and Voting *In Absentia* (the "Guidelines") appended hereto as **Annex A**.

ITEM 2. DISSENTERS' RIGHT OF APPRAISAL

There is no matter to be presented for stockholders' approval during the Annual Meeting that may occasion the exercise of the right of appraisal.

ITEM 3. INTEREST OF CERTAIN PERSONS IN MATTERS TO BE ACTED UPON

No director or officer of the Company since the beginning of the last fiscal year, or any nominee for election as director, nor any of their associates, has any substantial interest, direct or indirect, by security holdings or otherwise, in any matter to be acted upon in the meeting, other than election to office.

No director of the Company has informed the Company in writing that he intends to oppose any action to be taken by the Company at the Annual Meeting.

B. CONTROL AND COMPENSATION INFORMATION

ITEM 4. VOTING SECURITIES AND PRINCIPAL HOLDERS THEREOF

(a) Voting securities entitled to vote at the Annual Meeting:

As of September 30, 2020, there are 1,000,000,000 shares of the Company's common stock outstanding and entitled to vote at the Annual Meeting. One share is equivalent to one vote except in the election of directors where one share is entitled to as many votes as there are directors to be elected.

(b) Record Date

Only holders of the Company's stock of record at the close of business on **October 16, 2020** (the "**Record Date**") acting in person or by proxy on the day of the meeting are entitled to vote at the Annual Meeting to be held on **November 19, 2020**.

(c) Election of directors and voting rights (Cumulative Voting)

Each stockholder may vote the number of shares of stock outstanding in his own name as of Record Date for as many persons as there are directors to be elected or he may cumulate said shares and give one candidate as many votes as the number of directors to be elected multiplied by the number of his shares shall equal, or he may distribute them on the same principle among as many candidates as he shall see fit; provided, that the total number of votes cast by him shall not exceed the number of shares owned by him as shown in the books of the Company multiplied by the whole number of directors to be elected. No delinquent stock shall be voted. Cumulative voting is allowed for election of members of the Board.

(d) Security Ownership of Certain Record and Beneficial Owners and Management

(1) Security Ownership of Certain Record and Beneficial Owners

The table below shows persons or groups known to the Company as of September 30, 2020 to be directly or indirectly the record or beneficial owner of more than 5% of the Company's voting securities:¹

Title of Class	Name, Address, Citizenship of Record Owner & Relationship with Issuer	Name of Beneficial Owner And Relationship with Record Owner	No. of Shares Held	% of Ownership
Common	Steniel (Netherlands) Holdings ² B. V Strawinskylaan 3105 Atrium, 1077 ZX Amsterdam, The Netherlands Registered Stockholder	Right Total Investments Limited (owner of 100% of Steniel (Netherlands) Holdings B.V.)	720,848,912	72.08%
Common	Roxburgh Investments	Same as record holder	123,817,953	12.38%

¹ Based on records of the stock transfer agent, Stock Transfer Service, Inc. (Masterlist of Stockholders as of September 30, 2020).

² Steniel (Netherlands) Holdings B.V. ("Steniel Netherlands") is a corporation organized and existing under the laws of Netherlands.

Title of Class	Name, Address, Citizenship of Record Owner & Relationship with Issuer	Name of Beneficial Owner And Relationship with Record Owner	No. of Shares Held	% of Ownership
	Limited (British Virgin Islands) P.O. Box 957 Offshore Incorporations Center Road Town, Tortola British Virgin Islands Registered Stockholder			
Common	PCD Nominee Corporation (Filipino) ³ 6th Flr. Makati Stock Exchange, 6767 Ayala Ave., Makati City Registered Stockholder	Philippine Central Depository, Inc. Various Participants	85,056,796	8.51%

The Company's parent company is Steniel (Netherlands) Holdings B.V. ("SNHBV"), which owns 72.08% of the common shares of the Company. SNHBV is 100% owned by Right Total Investments Limited, a British Virgin Islands company.

(2) Security Ownership of Management

As of September 30, 2020, the security interest of directors and management is as follows:

Name and Address of Beneficial Owner	Position	Title of Class	Amount/ Nature of Ownership	% of Ownership
Mark O. Vergara	Chairman	Common	1(D)	nil
33 rd Floor, The Orient Square				
F. Ortigas, Jr. Road				
Ortigas Center, Pasig City				
Nixon Y. Lim	Director/	Common	1 (D)	nil
c/o Gateway Business Park	President/CEO			
Brgy. Javalera, Gen. Trias,				
Cavite				
Eliza C. Macuray	Director/Vice	Common	1 (D)	nil
c/o Gateway Business Park	President/CFO			
Brgy. Javalera, Gen. Trias,				
Cavite				
Esteban C. Ku	Director	Common	1 (D)	nil

³ PCD Nominee Corporation is a wholly-owned subsidiary of the Philippine Central Depository, Inc. ("PCD"). It is the registered owner of the shares in the books of the Company's stock and transfer agent. The beneficial owners of such shares are PCD's participants, who hold the shares on their own behalf or on behalf of their clients. PCD is a private company organized by major institutions actively participating in Philippine capital markets to implement the automated book-entry system of handling securities transactions in the Philippines.

Name and Address of Beneficial Owner	Position	Title of Class	Amount/ Nature of Ownership	% of Ownership
c/o Gateway Business Park				
Brgy. Javalera, Gen. Trias,				
Cavite		_		
Kenneth George D. Wood	Independent	Common	1 (D)	nil
c/o Gateway Business Park	Director			
Brgy. Javalera, Gen. Trias,				
Cavite				
Adam Anthony S. Cabe III	Independent	Common	1 (D)	nil
c/o Gateway Business Park	Director			
Brgy. Javalera, Gen. Trias,				
Cavite				
Rhea M. Alarcon	Independent	Common	1 (D)	nil
c/o Gateway Business Park	Director			
Brgy. Javalera, Gen. Trias,				
Cavite				
Directors and officers as a group		Common	7	nil

(e) Voting Trust Holders of 5% or more

The Company is not aware of any voting trust or similar agreement where persons hold 5% or more of a class.

(f) Change in Control

On October 12, 2020, the Company received from Greenkraft Corporation, Golden Bales Corporation, Corbox Corporation, Clement Chua and Rex Chua (the "Group") tender offer report on a contemplated acquisition by the Group of 649,908,308 common shares, representing 64.99% of the total issued and outstanding shares of the Company, at Php0.10 per share from Steniel (Netherlands) Holdings B.V. pursuant to the Share Purchase Agreement dated October 7, 2020. Such sale and acquisition would result in the change of control of the Company. Such acquisition is subject to customary closing conditions such as but not limited to, the tender offer requirements of the SEC.

ITEM 5. DIRECTORS AND EXECUTIVE OFFICERS

(a) The Board of Directors

The Board is responsible for the overall management and direction of the Company. The Board meets to review and monitor the Company's financial position and operations. Each Board member serves for a term of one year or until his/her successor is duly elected and qualified. None of the members of the Board owns more than 2% of the total outstanding shares of the Company.

The following are the members of the Board:

Office	Name	Age	Nationality	Date of First Appointment
Chairman	Mark O. Vergara	54	Filipino	October 14, 2011
President/CEO	Nixon Y. Lim	49	Filipino	July 8, 2016
Vice President/CFO	Eliza C. Macuray	61	Filipino	December 26, 2013

Director	Esteban Ku	53	Filipino	October 14, 2011
Independent Director	Kenneth George D. Wood	61	Filipino	September 17, 2012
Independent Director	Adam Anthony S. Cabe III	42	Filipino	July 11, 2017
Independent Director	Rhea M. Alarcon	48	Filipino	July 31, 2018

Set forth below are the business experience of the Board during the last five years:

Nixon Y. Lim is currently the President of Green Siam Resources Corporation, Greenkraft Corporation, Golden Bales Corporation, and Corbox Corporation. Prior to this, he has had work experience in the packaging business particularly in the fields of sales, marketing, manufacturing and finance. He holds a degree in BS Physics from the De La Salle University, Manila, having graduated in 1992. Mr. Lim is also a director in Crown Equities, Inc., a publicly listed company.

Mark O. Vergara, is a senior partner of the firm Martinez Vergara Gonzalez & Serrano. He received his Juris Doctor degree from the Ateneo de Manila Law School in 1992, and his Bachelor of Science in Legal Management degree from the Ateneo de Manila University in 1988. He was admitted to the Philippine Bar in 1993. Mr. Vergara is currently an Independent Director of Synergy Grid & Development Phils., Inc. Mr. Vergara is both a Director and Corporate Secretary of Applezee Asia Distributors Corp., Chroma Philippines, Inc., Creative Quoin Inc., First Treasures Management Enterprises Corporation, Marchington Woodlands Ventures, Inc., Pacific Harbor Investment Holdings Phils., Inc., Pebble Beach Properties, Inc., Precious Treasures (Makati) Enterprises, Inc., Private Treasures (Makati) Enterprises,

Eliza C. Macuray received her Bachelor of Science in Commerce, major in Accounting, from Arellano University. Prior to her joining Container Corporation of the Philippines, her previous work experience was with United Pulp and Paper Co., Inc. for more than 2 decades, where she gained her extensive experience in the paper business, particularly in finance with focus on tax matters. She also served as Accountant to Orange Performance Techniques Inc. She is currently the Comptroller of Container Corporation of the Philippines.

Esteban Chu Ku holds a degree in Bachelor of Science Major in Chemical Engineering from the University of San Carlos in Cebu City, where he graduated from in 1988. From 1989-1992, he was a production supervisor for International Pharmaceutical, Inc. in Xiamen, China. He has since focused on the packaging business, having gained extensive experience in plant operations, sales and marketing and finance. Mr. Ku is currently the Managing Director of Corbox Corporation and Pakmaster Packaging Co.

Kenneth George D. Wood received his Bachelor of Science in Commerce, Major in Accounting, graduating with Magna cum Laude honors. He has been a certified public accountant since 1981. He has advised investors extensively on taxation aspects of doing business in the Philippines, especially at Clark Special Economic Zone. He was previously the Head of the Raw Materials Department and Cost Accountant for Container Corporation of the Philippines and Officer-in-Charge of the Management Information Systems Department of the Clark Development Corporation.

Adam Anthony S. Cabe III, is an associate of the firm Carpio & Duterte. He received his Bachelor of Laws degree from the Arellano University School of Law and his Bachelor of Science in Management, Major in Entrepreneurship from San Beda College in 1998. He was admitted to the Philippine Bar in 2016. He served the government for more than eight (8) years as an executive staff of the Government Service Insurance System and Presidential Commission for Good Governance.

Rhea M. Alarcon, is a Partner at Design to Make a Difference, Inc. (Plus63 Design Co.), and a Managing Partner at Gem Sign Company. Ms. Alarcon was formerly a Partner and Managing Director of Ideals Creatives, Inc. from 2006 to 2011. She also acted as Deputy Executive Director of Children's Hour Philippines, Inc. from 2002 to 2007, and the Executive Director of Culinary Education Foundation from 2001 to 2002. Ms. Alarcon was Supervisor and Department Head - Community Relations and Internal Affairs at Globe Telecom, Inc. from 1995 to 2000. Ms. Alarcon received her Bachelor of Science, Major in Hotel and Restaurant Administration, from the University of the Philippines. She also completed units in Masters of Community Development program from the same university.

Nomination of Directors for 2020-2021

The directors of the Company elected at the Annual Meeting are to hold office for one year and until their respective successors have been elected and qualified.

Currently, the following are the nominees to the Board of Directors:

- 1. Nixon Y. Lim
- Mark O. Vergara 2.
- Esteban C. Ku 3.
- 4. Eliza C. Macuray
- 5. Kenneth George D. Wood (Independent Director)
- Adam Anthony S. Cabe III (Independent Director) 6.
- Rhea M. Alarcon (Independent Director) 7.

The business experience of the nominees for the past five years are provided above.

The Board has no reason to believe that any of the aforesaid nominees will be unwilling or unable to serve if elected as a director.

The Nominations Committee nominated Mr. Wood and Atty. Cabe, and Ms. Alarcon, for the position of Independent Director. None of the nominees has served as an Independent Director of the Company for a cumulative term of nine years. Their respective dates of appointments are provided above.

The matter of the nomination and election of Independent Directors form part of a set of guidelines for the Nomination Committee. These guidelines define qualifications, disqualifications and procedures for the screening and short listing of candidates nominated to the Board.

The members of the Corporate Governance Committee (which also acts as the Nomination Committee) are as follows:

1. Kenneth George D. Wood Chairman 2. Adam Anthony S. Cabe III Member 3. Rhea M. Alarcon Member

For the Annual Meeting, the Nomination Committee has pre-screened and evaluated the candidates for Independent Director, using the aforementioned guidelines, pertinent provisions of the Company's Manual on Good Corporate Governance, its By-Laws and relevant rules under the SRC and the SRC Rules.

(b) The Executive Officers

The Company's executive officers are likewise elected annually by the Board and serve for one year and until their respective successors have been elected. None of the officers of the Company own more than 2% of the total outstanding shares of the Company.

The Company's executive officers are Nixon Y. Lim, President & CEO, and Eliza C. Macuray, Vice President & CFO. Their respective age, nationality and business experience are provided above.

(c) Family Relationships

None of the directors, executive officers of the Company or persons nominated to the board of directors are related up to the fourth (4^{th}) civil degree.

(d) Independent Directors

None of Kenneth George D. Wood, Adam Anthony S. Cabe III and Rhea M. Alarcon, is an officer or a substantial shareholder of the Company.

(e) Executive Officers and Significant Employees

The business experience of Nixon Y. Lim and Eliza C. Macuray are provided above.

(f) Warrants and Options Outstanding

There are no warrants or options granted by the Company to any of its directors or executive officers.

(g) Involvement of Directors and Officers in Legal Proceedings

Except as otherwise disclosed herein, the Company is not aware of: (a) any bankruptcy petition filed by or against any business of which any director or executive officers was a general partner or executive officer either at the time of bankruptcy or within two (2) years prior to that time; (b) any conviction by final judgment of any director or senior executive in a criminal proceeding, domestic or foreign, or being subject to a pending criminal proceeding, domestic or foreign, of any director, executive officer or person nominated to be a director; (c) any director or senior executive being subject to any order, judgment or decree, not subsequently reversed, suspended or vacated, of any court of competent jurisdiction, domestic or foreign, permanently or temporarily enjoining, barring, suspending or otherwise limiting such director's or executive officer's involvement in any type of business, securities, commodities or banking activities.

(h) Certain Relationships and Related Transactions

Transactions with related parties in the day-to-day course of business include inter-company⁴ sale and/or transfer of basic raw materials, work-in-progress inventory, finished goods, and equipment. Related party transactions are always at arms-length.

(i) Disagreement with a Director

No director has resigned or declined to stand for re-election to the Board since the date of the last annual stockholders' meeting because of a disagreement with the Company on any matter relating to the Company's operations, policies or practices.

ITEM 6. COMPENSATION OF DIRECTORS AND EXECUTIVE OFFICERS

Please refer to the table below for a summary of the compensation received by the following executive directors: (a) Nixon Y. Lim, Director, President and CEO, and (b) Eliza C. Macuray – Director, VP and CFO:

	Aggregate Amount of Salaries and Bonuses						
Year	Year Salary Bonus		Other	TOTAL			
			Compensation				
2017	1,066,239	0	0	1,066,239			
2018	1,142,328	0	0	1,142,328			
2019	1,265,218	0	0	1,265,218			
	Aggregate Amou	nt of Estimated Comp	ensation for 2020				
Year	Salary	Bonus	Other	TOTAL			
			Compensation				
2020	1,300,000	0	0	1,300,000			

No other directors and executive officers are receiving compensation.

The Company's By-Laws provide that directors as such shall receive compensation for their services as may be approved by stockholders representing at least a majority of the outstanding capital stock. During the current year, the stockholders did not pass any resolution authorizing payment of compensation to the Company's directors. However, directors may receive per diem allowances for their attendance at meetings of the board of directors.

The executives are engaged under standard terms and conditions and can be terminated for appropriate cause. These standard terms and conditions are based on what is required by the law.

ITEM 7. INDEPENDENT PUBLIC ACCOUNTANTS

The auditing firm of KPMG R.G. Manabat & Co. is being recommended for appointment as external auditor for the current year. It is reasonably believed that it will not decline to be appointed.

A representative of KPMG R.G. Manabat & Co. is expected to be present at the stockholders' meeting and shall be allowed to make any statement related to the financial report if he desires to do so, as well as to respond to appropriate questions from the security holders.

⁴ Pertaining to transactions within the Steniel Group.

Pursuant to SRC Rule 68, Paragraph 3(b)(iv) (Rotation of External Auditors) of the SRC Rules, the Company engaged John Molina of KPMG R.G. Manabat & Co., for the examination of the Company's financial statements for the year 2019. The Company is compliant with the rotation requirement of its external auditor's certifying partner as required under SRC Rule 68 (3)(b)(iv).

Audit and Audit-Related Fees

The aggregate fees billed for each of the last two fiscal years for professional services rendered by the external auditor was Php605,000.00 for the year 2019, and Php431,000 for the year 2018. These fees cover services rendered by the external auditor for audit of the financial statements of the Company and other services in connection with statutory and regulatory filings for fiscal years 2019 and 2018.

Tax Fees and Other Fees

For the last two fiscal years, no other fees were paid to KPMG R.G. Manabat & Co.

It is the Company's policy to present audit findings to its Audit Committee, which reviews and makes recommendations to the Board on actions to be taken thereon. The Board of Directors passes upon and approves the Audit Committee's recommendations.

The members of the Audit Committee are as follows:

Kenneth George D. Wood - Chairman
Nixon Y. Lim - Member
Eliza C. Macuray - Member
Adam Anthony S. Cabe III - Member
Rhea Alarcon - Member

Under the Company's Revised Manual on Good Corporate Governance, the Audit Committee is mandated to, prior to the commencement of the audit, discuss with the external auditor the nature, scope and expenses of the audit scope, and ensure proper coordination if more than one audit firm is involved in the activity to secure proper coverage and minimize duplication of efforts. Further, the Audit Committee is tasked to evaluate and determine the non-audit work, if any, of the external auditor, and review periodically the non-audit fees paid to the external auditor in relation to their significance to the total annual income of the external auditor and to the Company's overall consultancy expenses. The Audit Committee shall disallow any non-audit work that will conflict with his duties as an external auditor or may pose a threat to his independence.

ITEM 8. COMPENSATION PLANS

No action is to be taken with respect to any plan pursuant to which cash or non-cash compensation may be paid or distributed.

C. ISSUANCE AND EXCHANGE OF SECURITIES

ITEM 9. AUTHORIZATION OR ISSUANCE OF SECURITIES OTHER THAN FOR EXCHANGE

The Corporation will seek shareholder reconfirmation of the increase in its authorized capital stock from One Billion Pesos (Php1,000,000,000.00) divided into One Billion (1,000,000,000) Common Shares with par value of One Peso (Php1.00) per share to Two Billion Pesos (Php2,000,000,000.00) divided into Two Billion (2,000,000,000) Common Shares with par value

of One Peso (Php1.00) per share which was approved during the last annual shareholders' meeting held on July 17, 2019 and the issuance of shares pursuant to the increase.

ITEM 10. MODIFICATION OR EXCHANGE OF SECURITIES

Not applicable.

ITEM 11. FINANCIAL AND OTHER INFORMATION

The audited consolidated financial statements of the Company for the period ended December 31, 2019, and the interim unaudited financial statements for the period ended September 30, 2020 are attached as **Annexes B** and **C**, respectively. Management's Discussion and Analysis of Operations is incorporated in the Management Report.

Representatives of the Company's current external auditor, KPMG R.G. Manabat & Co., are expected to be present at the Annual Meeting, and they will have the opportunity to make a statement if they desire to do so and are expected to be available to respond to appropriate questions from the stockholders. The Company has had no material disagreement with KPMG R.G. Manabat & Co. on any matter of accounting principle or practices or disclosures in the Company's financial statements.

ITEM 12. MERGERS, CONSOLIDATIONS, ACQUISITIONS AND SIMILAR MATTERS

Not applicable.

ITEM 13. ACQUISITION OR DISPOSITION OF PROPERTY

Not applicable.

ITEM 14. RESTATEMENT OF ACCOUNTS

The Company is not taking any action, which involves the restatement of any of its assets, capital or surplus account.

D. OTHER MATTERS

ITEM 15. ACTION WITH RESPECT TO REPORTS AND OTHER PROPOSED ACTION

There is no action to be taken with respect to any report of the Company or of its directors, officers or committees, except the approval of the minutes of the previous annual meeting of its security holders and the Annual Report.

Other proposed actions include approval of the audited consolidated financial statements of the Company for the period ended December 31, 2019, and ratification of acts, investments, proceedings and resolutions of the Board, and the acts of the officers, management and Board committees since the date of the last annual meeting which were entered into or made in the ordinary course of business, the significant acts and transactions of which are covered by appropriate disclosures with the PSE and SEC and would include the following:

Date of Board Meeting	Action Taken
August 5, 2019	Authority to sign affidavit of undertaking in relation to the application for increase of authorized capital stock

October 24, 2019	Appointment of Acting Chief Compliance Officer and approval of Material Related Party Transactions Policy
February 28, 2020	Authority to transact with the Bureau of Internal Revenue
April 29, 2020	Postponement of Annual Stockholders' Meeting due to COVID-19
July 15, 2020	Approval of audited financial statements for the year ended December 31, 2019
September 28, 2020	Setting of Annual Stockholders' Meeting

The approval of the minutes of the last annual stockholders' meeting held on July 17, 2019, as set forth in **Annex D**, the audited consolidated financial statements for the period ended December 31, 2019, and ratification of all acts, proceedings and resolutions of the Board, and the acts of the officers, management and Boar d committees since the date of the last annual meeting require the affirmative vote of those present or represented at the annual stockholders' meeting.

The increase in the authorized capital stock of the Company and the corresponding amendment of the Articles of Incorporation of the Company requires the affirmative vote of 2/3 of the issued and outstanding shares of the Company.

ITEM 16. MATTERS NOT REQUIRED TO BE SUBMITTED

There is no action to be taken with respect to any matter which is not required to be submitted to a vote of security holders.

ITEM 17. AMENDMENT OF CHARTER, BY-LAWS OR OTHER DOCUMENTS

Management will present to the shareholders for reconfirmation the increase of the Company's Authorized Capital Stock from One Billion Pesos (Php1,000,000,000.00) divided into One Billion (1,000,000,000) Common Shares with par value of One Peso (Php1.00) per share to Two Billion Pesos (Php2,000,000,000.00) divided into Two Billion (2,000,000,000) Common Shares with par value of One Peso (Php1.00) and the concomitant amendment to the Articles of Incorporation reflecting said increase, which was already approved by the stockholders in the annual stockholders' meeting held on July 17, 2019. Reconfirmation will be sought from the stockholders in compliance with the six (6)-month reglementary period from the date of approval for filing with the Securities and Exchange Commission as required under Section 37 of the Revised Corporation Code.

ITEM 18. OTHER PROPOSED ACTION

The following actions are also proposed to be taken up during the Annual Meeting:

- 1. Approval of the minutes of the previous annual stockholders' meeting held on July 17, 2019
- 2. President's Report
- 3. Approval and ratification of all acts of the Board of Directors, Board Committees and Management during their term of office
- 4. Election of Directors
- 5. Appointment of External Auditor

ITEM 19. VOTING PROCEDURES

(a) Matters for Stockholders' Approval

A stockholder may vote in person or by proxy executed in writing by the stockholder or his duly authorized attorney-in-fact. A proxy must be acknowledged before the Secretary or a Notary Public and must be filed with and received by the Secretary not later than ten (10) days before the date of the meeting. A proxy may be revoked by a stockholder either by means of a written instrument presented and recorded with the Secretary at least six (6) days prior to the meeting or by personal presence at the meeting.

Unless required by law or demanded by a stockholder present or represented by proxy at the meeting and entitled to vote thereat, voting will not be done by ballot and shall be conducted by a show of hands.

The capital increase of the Company requires the approval of 2/3 of the issued and outstanding capital stock of the Company.

(b) Election of directors

For the purpose of electing directors, a stockholder may vote such number of his shares for as many persons as there are directors and he may cumulate said shares and give one (1) candidate as many votes as the number of directors to be elected multiplied by the number of his shares shall equal, or he may distribute them according to the same principle among as many candidates as he sees fit. The procedure for the nomination and election of the Company's Independent Directors shall comply with SRC Rule 38.

The current external auditor of the Company, KPMG R.G. Manabat & Co., is authorized to count votes on any matter properly brought to the vote of the stockholders, including the election of directors.

The following items form part of the agenda for the Annual Meeting:

Call to order

The Chairman, Mark O. Vergara, will formally open the 2020 Annual Meeting.

Agenda Item 1: Proof of notice and determination of quorum

The Corporate Secretary, Atty. Phil Ivan A. Chan, will be asked to certify that copies of the Notice of the Meeting and the Definitive Information Statement have been duly posted in the Company's website and to stockholders of record as of October 16, 2020 through publication in two (2) newspapers of general circulation for two (2) consecutive days, and will attest whether a quorum is present for the valid transaction of business at the Annual Meeting and all matters included in the Agenda.

Agenda Item 2: Approval of the Minutes of Annual Stockholders' Meeting held on July 17, 2019

Copies of the minutes of the annual stockholders' meeting held on July 17, 2019 are available for examination during office hours at the Office of the Corporate Secretary. The stockholders will be asked to approve the Minutes.

Agenda Item 3: President's Report and Approval of the Audited Financial Statements as of December 31, 2019 ("2019 AFS")

The Report presents the highlights of the performance of the Company in 2019. It includes a summary of the audited consolidated financial statements as of December 31, 2019, which is incorporated in the Definitive Information Statement. Copies of the 2019 AFS are also submitted to the Bureau of Internal Revenue and the Securities and Exchange Commission. Stockholders will be asked to approve the 2019 AFS.

Agenda Item 4: Approval and ratification of all acts of the Board of Directors, Board Committees and Management during their term of office

All actions and proceedings of the Board of Directors, Board Committees and Management of the Company from the last annual stockholders' meeting held on July 17, 2019 will be presented to the stockholders for their approval and ratification.

Agenda Item 5: Election of Directors

The Corporate Secretary will present to the stockholders the nominees for election as members of the Board of Directors, including the independent directors. The profiles of the nominees to the Board of Directors are to be provided in the Information Statement for reference of the stockholders. Profiles of the incumbent directors and new independent director are provided in Item5(a) above.

Agenda Item 6: Appointment of External Auditor

The Audit Committee of the Company will make the appropriate recommendation on such appointment. The appointment of the recommended external auditor will be presented to the stockholders for approval.

Agenda Item 7: Reconfirmation of the Increase of Authorized Capital Stock

The increase of the Company's authorized capital stock from Php1 Billion to Php2 Billion which was approved by the stockholders in the annual stockholders' meeting held on July 17, 2019 will be presented to the stockholders for reconfirmation, in compliance with the six (6)-month reglementary period from the date of approval for filing with the Securities and Exchange Commission as required under Section 37 of the Revised Corporation Code.

Agenda Item 8: Other matters

All other matters that arise during the meeting may be presented to the stockholders for consideration. Stockholders may raise such matters as may be relevant or appropriate to taking into account the Notice and Agenda for the meeting.

Agenda Item 9: Open Forum

Agenda Item 10: Adjournment

After consideration of all business, the Chairman shall declare the meeting adjourned. This shall formally end the 2020 Annual Meeting of the Company.

For this year's Annual Stockholders' Meeting, the Board of Directors approved a resolution allowing the stockholders to participate in the meeting via remote communication and to vote *in absentia*.

Stockholders as of Record Date and their proxy holders who have successfully registered their intention to participate in the annual meeting via remote communication and to vote *in absentia*, duly verified and validated by the Company, shall be allowed to cast their votes on specific agenda items, including the election of directors. Votes will be tabulated and counted at the close of voting for each agenda item during the meeting.

The detailed guidelines for participation and voting for this meeting are set forth in the "Guidelines for Participating via Remote Communication and Voting in Absentia" appended as Schedule "A" to this Information Statement.

SIGNATURE

After reasonable inquiry and to the best of my knowledge and belief, I certify that the information set forth in this report is true, complete and correct. This report is signed in the City of Pasig, Metro Manila on 9 October 2020.

STENIEL MANUFACTURING CORPORATION

(Issuer)

Phil Ivan A. Chan Corporate Secretary

Annex "A"

STENIEL MANUFACTURING CORPORATION 2020 ANNUAL STOCKHOLDERS' MEETING November 19, 2020 at 1:30 p.m.

Guidelines for Participating via Remote Communication and Voting In Absentia

The 2020 Annual Stockholders' Meeting (ASM) of Steniel Manufacturing Corporation (the Company) will be held on November 19, 2020, Thursday, at 1:30 p.m. Stockholders of record as of October 16, 2020 are entitled to notice of, to attend and, to participate in and vote at the ASM or any adjournment thereof.

In light of the COVID-19 pandemic and in consideration of the health risks and safety concerns of everyone involved, the Company will not be conducting a physical ASM. Stockholders may attend, vote at, and participate in, the ASM via proxy and remote communication or *in absentia*.

Pursuant to Sections 57 and 23 of the Revised Corporation Code and SEC Memorandum Circular No. 6-2020, which allow voting *in absentia*, the Company has set up the following procedure for stockholder registration, participation via remote communication and voting *in absentia* on the ASM agenda items.

Stockholders who vote *in absentia* or who participate via remote communication shall be deemed present for purposes of quorum.

(1) Pre-ASM Registration and Validation Procedures

Stockholders who choose to participate in the ASM via remote communication and cast their votes *in absentia* must notify the Corporate Secretary *no later than* **November 9, 2020** by sending scanned copies of the foregoing via <u>EMAIL</u> to **steniel.asm@gmail.com**.

Scanned copies of the documents submitted as attachments via email must be in clear copies in JPG or PDF format, with each file size not exceeding 2MB.

The Office of the Corporate Secretary, shall reply via email, within three (3) business days from receipt of the documents, confirming successful registration and providing the link and meeting details to the Company's 2020 ASM **OR** requiring re-submission in case of deficient documents. Should you not receive an e-mail reply within three (3) business days from receipt of your submission, please call +632 8687 1195 to 96. You may also call +632 8403 9853 and look for Mr. Zaldy A. Adana.

Steniel

STENIEL MANUFACTURING CORPORATION

Documentary Requirements

Certificated Individual Stockholders

- 1. Stockholder's valid government-issued ID² with photo, signature and personal details, preferably with residential address
- 2. Stock certificate number/s
- 3. A valid and active e-mail address and contact number of the stockholder
- 4. In case of proxy appointment, a duly accomplished and signed proxy indicating the votes on the agenda items.

Certificated Multiple Stockholders or Joint Owners

- 1. Valid government-issued ID³ of ALL stockholders with photo, signature and personal details, preferably with residential address
- 2. Stock certificate number/s
- 3. A valid and active e-mail address and contact number of the authorized representative
- 4. Proof of authority of stockholder voting the shares signed by the other registered stockholders, for shares registered in the name of multiple stockholders (need not be notarized)
- 5. In case of proxy appointment, a duly accomplished and signed proxy indicating the votes on the agenda items.

Certificated Corporate/Partnership Stockholders

- 1. Secretary's Certification of Board resolution attesting to the authority of the representative to participate by remote communication for and on behalf of the Corporate/Partnership
- 2. Stock certificate number/s
- 3. Authorized representative's valid government-issued ID ⁴ with photo, signature and personal details, preferably with residential address
- 4. A valid and active e-mail address and contact number of the authorized representative
- 5. In case of proxy appointment, a duly accomplished and signed proxy indicating the votes on the agenda items.

Stockholders with Shares under PCD Participant/Broker Account

- 1. Certification from broker as to the number of shares owned by the stockholder
- 2. Stockholder's valid government-issued ID⁵ with photo, signature and personal details, preferably with residential address

² E.g. passport, driver's license, unified multipurpose ID

³ E.g. passport, driver's license, unified multipurpose ID

⁴ E.g. passport, driver's license, unified multipurpose ID

⁵ E.g. passport, driver's license, unified multipurpose ID

Steniel

STENIEL MANUFACTURING CORPORATION

- 3. A valid and active e-mail address and contact number of the stockholder
- 4. In case of proxy appointment, a duly accomplished and signed proxy indicating the votes on the agenda items.

(2) Procedure for Voting in Absentia

Stockholders who have successfully registered will be duly notified via email by the Office of the Corporate Secretary. Registered stockholders may then cast their votes for the agenda items by accomplishing the print-out of the Company's ballot form. The ballot form can be accessed and downloaded from the Company's website at http://www.steniel.com.ph/asm-2020.

Steps for Voting in Absentia

- 1. Access and download the ballot form.
- 2. Vote on each agenda item on the ballot print-out.

Kindly refer to the rationale for agenda items appended to the Notice of Meeting for a brief description of each agenda item.

- 2.a. Stockholders may vote "Yes", "No", or "Abstain" on each agenda item for approval.
- 2.b. For the election of directors, a stockholder has the following options:
 - i. vote for all nominees;
 - ii. withhold vote for any of the nominees; or
 - iii. vote for certain nominees only

Reminder: A stockholder (a) may vote such number of his/her shares for as many persons as there are directors to be elected, or (b) may cumulate said shares and give one (1) candidate as many votes as the number of directors to be elected (15 Directors) multiplied by the number of his shares shall equal, or (c) may distribute them on the same principle among as many candidates as he/she shall see fit, provided, that the total number of votes cast shall not exceed the number of shares owned by the stockholder.

3. Upon finalizing his/her vote, the stockholder can submit the ballot by sending a clear, scanned copy thereof in JPG or PDF format to steniel.asm@gmail.com <u>no later than November 18, 2020.</u>

The e-mail attachment file size must not exceeding 2MB.

(3) ASM Proper via Livestream

Livestream Access

The ASM will be broadcasted live. Registered stockholders can participate via remote communication by accessing the livestream through the link and meeting details provided by the Office of the Corporate Secretary. Instructions on how to access the livestream will also be provided to registered stockholders in the confirmation of registration via e-mail reply from the Office of the Corporate Secretary.

The meeting proceedings shall be recorded and adequately maintained by the Company in video format, and will be made available to participating stockholders upon request. Stockholders may access the video recording of the ASM by sending an e-mail request to steniel.asm@gmail.com


Open Forum

The Company will hold an Open Forum during a portion of the virtual ASM, during which the meeting's moderator will read and where representatives of the Company shall endeavor to answer as many of the matters or issues raised by stockholders as time will permit.

Stockholders may send their questions/comments in advance by sending an email with the subject head "ASM 2020 Open Forum" to steniel.asm@gmail.com not later than 1:30 p.m. of November 19, 2020. Stockholders may also course their comments and/or questions during the ASM through the "chatbox" feature to be provided in the livestreaming platform.

Matters or issues raised and received but not entertained during the Open Forum due to time constraints will be addressed separately by the Company through the stockholders' email address.

For any clarifications on the foregoing procedures, or for any other ASM-related queries, please contact the Office of the Corporate Secretary at steniel.asm@gmail.com.



MANAGEMENT REPORT

A. CONSOLIDATED AUDITED FINANCIAL AND INTERIM UNAUDITED FINANCIAL STATEMENTS

The audited consolidated financial statements of Steniel Manufacturing Corporation (the "Company") and its subsidiaries (together with the Company, the "Steniel Group") for the year ended December 31, 2019 and the interim unaudited financial statements for the period January 1, 2020 to September 30, 2020 are attached as **Annexes B** and **C**, respectively, to form integral parts of this Management Report.

B. INFORMATION CONCERNING DISAGREEMENTS WITH ACCOUNTANTS ON ACCOUNTING AND FINANCIAL DISCLOSURE

The financial statements for the year ended December 31, 2019, including the notes thereto, were audited by KPMG R.G. Manabat & Co. The Company has not had any disagreements with its independent accountant, KPMG R.G. Manabat & Co., on any matter of accounting and financial disclosures.

C. MANAGEMENT'S DISCUSSION AND ANALYSIS OR PLAN OF OPERATIONS

(1) For the nine-month period ended September 30, 2020

The following key performance indicators have been identified in measuring the performance of the Company: a) sales revenues, b) operating expenses, c) income/loss from operations, and d) financial ratios. Key performance indicators are expressed in absolute peso amounts. These indicators are monitored on a periodic basis and are compared against targets set at the beginning of each year.

<u>Revenues</u>. Consolidated revenue generated for the nine months ended September 30, 2020 was recorded at Php40 million arising from leasing the remaining machineries of the company to a related party. Terms and conditions of the rental agreement was modified to effect the temporary suspension of the leasing charges upon request of the lessee effective September 1, 2020 due to major business reverses brought by COVID-19 pandemic until business will stabilize in the region.

<u>Operating expenses</u>. Operating cost expenses on a consolidated basis was kept sustainably controlled at its minimum.

<u>Income/(loss) from operations</u>. Net income from operations for the nine months ended September 30, 2020 was recorded at Php25.369 million, slightly higher compared to Php 23.290 million of the same period last year. No rental income was recognized for the month of September, 2020 however, compensated by lower depreciation. In addition to this, Cash dividends from investments in stocks also contributed to the net income reported.

<u>Financial ratios</u>. Consolidated current assets as at September 30, 2020 amounted to Php301.933 million while current assets as at the same reporting date totaled Php277.837 million. The increase was due to the extended collection period for the leasing contract. Consolidated current liabilities as at September 30, 2020 totaled Php302.056 million while current liabilities as at the same reporting date last year totaled Php304.598 million. Repayments of Principal obligations are being suspended until December 31, 2020. Working capital ratio for the current quarter is 1. Working capital ratio is computed as the ratio of current assets over current liabilities. Debt-to-equity ratio is not computed for the current

quarter because of the negative equity balance.

(2) For the twelve months ended December 31, 2019

Results of Operations

Consolidated revenues for the current year totaled Php60 million mainly generated from the leasing of machineries and equipment in Davao. The gross profit margin for the current period is 82.69%, which is higher than last year's margin of 61.18%.

Operating expenses during the current year posted Php5.344 million as compared to last year of Php7.245 million.

Other income generated from dividends received and the gain on sale of AFS Financial Assets posted a revenue of Php2.373 million as compared to Php2.742 million in 2018.

Income tax expense applicable to the current year amounts to Php14.403 million against Php5.733 million in 2018.

Overall, the Company ended the year 2019 with a consolidated net income of Php32.241 million as compared to consolidated net income of Php11.996 million last year. The increase in revenue reported compared to the same period last year was due to the increase in the monthly rental of machineries and equipment.

Operating Plans

Management believes that the Steniel Group's ability to continue operating as a going concern depends on the fulfillment of the restructuring plan and its ability to generate sufficient cash flows to meet its obligations and the terms and conditions of the restructuring plan, which will contribute to the positive improvement of the operations, and ultimately to attain profitability. As part of Management's plan, the Steniel Group will continue to lease out its idle machinery and equipment to generate income. Also, the Steniel Group expects that it will be able to realize through sale by 2020 the remaining asset held-for-sale above the asset's carrying amount as at December 31, 2019 after the issuance of Certificates Authorizing Registration by the BIR. These activities are expected to generate for the Steniel Group sufficient cash flows to meet its maturing obligations. There are no known trends, events or uncertainties that will have a material impact on the Steniel Group's future operations except those that have already been disclosed in the foregoing.

Financial Condition

Total current assets as at December 31, 2019, totaled Php287.841 million as compared with Php253.492 million in 2018. The increase was mainly due to longer collection period granted to the lessee taking in to consideration the increase of monthly rental. Meanwhile, total non-current assets totaled Php52.415 million as at current year-end against last year's Php79.637 million. The difference is attributable to the decrease in the Carrying Value of the Property and Equipment of which annual depreciation was recognized coupled by Php14.9 million negative effect of the downward change in fair market value of the financial assets available for sale.

The Steniel Group's consolidated current liabilities as at current year-end totaled Php300.655 million as compared with those in 2018 of Php307.821 million. The decrease is due to the settlement of Quarterly payment of long-term debt as per amended loan agreement.

Total assets as at year-end 2019 totaled Php340.256 million compared to Php333.129 million in 2018. In view of the foregoing discussions, the Steniel Group's current ratio during the year recorded at 0.96 and last year's at 0.82. Debt-to-equity ratio in 2019 is -4.11.

D. DESCRIPTION OF THE GENERAL NATURE AND SCOPE OF THE BUSINESS OF THE COMPANY'S BUSINESS AND ITS SUBSIDIARIES

(1) Description of Business.

The Company was incorporated in 1963 under Securities and Exchange Commission ("SEC") No. 23736. The Company currently has only one subsidiary, Steniel Cavite Packaging Corporation, which was registered with the SEC on October 21, 1993 under SEC Registration No. AS093-8725.

Prior to 2006, Steniel (Netherlands) Holdings B.V. ("Steniel Netherlands"), a company incorporated in Amsterdam, The Netherlands, owned 82.2716% of the shares of the Company. Steniel Netherlands was then 100%-owned by Steniel (Belgium) Holdings NV ("Steniel Belgium"). In 2006, Steniel Belgium sold its shares in Steniel Netherlands to certain directors and officers of the Company. With the sale of shares, the ultimate parent of the Company became Steniel Netherlands.

Pursuant to the restructuring of the Company's loans in 2010, the Company's remaining unissued shares of 123,817,915 shares were issued to Roxburgh Investment Limited ("Roxburgh") to reduce the Company's outstanding debts.

On January 18, 2012, the shareholders of Steniel Netherlands entered into a Share Purchase Agreement with Right Total Investments Limited ("Right Total"), a limited liability company incorporated in British Virgin Islands as an investment company. Under the agreement, Right Total shall purchase up to 100% of the issued and outstanding shares of Steniel Netherlands. Following the closing of the sale on March 29, 2012, Right Total became the owner (through Steniel Netherlands) of 72.0849% shares of the Company.

On January 25, 2012, the Company received a tender offer report from Right Total on its offer to purchase 27.92% shares of the minority investing public. A total of 2,115,692 common shares were tendered and accepted by Right Total.

On March 2, 2012, the SEC issued a Certificate of Merger to Steniel Cavite Packaging Corporation ("SCPC"), Metroplas Packaging Products Corporation, Metro Paper and Packaging Products, Inc. and Steniel Cartons Systems Corporation, with SCPC as the surviving corporation.

On December 27, 2013, the Company sold its entire ownership, consisting of 9.25 million common shares, of Steniel Mindanao Packaging Corporation ("SMPC").

In 2016, the Board of Directors and stockholders of each of SCPC and Treasure Packaging Corporation ("TPC") approved the merger of SCPC and TPC, with SCPC as surviving company. The merger was approved by the SEC on May 30, 2018.

On January 10, 2017, the SEC approved the reduction in the authorized capital stock of SCPC from Php300,000,000.00 to Php30,000,000.00.

On June 26, 2019, the Board of Directors of the Company approved the reacquisition of SMPC through a share swap transaction wherein all stockholders of SMPC will exchange their shares in SMPC for shares in the Company. The Board of Directors likewise approved the conversion of the loans of Greenkraft Corporation and Roxburgh to the Company into equity

in the Company. In order to cover the shares that will be issued for these transactions intended to address the negative Capital of the Company, the Board of Directors approved the increase of the authorized capital stock from Php1.0 billion to Php2.0 billion. These were approved by the stockholders of the Company during the annual stockholders' meeting held on July 17, 2019.

On October 12, 2020, the Company received from Greenkraft Corporation, Golden Bales Corporation, Corbox Corporation, Clement Chua and Rex Chua (the "Group") tender offer report on a contemplated acquisition by the Group of 649,908,308 common shares, representing 64.99% of the total issued and outstanding shares of the Company, at Php0.10 per share from Steniel (Netherlands) Holdings B.V. pursuant to a Share Purchase Agreement dated October 7, 2020.

(2) Nature of Business

The Company's then two operating subsidiaries, SCPC and TPC, produce their own corrugated boards for conversion to finished boxes. These facilities are located in Cavite and Cebu and each is fully equipped with corrugator and converting machines. The finished products are mainly used for packaging consumer goods, fresh fruits, canned sardines, furniture and electronic goods. Marketing activities are coordinated centrally for most of the Company's high-volume customers. Each of the operating subsidiaries is individually responsible for sales and marketing activities directed at their regional customers.

The business operations of SCPC gradually slowed down in 2006. SCPC's Board of Directors approved the temporary cessation of the plant's operation on March 27, 2007 in view of the continued business losses incurred since its incorporation, in addition to difficult economic and business conditions. The machines and equipment of SCPC were disposed via *dacion en pago* in 2010 to reduce long-term borrowing as part of the loan restructuring agreement. The *dacion en pago* of its building was completed in 2014.

In September 2008, Treasure Packaging Corporation ("TPC") temporarily ceased its operations and separated all its employees. The Board formally approved the cessation of TPC's operation on March 10, 2009. The property and equipment of TPC were disposed of to partially settle its trade and other liabilities.

On December 27, 2013, the Company sold its 100% ownership in SMPC.

The Steniel Group has temporarily ceased its principal operations and has incurred recurring losses in prior years resulting to a deficit of Php1,552.55 million and Php1,587.50 million as at December 31, 2017 and 2016, respectively, and a capital deficiency of Php131.80 million and Php172.08 million as at December 31, 2017 and 2016, respectively. These conditions, among others, indicate the existence of a material uncertainty which may cast significant doubt about the Steniel Group's ability to continue as a going concern. The consolidated financial statements have been prepared on a going concern basis, which assumes that the Steniel Group will continue in existence.

In 2016, the merger between SCPC and TPC (the former as the surviving entity) was approved by the Board and shareholders of the respective entities. The merger was approved by the SEC on May 30, 2018.

As at December 31, 2019, the only operating subsidiary of the Company is SCPC. SCPC is the sole operating company of the Steniel Group and is primarily engaged in the manufacturing, processing and selling of all kinds of paper products, paper board and corrugated carton containers, and lease of properties. The other components of the Steniel Group, the Company and TPC, have ceased operations in 2006 and 2008, respectively. Operations of SCPC was limited only to leasing of properties in 2019.

(3) Transactions with and/or Dependence on Related Parties

Transactions with related parties in the day-to-day course of business include inter-company sale and/or transfer of inventory and equipment. Related party transactions are always made at arms-length.

(4) Total Number of Employees

The Steniel Group has a total of one (1) employee as at December 31, 2019.

(5) Patents, Trademarks Copyrights and Licenses

Not applicable.

(6) New Products and Existing or Probable Government Approval for Products or Services

Not applicable.

(7) Cost and Compliance with Environmental laws

The Steniel Group adopts a proactive approach in respect of environmental laws. All its facilities were constructed in compliance with the basic requirements of existing environmental regulations. It is not feasible at the moment to determine the incremental cost of additional compliance with new regulations, if there are any.

(8) Bankruptcy, Receivership or Similar Proceedings

As discussed in Note 1 – General information/Status of Operations in the Notes to Consolidated Financial Statements, due to the working capital drain experienced by the Steniel Group as a result of prior debt service payments and the difficult business and economic conditions during the period, the Steniel Group found it difficult to make further payments of its bank debts while at the same time ensuring continued operations. On May 24, 2006, the lenders declared the Company in default for failure to meet its quarterly principal amortizations and interest payments since March 2004.

In November 2007, the Company including certain subsidiaries and an associate separately filed individual Petitions for Rehabilitation with the respective Regional Trial Courts to ensure recovery and address liquidity.

On July 7, 2008, the Regional Trial Court ("RTC") in Cavite issued an Order dismissing the Petition and lifting the Stay Order based on the comments filed by the creditors as to the deficiencies in the Rehabilitation Plan filed by the Company. Consequently, on August 19, 2008, the Company appealed the RTC Order to Court of Appeals but such appeal was denied. The Company filed a petition for review with the Supreme Court, which denied the petition on June 17, 2009, and subsequently, the motion for reconsideration on October 14, 2009.

In 2009, discussions commenced with the major creditors/lenders to restructure the outstanding loans. On October 15, 2010, the Company and the creditors/lenders signed an Amended and Restated Omnibus Agreement (the "Amended Agreement"). The essential elements of the Amended Agreement are summarized below:

 Restructuring of outstanding principal and accrued interest expense as of September 30, for twenty-five (25) years.

- Conditional waiver of penalty and other charges upon the faithful performance by the Company of the terms of restructuring.
- Reduction of the outstanding principal and accrued interest expense as of September 30, 2010 via *dacion en pago* or sale of the following properties: (a) all outstanding common and preferred shares of stock held by the Company in Steniel Land Corporation ("SLC"); (b) identified idle assets of SMC and its subsidiaries; and (c) conversion into equity through the issuance of the Company's unissued capital stock.
- The outstanding principal amount after the *dacion en pago* or sale of properties shall be paid in ninety-two (92) consecutive quarterly installments starting in January 2013.
- The outstanding portion of the accrued interest after equity conversion shall be paid in forty (40) consecutive quarterly installments starting after year fifteen (15) from the date of restructuring.
- Restructured outstanding principal will be subject to interest of 6% *per annum* for fifteen (15) years and 8% *per annum* on the sixteenth (16th) year.
- The restructured accrued interest expense will be subject to interest of 8% *per annum*.
- The restructured loan shall be secured by the assets/collateral pool under the Collateral Trust Agreement.
- All taxes and fees, including documentary stamp taxes and registration fees, shall be for the account of the Steniel Group.
- All other costs and expenses of restructuring, including documentation costs, legal fees and out-of-pocket expenses shall be for the account of the Steniel Group; and
- Other conditions include:
 - a. Lenders representative to be elected as director in SMC and in each of its subsidiaries.
 - b. A five (5)-year Business Plan for SMC's operating subsidiary including the execution of raw material supply contracts.
 - c. A merger, reorganization or dissolution of certain subsidiaries in line with the Business Plan.
 - d. No dividend declaration or payment until the restructured obligations is fully paid.
 - e. No new borrowing, unless with consent of the lenders.
 - f. No repayment or prepayment of any debt or obligation (other than operational expenses), unless with consent of the lenders.
 - g. Creditors' consent for change in material ownership in the Steniel Group and mortgagors.
 - h. Standard covenants, representations and warranties.

The *dacion en pago* of the Steniel Group's idle machines and the equity conversion through the issuance of the Company's capital stocks have been completed as at December 31, 2010 and which resulted to a gain on disposal of property and equipment amounted to Php30.3 million. The *dacion en pago* transaction reduced outstanding principal amount by Php122 million while the equity conversion reduced outstanding accrued interest by Php248 million. The *dacion en pago* of the SCPC building, with a value of \$\frac{P}{2}\$9.1 million, was completed in 2014. With regard to the *dacion of the shares* in SLC, in 2012, the Certificates Authorizing Registration were issued in relation to the transfer to Greenkraft of 1,749,500 common shares and 11,820 preferred shares in SLC. The Certificate Authorizing Registration covering the transfer of 727,050 preferred shares in SLC held by SCPC is currently being processed.

The change in management in early 2012 generally caused the delay in the implementation of the *dacion en pago*. The installment payment of outstanding principal based on the Amended Agreement above is also expected to be adjusted.

On December 2, 2011, the major creditors/lenders agreed to waive the payment of interest for the first 2 years of the loan commencing of the restructuring date, to correspond to the principal repayment as stated in the Amended Agreement. Hence, interest payments on each interest payment date shall be made in accordance with the Amended Agreement but shall commence on the 27th month after the restructuring date, inclusive of a 2-year grace period. In relation to this, on March 1, 2012, the accrued interest, which was capitalized as part of the loan principal in 2010 in accordance with the Amended Agreement, was also condoned by its major creditors effective December 31, 2011.

In December 2014, lenders under the Amended Agreement agreed to the following repayment:

- (a) two (2)-year grace period on the payment of interest or until December 31, 2014;
- (b) quarterly payments of the principal amortization to commence on March 31, 2015 for a period of twenty-five (25) years; and
- (c) reduction of interest rates from 6% to 2% per annum on the first two (2) years, 3% per annum on the third and fourth years and 4% per annum from the fifth year until full repayment of the loan.

Material Change

(i) Any known trends, events or uncertainties (material impact on liquidity)

The Company has no known trends, demand, commitments, events or uncertainties in the present operations of the Company that is likely to result in the Company's liquidity increasing or decreasing in any material way except those that have already been disclosed in the foregoing.

(ii) Events that will trigger direct or contingent financial obligation that is material to the Company, including any default or acceleration of an obligation.

The Company is not aware of any events that will trigger direct or contingent financial obligation that is material to the Company, including any default or acceleration of an obligation.

(iii) All material off-balance sheet transactions, arrangements, obligations (including contingent obligations), and other relationships of the Company with unconsolidated entities or other persons during the reporting period.

There are no material off-balance sheet transactions, arrangements, obligations (including contingent obligation), and other relationships of the Company with unconsolidated entities or other persons created during the recent fiscal year.

(iv) Description of any material commitments for capital expenditures, general purpose of such commitments, expected sources of funds for such expenditures.

As of the date of this report, the Company has no material commitment for capital expenditure. Management is not aware of any trends, event or uncertainties that have or will have material impact on net sales or revenues or income from continuing operations neither of its operating subsidiaries nor any seasonal aspects that a material effect on the financial condition or results of operation of the Company.

(v) Causes of Any Material Changes from Period to Period of Financial Statements

The causes for and material changes from 2018-2019 are explained in the Annual Report (SEC Form 17-A) of the Company.

(9) Material Reclassification, Merger, Consolidation, or Purchase or Sale of a

Significant Amount of Assets Not Within the Ordinary Course of Business

On March 2, 2012, the SEC approved the merger of four (4) subsidiaries of the Company, with SCPC as surviving company.

On May 30, 2018, the SEC approved the merger of SCPC and TPC, with SCPC as the surviving company.

Also, as discussed in Note 8 - Non-current assets held for sale in the Notes to the Consolidated Financial Statements, the Company reclassified certain remaining assets and shares of stocks in an associate to assets held-for-sale which was subject to *dacion en pago* under the provisions of the Amended Agreement. The assets and shares are measured at lower of the carrying amount and fair value less cost to sell as at December 31, 2019.

(10) Cost of Research and Development Activities

Not applicable.

(11) Major Risks and Management of the Risks

The Company and the creditors/lenders signed the Amended Agreement on October 15, 2010 which restructured the Company's loans and resolved the default situation. The essential provisions of the Amended Agreement are discussed in detail in Item 1(H) above and in Note 1 – General information/Status of operations, in the Notes to Consolidated Financial Statements.

Please refer also to Note 20 - Financial risk management of the Notes to Consolidated Financial Statements for additional discussions.

E. DIRECTORS AND EXECUTIVE OFFICERS OF THE COMPANY

Please refer to Item 5 of the Information Statement for a discussion on the identity of each of the Company's Directors and executive officers, their principal occupation or employment, and the name and principal business of any organization by which such directors and executive officers are employed.

F. MARKET PRICE, SHAREHOLDER AND DIVIDEND INFORMATION

(1) Market Price

The company's common shares are listed on the Philippine Stock Exchange ("PSE"), and a summary of the high and low share prices by quarter for the 3-year period ended December 31, 2006 is as follows:

	1st Quarter	2 nd Quarter	3 rd Quarter	4th Quarter
2003 - high	0.100	0.140	0.200	0.210
- low	0.100	0.110	0.120	0.130
2004 - high	0.180	0.150	0.150	0.150
- low	0.130	0.100	0.100	0.120
2005 - high	0.260	0.180	0.150	0.150
- low	0.120	0.125	0.110	0.110
2006 - high	0.780	0.600	0.260	No
- low	0.110	0.200	0.250	transaction

The PSE has implemented a temporary trading suspension on the Company's shares

following a disclosure dated July 5, 2006 relative to the authorization granted by the shareholders of the Company to enter into rehabilitation proceedings.

As discussed earlier in Section D.1 of this report, the Company received a tender offer report from Right Total on January 25, 2012, to purchase 27.92% shares of the minority stockholders. A total of 2,115,692 common shares were purchased by Right Total from tendering stockholders.

As also discussed in Section D.1 of this report, the Company received on October 12, 2020 from the Group tender offer report on a contemplated acquisition by the Group of 649,908,308 common shares, representing 64.99% of the total issued and outstanding shares of the Company, at Php0.10 per share from Steniel (Netherlands) Holdings B.V. pursuant to a Share Purchase Agreement dated October 7, 2020.

(2) Holders

As of September 30, 2020, the top twenty (20) stockholders of the Company are the following:

	Name	Citizenship	No. of shares	%
1	Steniel (Netherlands) Holdings B.V.	Dutch	720,848,912	72.08%
2	Roxburgh Investments Limited	BVI	123,817,953	12.38%
3	PCD Nominee Corporation	Filipino	85,056,796	8.51%
4	Valmora Investment & Mgt. Corp.	Filipino	10,443,860	1.04%
5	Rustico &/or Lolita Garingan	Filipino	2,097,276	0.21%
6	Delfin R. Maceda	Filipino	1,980,000	0.20%
7	PCD Nominee Corporation	Non-Filipino	1,897,203	0.19%
8	Calvin C. Chua	Filipino	1,828,500	0.18%
9	Sally C. Ong Pac	Filipino	1,450,000	0.15%
10	Leonardo T. Siguion-Reyna	Filipino	1,151,839	0.12%
11	Ella C. Santiago &/or Manuel A. Santiago	Filipino	1,100,000	0.11%
12	Christopher Chua	Filipino	1,000,000	0.10%
13	Estate of Mamerto Endriga	Filipino	906,011	0.09%
14	Stanley C. Sy	Filipino	750,275	0.08%
15	Manuel T. Carmona	Filipino	727,879	0.07%
16	Felisa Y. Tan	Filipino	582,000	0.06%
17	Gabriel Panlilio &/or Maritess Panlilio	Filipino	542,500	0.05%
18	Pua Yok Bing	Filipino	512,000	0.05%
19	Arnolfo Lim Sih	Filipino	510,000	0.05%
20	Nicolas Schoenenberger	Swiss	509,000	0.05%

The Company's securities consist of outstanding common shares.

As of September 30, 2020, the Company has a public float level of 15.53%.

(3) Dividends

The Company has not declared any dividends on its shares in the 4 most recent fiscal years and any subsequent interim period for which financial statements is required to be presented by SRC Rule 68.

The By-Laws of the Company state that dividends shall be declared and paid out of the unrestricted retained earnings which shall be payable in cash, property, or stock to all stockholders on the basis of outstanding stock held by them, as often and at such times as the Board of Directors may determine in accordance with law and applicable rules and regulations.

Pursuant to its By-Laws, the board of directors of the Company has the power to determine whether any part of its surplus profits available for declaration as dividends shall be declared as dividends, subject to the provisions of law, and to provide that the dividends thus declared shall be applied in payment of new shares to be issued to the stockholders entitled to said dividends, which new shares shall be taken out of the authorized and unissued capital stock of the Company, unless said stockholders advise the Company in writing that they opt to have said dividends paid in cash.

(4) Recent Sales of Unregistered Securities

Other than the issuance of 123,817,955 common shares to Roxburgh in 2010, the Company has not sold any unregistered securities or claimed an exemption from registration of any securities sold or issued by it during the past five years.

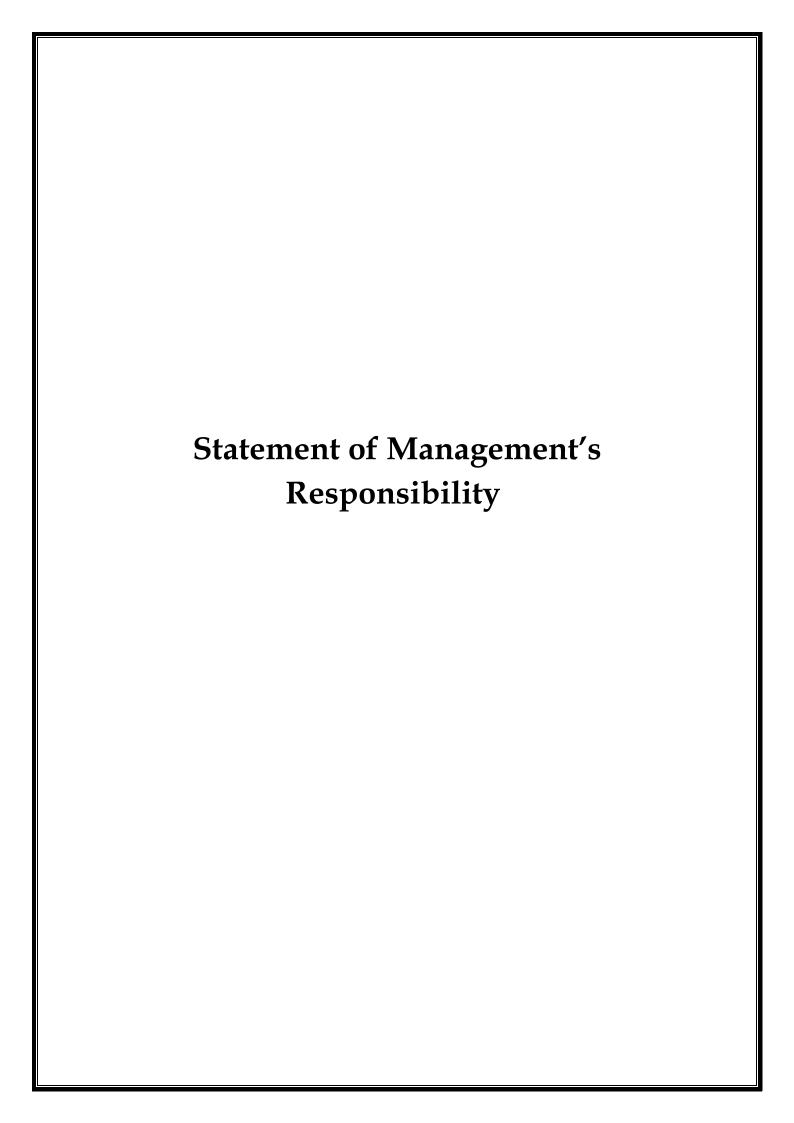
G. COMPLIANCE WITH LEADING PRACTICES ON CORPORATE GOVERNANCE

The Company complies with the appropriate performance self-rating assessment and performance evaluation system to determine and measure compliance with its Manual on Corporate Governance.

On May 29, 2017, the Company approved its Revised Manual of Good Corporate Governance (the "Manual") based on the Code of Corporate Governance for Publicly-Listed Companies issued by the SEC in 2016 (the "2016 CG Code"). The Company constantly seeks to adhere to the principles of good corporate governance as embodied in the Manual. Internal systems are established to ensure feedback, control and accountability, that related in particular to integrity of financial reporting and ensure compliance with applicable laws and regulations, thereby fostering Board and Management responsibility to the Company's stakeholders. The Board and Management continually seeks to enhance compliance with the Manual by undertaking measures to implement policies prescribed under the Manual. On September 1, 2020, the Company submitted its Integrated Annual Corporate Governance Report with the SEC, detailing therein the level of compliance with principles of good corporate governance as stated in the Company's Manual and the 2016 CG Code. There has been no known material deviation from the Manual.

H. UNDERTAKING TO PROVIDE WITHOUT CHARGE A COPY OF THE COMPANY'S ANNUAL REPORT ON SEC FORM 17-A

THE COMPANY WILL PROVIDE WITHOUT CHARGE A COPY OF THE COMPANY'S ANNUAL REPORT FOR THE YEAR ENDED DECEMBER 31, 2019 (SEC FORM 17-A) TO ITS STOCKHOLDERS UPON RECEIPT OF A WRITTEN REQUEST ADDRESSED TO THE CORPORATE SECRETARY, 33rd FLOOR, THE ORIENT SQUARE, F. ORTIGAS, JR. ROAD, ORTIGAS CENTER, PASIG CITY.





STENIEL MANUFACTURING CORPORATION Gateway Business Park, Brgy. Javalera, General Trias, Cavite

STATEMENT OF MANAGEMENT'S RESPONSIBILITY FOR FINANCIAL STATEMENTS

The Management of Steniel Manufacturing Corporation and Subsidiaries (the "Company") is responsible for the preparation and fair presentation of the consolidated financial statements including the schedules attached therein, for the years ended December 31, 2019 and 2018, in accordance with Philippine Financial Reporting Standards, and for such internal control as management determines is necessary to enable the preparation of financial statements that are free from material misstatement, whether due to fraud or error.

In preparing the financial statements, management is responsible for assessing the Company's ability to continue as a going concern, disclosing, as applicable matters related to going concern and using the going concern basis of accounting unless management either intends to liquidate the Company or to cease operations, or has no realistic alternative but to do so.

The Board of Directors (BOD) is responsible for overseeing the Company's financial reporting process.

The BOD reviews and approves the financial statements including the attached schedules therein, and submits the same to the stockholders.

R.G. Manabat & Co., the independent auditor appointed by the stockholders, has audited the financial statements of the Company in accordance with Philippine Standards on Auditing, and in its report to the stockholders, has expressed its opinion on the fairness of presentation upon completion of such audit.

Chajrman of the Board

NIXON Y. LIM President/CEO

ELIZA C. MACURAY

Treasurer

Signed this 15th of July 2020

SUBSCRIBED AND SWORN to before me this July 15, 2020 in Pasig City, affiant exhibiting to me Tax Identification Numbers 153-589-541, 117-748-507 and 100-377-040, respectively.

Doc. No. 252;

Page No. 52;

Book No. 11/2;

Series of 2020.

GING PAULOD. LY
Appointment No. 170 (2019-2020)
Notary Public
Pasig City, Pateros and San Juan
Until December 31, 2020
Attorney's Roll No. 61567
33rd Floor, The Orient Square
F. Ortigas, Jr. Road, Ortigas Center, Pasig City
PTR Receipt No. 6445319; 01.02.20; Pasig City
IBP Receipt No. 089190; 01.02.20; RSM
MCLE Compliance No. VI-0011985; 4.14.22

	Annex "B"
Audited Financial State Supplementary Scho	

COVER SHEET

for AUDITED FINANCIAL STATEMENTS

																			SE	C Re	gist	rati	on N	lumi	ber				
																									2	3	7	3	6
C	о м	P A	N	ľ N	IAI	ИE																							
s	Т	E	N	1	Е	L		M	Α	N	U	F	Α	C	T	U	R	ı	N	G									
С	0	R	Р	0	R	Α	Т	ı	0	N		Α	N	D		Α		s	U	В	s	1	D	ı	Α	R	Y		
								C4-		/ D-				iese i	To	wn /	Dre	win										•••	
	CIN	LIP	AL	UF	-10	E (F	10. /					yay	, 6	ty /		VV11 /													
G	а	t	е	W	а	У		В	u	S	i 	n	е	S	S	<u> </u>	P	а	r	<u>k</u>									
В	r	g	у			J	а	V	а		е	r	а	,		G	е	n	е	r	а	1		T	<u> </u> r	<u>i</u>	а	s	
С	а	v	i	t	е													<u></u>											
Form Type Department requiring the report Secondary License Type, If Applicable																													
				Α		S																							
										C	M C	PA	NY	11	IFC) RI	VI A	TIC	D N										
		Com	pany	y's e	mai	l Ad	dres	s			Com	pan	y's T	ele	ohor	ıe N	umb	er/s					Мо	bile	Nun	nber			
					/A								8	361	-90	61													
																			•										
		N	o. o	fSto	ckh	olde	ers		1		An	nual	Ме	etin	g (M	onth	/ Da	ay)	1			Fisca					Day)	1
				3,5	586								Any	da	y in	Ma	У						De	cen	nbe	r 31			
									(ON	ITA	СТ	PE!	RSC	N	INF	ORI	MA.	TIO	N							****		
									signa	ated	cont					oe an	Offi											_	
			ne o					<u>n</u>		1			Emai					1	Tele								le N		
		E	Eliza	1 C.	Ма	cura	ау				eli	zma	сига	у@у	aho	o.cor	n			836	51-9	061]		918	3911	09	19
										C	ТИС	'AC	ΤP	ER	108	V's	ADI	DRE	ESS										
																						<u> </u>	.:4 -						
						G	ate	way	Bu	sine	ess	Par	k Br	gy.	Jav	/alei	ra, C	<i>j</i> en	eral	ıırı	as,	∪av	/ite						

Note 1: In case of death, resignation or cessation of office of the officer designated as contact person, such incident shall be reported to the Commission within thirty (30) calendar days from the occurrence thereof with information and complete contact details of the new contact person designated.

^{2:} All Boxes must be properly and completely filled-up. Failure to do so shall cause the delay in updating the corporation's records with the Commission and/or non-receipt of Notice of Deficiencies. Further, non-receipt of Notice of Deficiencies shall not excuse the corporation from liability for its deficiencies.

STENIEL MANUFACTURING CORPORATION Gateway Business Park, Brgy. Javalera, General Trias, Cavite

STATEMENT OF MANAGEMENT'S RESPONSIBILITY FOR FINANCIAL STATEMENTS

The Management of Steniel Manufacturing Corporation and Subsidiaries (the "Company") is responsible for the preparation and fair presentation of the consolidated financial statements including the schedules attached therein, for the years ended December 31, 2019 and 2018, in accordance with Philippine Financial Reporting Standards, and for such internal control as management determines is necessary to enable the preparation of financial statements that are free from material misstatement, whether due to fraud or error.

In preparing the financial statements, management is responsible for assessing the Company's ability to continue as a going concern, disclosing, as applicable matters related to going concern and using the going concern basis of accounting unless management either intends to liquidate the Company or to cease operations, or has no realistic alternative but to do so.

The Board of Directors (BOD) is responsible for overseeing the Company's financial reporting process.

The BOD reviews and approves the financial statements including the attached schedules therein, and submits the same to the stockholders.

R.G. Manabat & Co., the independent auditor appointed by the stockholders, has audited the financial statements of the Company in accordance with Philippine Standards on Auditing, and in its report to the stockholders, has expressed its opinion on the fairness of presentation upon completion of such audit.

Chairman of the Board

NIXON Y. LIM President/CEO

ELIZA C. MACURAY

Treasurer

Signed this 15th of July 2020

SUBSCRIBED AND SWORN to before me this July 15, 2020 in Pasig City, affiant exhibiting to me Tax Identification Numbers 153-589-541, 117-748-507 and 100-377-040, respectively.

Doc. No. 252;

Page No. 52;

Book No. 11/2;

Series of 2020.

GING PAULOD. LY
Appointment No. 170 (2019-2020)
Notary Public
Pasig City, Pateros and San Juan
Until December 31, 2020
Attorney's Roll No. 61567
33rd Floor, The Orient Square
F. Ortigas, Jr. Road, Ortigas Center, Pasig City
PTR Receipt No. 6445319; 01.02.20; Pasig City
IBP Receipt No. 089190; 01.02.20; RSM
MCLE Compliance No. VI-0011985; 4.14.22



R.G. Manabat & Co. The KPMG Center, 9/F 6787 Ayala Avenue, Makati City Philippines 1226

Telephone +63 (2) 8885 7000 Fax +63 (2) 8894 1985 Website home.kpmg/ph

Email ph-inquiry@kpmg.com

REPORT OF INDEPENDENT AUDITORS

The Board of Directors and Stockholders Steniel Manufacturing Corporation Gateway Business Park Brgy. Javalera, General Trias, Cavite

Opinion

We have audited the consolidated financial statements of Steniel Manufacturing Corporation and Subsidiaries (the "Group"), which comprise the consolidated statements of financial position as at December 31, 2019 and 2018, and the consolidated statements of comprehensive income, consolidated statements of capital deficiency and consolidated statements of cash flows for each of the three years in the period ended December 31, 2019, and notes, comprising a significant accounting policies and other explanatory information.

In our opinion, the accompanying consolidated financial statements present fairly, in all material respects, the consolidated financial position of the Group as at December 31, 2019 and 2018, and its consolidated financial performance and its consolidated cash flows for each of the three years in the period ended December 31, 2019 in accordance with Philippine Financial Reporting Standards (PFRS).

Basis for Opinion

We conducted our audits in accordance with Philippine Standards on Auditing (PSA). Our responsibilities under those standards are further described in the *Auditors' Responsibilities for the Audit of the Consolidated Financial Statements* section of our report. We are independent of the Group in accordance with the Code of Ethics for Professional Accountants in the Philippines (Code of Ethics) together with the ethical requirements that are relevant to our audit of the consolidated financial statements in the Philippines, and we have fulfilled our other ethical responsibilities in accordance with these requirements and the Code of Ethics. We believe that the audit evidence we have obtained is sufficient and appropriate to provide a basis for our opinion.



Material Uncertainty Related to Going Concern

We draw attention to Note 1 to the consolidated financial statements. The Group has temporarily ceased its principal operations and has incurred recurring losses in prior years resulting in deficit of P1,503.08 million and P1,535.77 million as at December 31, 2019 and 2018, respectively, resulting in capital deficiency of P109.41 million and P121.54 million as at December 31, 2019 and 2018, respectively. These conditions, among others, indicate the existence of a material uncertainty which may cast significant doubt about the Group's ability to continue as a going concern. On October 15, 2010, the Group and the new lenders signed the Amended and Restated Omnibus Agreement (Amended Agreement) to restructure its loans with a new term of 25 years. The management believes that the Group's ability to continue operating as a going concern depends on the fulfillment of the restructuring plan and its ability to generate sufficient cash flows to meet its maturing obligations and the terms and conditions of the restructuring plan, which will contribute to the positive improvement of the operations; and ultimately to attain profitability. As part of management's plan, the Group will continue to lease out its idle machinery and equipment to generate income. Further, on July 17, 2019, the Board of Directors (BOD) and Stockholders of the Parent Company approved the acquisition of shares of Steniel Mindanao Packaging Corporation (SMPC) through a share swap transaction wherein all shareholders of SMPC will exchange all their shares in SMPC for shares of the Parent Company. On the same date, the BOD and Stockholders also approved the conversion of loans from Greenkraft Corporation and Roxburgh Investments Limited into common shares in the Parent Company. To accommodate the transactions discussed above, the BOD and Stockholders approved the amendment of the Articles of Incorporation to increase the authorized capital stock from P1 billion, divided into one billion common shares to P2 billion, divided into two billion common shares with par value of P1 per share.

There are no known trends, events or uncertainties that will have a material impact on the Group's future operations except those that have already been disclosed in the foregoing. We have conducted sufficient audit procedures to verify the aforementioned plan.

The consolidated financial statements have been prepared on a going concern basis, which assumes that the Group will continue its business operations for the foreseeable future and do not include any adjustments that might result from the outcome of this uncertainty. Our opinion is not modified in respect of this matter.

Key Audit Matters

Key audit matters are those matters that, in our professional judgment, were of most significance in our audit of the consolidated financial statements of the current period. These matters were addressed in the context of our audit of the consolidated financial statements as a whole, and in forming our opinion thereon, and we do not provide a separate opinion on these matters.

Except for the matter described in the *Material Uncertainty Related to Going Concern* section, we have determined that there are no other key audit matters to communicate in our report.



Other Information

Management is responsible for the other information. The other information comprises the information included in the SEC Form 20-IS (Definitive Information Statement) and SEC 17-A for the year ended December 31, 2019, but does not include the consolidated financial statements and our auditor's report thereon, which is expected to be available after the date of auditor's report. The SEC Form 20-IS and SEC Form 17-A for the year ended December 31, 2019 are expected to be made available to us after the date of this auditor's report.

Our opinion on the consolidated financial statements does not cover other information, and we do not express any form of assurance conclusion thereon.

In connection with our audits of the consolidated financial statements, our responsibility is to read the other information identified above when it becomes available and, in doing so, consider whether the other information is materially inconsistent with the consolidated financial statements or our knowledge obtained in the audits or otherwise appears to be materially misstated.

Responsibilities of Management and Those Charged with Governance for the Consolidated Financial Statements

Management is responsible for the preparation and fair presentation of the consolidated financial statements in accordance with PFRS, and for such internal control as management determines is necessary to enable the preparation of consolidated financial statements that are free from material misstatement, whether due to fraud or error.

In preparing the consolidated financial statements, management is responsible for assessing the 's ability to continue as a going concern, disclosing, as applicable, matters related to going concern and using the going concern basis of accounting unless management either intends to liquidate the or to cease its operations, or has no realistic alternative but to do so.

Those charged with governance are responsible for overseeing the Group's financial reporting process.

Auditors' Responsibilities for the Audit of the Consolidated Financial Statements

Our objectives are to obtain reasonable assurance about whether the consolidated financial statements as a whole are free from material misstatement, whether due to fraud or error, and to issue an auditors' report that includes our opinion. Reasonable assurance is a high level of assurance, but is not a guarantee that an audit conducted in accordance with PSA will always detect a material misstatement when it exists. Misstatements can arise from fraud or error and are considered material if, individually or in the aggregate, they could reasonably be expected to influence the economic decisions of users taken on the basis of these consolidated financial statements.



As part of an audit in accordance with PSA, we exercise professional judgment and maintain professional skepticism throughout the audit. We also:

- Identify and assess the risks of material misstatement of the consolidated financial statements, whether due to fraud or error, design and perform audit procedures responsive to those risks, and obtain audit evidence that is sufficient and appropriate to provide a basis for our opinion. The risk of not detecting a material misstatement resulting from fraud is higher than for one resulting from error, as fraud may involve collusion, forgery, intentional omissions, misrepresentations, or the override of internal control.
- Obtain an understanding of internal control relevant to the audit in order to design audit procedures that are appropriate in the circumstances, but not for the purpose of expressing an opinion on the effectiveness of the 's internal control.
- Evaluate the appropriateness of accounting policies used and the reasonableness of accounting estimates and related disclosures made by management.
- Conclude on the appropriateness of management's use of the going concern basis of accounting and, based on the audit evidence obtained, whether a material uncertainty exists related to events or conditions that may cast significant doubt on the 's ability to continue as a going concern. If we conclude that a material uncertainty exists, we are required to draw attention in our auditors' report to the related disclosures in the consolidated financial statements or, if such disclosures are inadequate, to modify our opinion. Our conclusions are based on the audit evidence obtained up to the date of our auditors' report. However, future events or conditions may cause the Group to cease to continue as a going concern.
- Evaluate the overall presentation, structure and content of the consolidated financial statements, including the disclosures, and whether the consolidated financial statements represent the underlying transactions and events in a manner that achieves fair presentation.
- Obtain sufficient appropriate audit evidence regarding the financial information of the entities or business activities within the Group to express an opinion on the consolidated financial statements. We are responsible for the direction, supervision and performance of the group audit. We remain solely responsible for our audit opinion.

We communicate with those charged with governance regarding, among other matters, the planned scope and timing of the audits and significant audit findings, including any significant deficiencies in internal control that we identify during our audit.

We also provide those charged with governance with a statement that we have complied with relevant ethical requirements regarding independence, and communicate with them all relationships and other matters that may reasonably be thought to bear on our independence, and where applicable, related safeguards.



From the matters communicated with those charged with governance, we determine those matters that were of most significance in the audit of the consolidated financial statements of the current period and are therefore the key audit matters. We describe these matters in our auditors' report unless law or regulation precludes public disclosure about the matter or when, in extremely rare circumstances, we determine that a matter should not be communicated in our report because the adverse consequences of doing so would reasonably be expected to outweigh the public interest benefits of such communication.

The engagement partner on the audit resulting in this independent auditors' report is John Molina

R.G. MANABAT & CO.

JOHN MOLINA

Partner

CPA License No. 0092632

SEC Accreditation No. 1101-AR-2, Group A, valid until August 10, 2020

Tax Identification No. 109-916-107

BIR Accreditation No. 08-001987-023-2019

Issued August 7, 2019; valid until August 6, 2022

PTR No. MKT 8116776

Issued January 2, 2020 at Makati City

July 15, 2020 Makati City, Metro Manila

STENIEL MANUFACTURING CORPORATION AND SUBSIDIARIES CONSOLIDATED STATEMENTS OF FINANCIAL POSITION

(Amounts in Thousands)

		December 31
Note	2019	201
ASSETS		
Current Assets	D40.00	- D4 24
Cash in banks 5, 20	P13,025	
Receivables - net 6, 13, 20	63,46	5 19,36
Prepaid expenses and other current assets -	00.75	1 109,20
net 7	90,75	
	167,24 ⁻	
Asset held-for-sale 8	120,600) 120,60
Total Current Assets	287,84 ⁻	1 253,49
Noncurrent Assets		
Property and equipment - net 9	5,73	
nvestments in equity instruments 10, 20	46,65	_
Other noncurrent assets	20	0 2
	52,41	5 79,63
Total Noncurrent Assets		
Total Noncurrent Assets LIABILITIES AND CAPITAL DEFICIENCY	P340,25	
LIABILITIES AND CAPITAL DEFICIENCY Current Liabilities Trade payables and other current liabilities Amounts owed to related parties 11, 20 13, 20	P340,25 P16,32 93,77	6 P333,12 6 P16,15 7 93,77
LIABILITIES AND CAPITAL DEFICIENCY Current Liabilities Trade payables and other current liabilities 11, 20 Amounts owed to related parties 13, 20 Current portion of borrowings 1, 12, 13, 20	P340,25 P16,32 93,77	6 P333,12 6 P16,15 7 93,77 2 197,88
LIABILITIES AND CAPITAL DEFICIENCY Current Liabilities Trade payables and other current liabilities 11, 20 Amounts owed to related parties 13, 20 Current portion of borrowings 1, 12, 13, 20 Total Current Liabilities	P340,25 P16,32 93,77 190,55	6 P333,12 6 P16,15 7 93,77 2 197,88
LIABILITIES AND CAPITAL DEFICIENCY Current Liabilities Trade payables and other current liabilities 11, 20 Amounts owed to related parties 13, 20 Current portion of borrowings 1, 12, 13, 20 Total Current Liabilities Noncurrent Liabilities	P340,25 P16,32 93,77 190,55 300,65	6 P333,12 6 P16,15 7 93,77 2 197,88 5 307,82
LIABILITIES AND CAPITAL DEFICIENCY Current Liabilities Trade payables and other current liabilities 11, 20 Amounts owed to related parties 13, 20 Current portion of borrowings 1, 12, 13, 20 Total Current Liabilities Noncurrent Liabilities	P340,25 P16,32 93,77 190,55 300,65	6 P333,12 6 P16,15 7 93,77 2 197,88 5 307,82 0 146,84
LIABILITIES AND CAPITAL DEFICIENCY Current Liabilities Trade payables and other current liabilities 11, 20 Amounts owed to related parties 13, 20 Current portion of borrowings 1, 12, 13, 20 Total Current Liabilities Noncurrent Liabilities Borrowings, net of current portion 1, 12, 13, 20 Total Liabilities	P340,25 P16,32 93,77 190,55 300,65 149,01 449,66	6 P333,12 6 P16,15 7 93,77 2 197,88 5 307,82 0 146,84 5 454,66
LIABILITIES AND CAPITAL DEFICIENCY Current Liabilities Trade payables and other current liabilities 11, 20 Amounts owed to related parties 13, 20 Current portion of borrowings 1, 12, 13, 20 Total Current Liabilities Noncurrent Liabilities Borrowings, net of current portion 1, 12, 13, 20 Total Liabilities Capital Deficiency Capital Stock 19	P340,25 P16,32 93,77 190,55 300,65 149,01 449,66	6 P333,12 6 P16,15 7 93,77 2 197,88 5 307,82 0 146,84 6 454,66
LIABILITIES AND CAPITAL DEFICIENCY Current Liabilities Trade payables and other current liabilities 11, 20 Amounts owed to related parties 13, 20 Current portion of borrowings 1, 12, 13, 20 Total Current Liabilities Noncurrent Liabilities Borrowings, net of current portion 1, 12, 13, 20 Total Liabilities Capital Deficiency Capital stock 19 Additional paid-in capital	P340,25 P16,32 93,77 190,55 300,65 149,01 449,66	6 P333,12 6 P16,15 7 93,77 2 197,88 5 307,82 0 146,84 6 454,66
LIABILITIES AND CAPITAL DEFICIENCY Current Liabilities Trade payables and other current liabilities 11, 20 Amounts owed to related parties 13, 20 Current portion of borrowings 1, 12, 13, 20 Total Current Liabilities Noncurrent Liabilities Borrowings, net of current portion 1, 12, 13, 20 Total Liabilities Capital Deficiency Capital Stock 19 Additional paid-in capital Net unrealized loss on investments in equity	P340,25 P16,32 93,77 190,55 300,65 149,01 449,66	6 P333,12 6 P16,15 7 93,77 2 197,85 5 307,82 0 146,84 5 454,66 10 1,000,00 12 414,63
LIABILITIES AND CAPITAL DEFICIENCY Current Liabilities Trade payables and other current liabilities 11, 20 Amounts owed to related parties 13, 20 Current portion of borrowings 1, 12, 13, 20 Total Current Liabilities Noncurrent Liabilities Borrowings, net of current portion 1, 12, 13, 20 Total Liabilities Capital Deficiency Capital Stock 19 Additional paid-in capital 19 Net unrealized loss on investments in equity instruments	P340,25 P16,32 93,77 190,55 300,65 149,01 449,66 1,000,00 414,63	6 P333,12 6 P16,15 7 93,77 2 197,88 5 307,82 0 146,84 5 454,66 0 1,000,00 12 414,63
LIABILITIES AND CAPITAL DEFICIENCY Current Liabilities Trade payables and other current liabilities 11, 20 Amounts owed to related parties 13, 20 Current portion of borrowings 1, 12, 13, 20 Total Current Liabilities Noncurrent Liabilities Borrowings, net of current portion 1, 12, 13, 20 Total Liabilities Capital Deficiency Capital Deficiency Additional paid-in capital Net unrealized loss on investments in equity instruments	P340,25 P16,32 93,77 190,55 300,65 149,01 449,66 1,000,00 414,63 (20,96	6 P333,12 6 P16,15 7 93,77 2 197,88 5 307,82 0 146,84 5 454,66 0 1,000,00 12 414,63
LIABILITIES AND CAPITAL DEFICIENCY Current Liabilities Trade payables and other current liabilities 11, 20 Amounts owed to related parties 13, 20 Current portion of borrowings 1, 12, 13, 20 Total Current Liabilities Noncurrent Liabilities Borrowings, net of current portion 1, 12, 13, 20 Total Liabilities Capital Deficiency Capital Stock 19 Additional paid-in capital 19 Net unrealized loss on investments in equity instruments	P340,25 P16,32 93,77 190,55 300,65 149,01 449,66 1,000,00 414,63	6 P333,12 6 P16,15 7 93,77 2 197,88 5 307,82 0 146,84 5 454,66 0 1,000,00 12 414,63 11) (40 10) (1,535,76

See Notes to the Consolidated Financial Statements.

STENIEL MANUFACTURING CORPORATION AND SUBSIDIARIES CONSOLIDATED STATEMENTS OF COMPREHENSIVE INCOME

(Amounts in Thousands, Except Basic and Diluted Earnings Per Share)

Years Ended December 31 2017 2018 2019 Note REVENUES P60.771 P36,000 13, 14 P60,000 Rent income (15,268)(10,385)(13,768)15 **COST OF SERVICES** 45,503 22,232 49,615 **GROSS PROFIT** (6,502)(7,245)(5,344)**OPERATING EXPENSES** 16 2,742 8,842 2,373 17 **OTHER INCOME** - Net INCOME BEFORE INCOME 47,843 46,644 17,729 TAX (12,890)(14,403)(5,733)**INCOME TAX EXPENSE** 18 11,996 34,953 32,241 **NET INCOME** OTHER COMPREHENSIVE INCOME (LOSS) Items that will not be reclassified to profit or loss Net loss on financial assets at fair value through other (3,824)(20,112)10 comprehensive income Net gain on available-for-sale 5,328 10 financial assets TOTAL COMPREHENSIVE P40,281 P12,129 P8,172 INCOME **Basic and Diluted Earnings**

19

P0.0322

P0.0350

P0.0120

See Notes to the Consolidated Financial Statements.

Per Share

STENIEL MANUFACTURING CORPORATION AND SUBSIDIARIES CONSOLIDATED STATEMENTS OF CAPITAL DEFICIENCY (Amounts in Thousands)

Years Ended December 31

				Teals Elluca Decellinel of	
	Capital Stock (Note 19)	Additional Paid-in Capital (Note 19)	Net Unrealized Gain (Loss) on Investments in Equity Instruments (Note 10)	Deficit (Note 1)	Total Capital Deficiency
January 1, 2019	P1,000,000	P414,632	(P401)	(P1,535,769)	(P121,538)
Net income during the year	ı	•	1	32,241	32,241
Change in fair value of investments in equity instruments	•	•	(20,112)		(20,112)
Transfer of fair value reserve of equity instruments		•	(448)	448	•
Total comprehensive income during the year	***************************************		(20,560)	32,689	12,129
December 31, 2019	P1,000,000	P414,632	(P20,961)	(P1,503,080)	(P109,409)
January 1. 2018	P1,000,000	P414,632	P6,117	(P1,550,459)	(P129,710)
Net income during the year	ı	1	ı	11,996	11,996
Change in fair value of investments in equity instruments	ı	1	(3,824)	í	(3,824)
Transfer of fair value reserve of equity instruments	I	1	(2,694)	2,694	1
Total comprehensive income during the year		ŧ	(6,518)	14,690	8,172
December 31, 2018	P1,000,000	P414,632	(P401)	(P1,535,769)	(P121,538)

Forward

	Capital Stock (Note 19)	Additional Paid-in Capital (Note 19)	Net Unrealized Gain (Loss) on Investments in Equity Instruments (Note 10)	Deficit (Note 1)	Total Capital Deficiency
laniary 1 2017	P1,000,000	P414,632	P789	(P1,585,412)	(P169,991)
Net income during the year	l I	1 l	5,328	34,953	34,953 5,328
Total comprehensive income during the year	- Carrier Control Cont		5,328	34,953	40,281
December 31, 2017	P1,000,000	P414,632	P6,117	(P1,550,459)	(P129,710)
The state of the s	The state of the s				

See Notes to the Consolidated Financial Statements.

STENIEL MANUFACTURING CORPORATION AND SUBSIDIARIES CONSOLIDATED STATEMENTS OF CASH FLOWS

(Amounts in Thousands)

Vears	Ended	Decem	her 31
16013	LIIUGU	Decein	DC: V:

			Years Ended De	ceimper or
	Note	2019	2018	2017
CASH FLOWS FROM				
OPERATING ACTIVITIES				
Income before income tax		P46,644	P17,729	P47,843
Adjustments for:	45 46	40 242	14,195	14,195
= - - · · · · · · · · · · · · · · · · ·	15, 16	12,313	14, 190	14,100
Unrealized foreign exchange	17	2	(18)	(1)
gain	5, 17	(8)	(6)	(7)
Interest income	10, 17	(2,368)	(1,988)	(7,913)
Dividend income	10, 17	(2,000)	(3,069)	-
Payables written off			(0,000)	
Gain on sale of investments in equity instruments	17		-	(921)
Operating income before	','			
working capital changes		56,583	26,843	53,196
Decrease (increase) in:			,	
Receivables		(44,097)	70,616	(42,030)
Prepaid expenses and other				
current assets		4,054	2,393	(1,730)
Increase (decrease) in:				
Trade payables and other				
current liabilities		171	(22,662)	85
Amounts owed to related				
parties		•	<u></u>	(2,100)
Net cash generated from				
operations		16,711	77,190	7,421
Dividend received		2,368	7,071	2,830
Interest received		8	6	7
Interest paid				-
Net cash provided by operating				
activities		19,087	84,267	10,258
CASH FLOWS FROM				
INVESTING ACTIVITIES				
Proceeds from sale of				
investments in equity	40	4 004	4 4 4 2	10,695
instruments	10	1,901	4,143	10,000
Additions to investments in	40	(7.404)	(19,831)	(7,474)
equity instruments	10	(7,104)	(18,001)	(1,171,1)
Additions to property and	9	_	_	(27)
equipment	У	-		\=:/
Net cash provided by (used in)		(F 000)	(4E 000)	3,194
investing activities		(5,203)	(15,688)	J, 184

Forward

Voore	Ended	Decem	her	31
Tears		Decem	uci	v

			, odio milata -	
	Note	2019	2018	2017
CASH FLOWS FROM A FINANCING ACTIVITY Payments of borrowings	12	(P5,173)	(P67,479)	(P13,947)
EFFECTS OF FOREIGN EXCHANGE RATES ON CASH IN BANKS		(2)	18	1
NET INCREASE (DECREASE) IN CASH IN BANKS		8,709	1,118	(494)
CASH IN BANKS AT BEGINNING OF YEAR		4,316	3,198	3,692
CASH IN BANKS AT END OF YEAR		P13,025	P4,316	P3,198
END OF YEAR		P13,025	P4,316	P3,1

See Notes to the Consolidated Financial Statements.

STENIEL MANUFACTURING CORPORATION AND SUBSIDIARIES

NOTES TO THE CONSOLIDATED FINANCIAL STATEMENTS

(Amounts in Thousands unless otherwise indicated)

1. Reporting Entity

Steniel Manufacturing Corporation (STN or the "Parent Company") was incorporated and registered with the Philippine Securities and Exchange Commission (SEC) on September 13, 1963. The Parent Company and its subsidiaries (the "Group)" are engaged in the manufacturing, processing, and selling of all kinds of paper products, paper board and corrugated carton containers, and all other allied products and processes. The Parent Company shares of stocks are listed for trading at the Philippine Stock Exchange Inc. (PSE).

On September 11, 2013, the SEC approved the Amended Articles of Incorporation of the Parent Company, extending the corporate life for another fifty (50) years from September 13, 2013.

On February 20, 2019, the President of the Philippines signed into law the Republic Act No. 11232 or the Revised Corporation Code of the Philippines (Revised Code). The Revised Code expressly repeals Batas Pambansa Blg. 68 or the Corporation Code of the Philippines. Section 11 of the Revised Code states that a corporation shall have perpetual existence unless the articles of incorporation provides otherwise. Corporations with certificates of incorporation issued prior to the effectivity of this Revised Code, and which continue to exist, shall have perpetual existence, unless the corporation, upon vote of its stockholders representing a majority of its outstanding capital stock, notifies the SEC that it elects to retain its specific corporate term pursuant to its articles of incorporation: Provided, that any change in the corporate term under this section is without prejudice to the appraisal right of dissenting stockholders in accordance with the provisions of this Revised Code. The Revised Code took effect on February 23, 2019.

Following a decision made by the Board of Directors (BOD) in 1996 to reorganize the Group, the Parent Company ceased manufacturing operations in June 1997 due to continuing business losses. As a result, reorganization of the Group was carried out and completed with the Parent Company's principal activity now limited to holding of investments.

The ultimate parent of the Group is Steniel (Netherlands) Holdings B.V. (SNHBV), incorporated in the Netherlands and is the registered owner of 82.2716% of the shares of the Group. The remaining 17.7284% of the shares are widely held.

Consequent to the restructuring of the loan in 2010, remaining unissued capital stock of the Parent Company totaling 123,818,000 shares were issued to Roxburgh Investment Limited (Roxburgh) to reduce the Parent Company's outstanding debts (Notes 12 and 19). The issuance of shares resulted to recognition of additional paid in capital. As a result, Roxburgh owns 12.3818% of the Parent Company, while the ownership of SNHBV as well as the public have been reduced to 72.0849% and 15.5333%, respectively.

On January 18, 2012, the shareholders of SNHBV entered into a Share Purchase Agreement with Right Total Investments Limited (Right Total, a limited liability company incorporated in British Virgin Islands as an investment company), to purchase up to 100% of the issued and outstanding shares of SNHBV. With the sale of shares of SNHBV, Right Total is now the owner of the 72.0849% shares of SNHBV consequently making Right Total as the ultimate parent company.

On January 25, 2012, the Parent Company received a tender offer report from SNHBV to purchase the 279,151,088 shares of minority investing public or 27.92% of the total issued shares at a price of P0.0012 per share or an aggregate price of P334.9 million. On February 25, 2012, only a total of 2,115,692 common shares were tendered in the Tender Offer and accepted by SNHBV, constituting 0.0021% of the total outstanding capital stock of the Parent Company. On March 8, 2012, payment for the Tendered Shares was delivered to the relevant broker participants on behalf of interested parties and there was a transfer to SNHBV of only 0.76% of the minority shares. Such accepted tender offer did not significantly change the percentage ownership of the minority investing public.

The Parent Company's registered address and principal office is located at Gateway Business Park, Brgy. Javalera, General Trias, Cavite, Philippines.

Structure

The consolidated financial statements include the financial statements of the Parent Company and the following subsidiaries incorporated in the Philippines.

	Percent of 0	Ownership_
appendant.	2019	2018
Steniel Cavite Packaging Corporation (SCPC)*	100	100

^{*} Treasure Packaging Corporation (TPC) was merged with SCPC as approved by the SEC on May 30, 2018.

SCPC and TPC

SCPC was incorporated and registered with the SEC on November 9, 1993 primarily to engage in the manufacturing, processing and selling of all kinds of paper products, paper board and corrugated carton containers and all others allied products and processes.

On June 30, 2006, SCPC's BOD decided to discontinue its packaging operations in view of the continued business losses incurred since its incorporation, in addition to difficult economic and business conditions. SCPC used to purchase, process and resell various paper products and lease its machinery and equipment to generate income, until 2015 when the former was discontinued. On January 10, 2017, the SEC approved the equity restructuring of SCPC which has wiped out the deficit as at December 31, 2016.

TPC was incorporated and registered with the SEC on May 23, 1994 primarily to engage in the manufacturing, processing, purchasing, and selling on wholesale basis, paper, paper rolls, paper boards, cartons, containers, packaging material and other pulp and paper products. The registered office address and principal office of TPC is located at Hernan Cortes Street, Manduae City, Cebu, Philippines.

On June 15, 2016 and July 8, 2016, SCPC's BOD and Shareholders, respectively, approved the change in its address and principal office at Gateway Business Park, Brgy. Javalera, General Trias, Cavite.

In 2016, the merger between SCPC and TPC (the former as the surviving entity) was approved by the BOD and Shareholders of the respective entities. The application for merger was approved by the BOD and Shareholders of the respective entities. The application for merger was filed with the SEC on April 10, 2017 and was approved on May 30, 2018.

Debt Restructuring

Due to the working capital drain experienced by the Group as a result of prior debt service payments and the difficult business and economic conditions during the period, the Group found it difficult to sustain further payments of debt while at the same time ensuring continued operations. The Parent Company failed to settle its outstanding short-term and long-term loans which were supposed to mature at various dates in 2004, 2005 and 2006 and was declared by the lending banks in default on May 25, 2006. Subsequently until 2009, the lending banks assigned and sold their respective outstanding loan balances to various third parties. On October 14, 2010, one of the new lenders, Greenkraft Corportion (Greenkraft), further assigned some of its loan receivables to Roxburgh.

After the assignment and sale of loans from the lending banks to third parties, discussions were made with new creditors/lenders to restructure the outstanding loans covered by the Omnibus Agreement which the Parent Company has defaulted in 2006. On October 15, 2010, the Parent Company and the current creditors/lenders signed the Amended Agreement. The restructuring of the loan finally resolved the default situation. The essential elements of the Amended Agreement are summarized below:

- The outstanding principal and accrued interest expense as at September 30, 2010 was restructured for 25 years.
- Conditional waiver of penalty and other charges upon the faithful performance by the Parent Company of the terms of restructuring.
- The outstanding principal and accrued interest expense as of September 30, 2010 shall be reduced via dacion en pago or sale of the following properties: (a) all of the outstanding common and preferred shares of stock in Steniel Land Corporation (SLC); (b) identified idle assets of STN and its subsidiaries; and (c) by way of conversion into equity though the issuance of the Parent Company's unissued capital stock.
- The outstanding principal amount after the dacion en pago or sale of properties shall be paid in 92 consecutive quarterly installments starting in January 2013.
- The outstanding portion of the accrued interest after equity conversion shall be paid in 40 consecutive quarterly installments starting after year 15 from the date of restructuring.
- Restructured outstanding principal will be subject to interest of 6% per annum for 15 years and 8% per annum on the 16th year onwards.
- The restructured accrued interest expense prior to loan restructuring will be subject to interest of 8% per annum.
- The restructured loan shall be secured by the assets/collateral pool under the Collateral Trust Agreement.
- All taxes and fees, including documentary stamp taxes and registration fees, shall be for the account of the Group.

- All other costs and expenses of restructuring including documentation costs, legal fees and out-of-pocket expenses shall be for the account of the Parent Company; and
- Other conditions include:
 - Lenders representative to be elected as director in STN and in each of its subsidiaries.
 - b. A merger, reorganization or dissolution of certain subsidiaries in line with the Business Plan.
 - c. No dividend declaration or payments until the restructured obligations are fully paid.
 - d. No new borrowing, unless with written consent of the lenders.
 - e. No repayment or prepayment of any debt or obligation (other than operational expenses), unless with consent of the lenders.
 - f. Creditor's consent for change in material ownership in the Group and mortgagors.
 - g. Standard covenants, representations and warranties.

Dacion en pago and Equity Conversion

The dacion en pago of the Group's idle machineries, spare parts and the equity conversion through the issuance of the Parent Company's capital stock have been completed as at December 31, 2010. The dacion en pago transaction reduced the outstanding loan principal amount by P122 million while the equity conversion reduced outstanding accrued interest by P248 million.

The dacion en pago relating to the Group's shares in SLC and a subsidiary's land and land improvements and building and building improvements has a total value of P290.0 million. In 2012, certain certificates authorizing registration were issued and reduced the total value from P290.0 million to P289.88 million. The remaining assignment of shares is still for finalization with buyers to meet the regulatory requirements on transfer of assets as at reporting date and this is expected to be completed in 2020 after the issuance of Certificate Authorizing Registration (CAR) by the Bureau of Internal Revenue (BIR). The change in ownership and management in early 2012 and the issuance of CAR generally caused the delay in the implementation of the dacion en pago.

Restructuring of Subsidiaries

In 2011, following the provisions in the Amended Agreement, the Parent Company filed a merger application with the SEC to absorb TPC. On August 12, 2013, following management's assessment, the Board of STN and TPC approved the withdrawal of the merger application filed with SEC as the same no longer appears feasible. Management has been instructed to explore other options, i.e., merger of or with other subsidiaries.

In addition, SCPC submitted a merger application with SEC in October 2011 to absorb three (3) dormant subsidiaries: (a) Metroplas Packaging Products Corporation (MPPC), (b) Metro Paper and Packaging Products, Inc. (MPPPI) and (c) Steniel Carton System Corporation (SCSC) using June 30, 2011 financial statements. On March 2, 2012, the SEC approved the certificate of filing of the articles and plan of merger, which documents were received by SCPC on July 31, 2012. All financial information presented for the periods prior to the merger has been restated to reflect the combined financial statements of the absorbed corporation as though the merger had occurred at the beginning of 2010.

STN also had a 39.71% direct and indirect (through SCPC & TPC) interest in SLC. In 2010, all of the ownership interest of TPC and STN were assigned to Greenkraft, and the remaining interest of SCPC in SLC is 29.21%.

As at December 31, 2019 and 2018, Greenkraft now holds 70.77% interest in SLC while the remaining interest of SCPC is 29.21%

Interest Payments

On December 2, 2011, the current creditors/lenders agreed to waive the payment of interest for the first two (2) years of the loan commencing on the restructuring date, to correspond to the principal repayment as stated in the Amended Agreement. Hence, interest payments shall be made in accordance with the Amended Agreement but shall commence on the 27th month after the restructuring date, inclusive of a two (2) year grace period. In relation to this, on March 1, 2012, the accrued interest which was capitalized as part of the loan principal in 2010 in accordance with the Amended Agreement, was also condoned by its major creditors effective December 31, 2011.

In 2013, due to continuous working capital drain experienced by the Group as a result of difficult economic and business conditions, the Group requested reconsideration to defer the implementation of the loan agreement from the creditors which was acted favorably. The Group was granted another two (2) years extension of principal repayment, reduction of interest rate from 6% to 2% for the first five (5) years and further waive interest charges until January 1, 2016. In 2019 and 2018, the creditors have further waived the annual interest charges.

Status of Operations

The Group has temporarily ceased its principal operations and has incurred recurring losses in prior years resulting to a deficit of P1,503.08 million and P1,535.77 million as at December 31, 2019 and 2018, respectively, resulting in capital deficiency of P109.41 million and P121.54 million as at December 31, 2019 and 2018, respectively. These conditions, among others, indicate the existence of a material uncertainty which may cast significant doubt about the Group's ability to continue as a going concern. The consolidated financial statements have been prepared on a going concern basis, which assumes that the Group will continue in existence.

With all the above matters, management believes that the Group's ability to continue operating as a going concern depends on the fulfillment of the restructuring plan and its ability to generate sufficient cash flows to meet its maturing obligations and the terms and conditions of the restructuring plan, which will contribute to the positive improvement of the operations; and ultimately to attain profitability. As part of management's plan, the Group will continue to lease out its idle machinery and equipment to generate income. Further, on July 17, 2019, the BOD and Stockholders of the Parent Company approved the acquisition of shares of Steniel Mindanao Packaging Corporation (SMPC) through a share swap transaction wherein all shareholders of SMPC will exchange all their shares in SMPC for shares of the Parent Company. On the same date, the BOD and Stockholders also approved the conversion of loans from Greenkraft Corporation and Roxburgh Investments Limited into common shares in the Parent Company. To accommodate the transactions discussed above, the BOD and Stockholders approved the amendment of the Articles of Incorporation to increase the authorized capital stock from P1 billion, divided into one billion common shares to P2 billion, divided into two billion common shares with par value of P1 per share (Notes 12 and 19).

There are no known trends, events or uncertainties that will have a material impact on the Group's future operations except those that have already been disclosed in the foregoing.

2. Basis of Preparation

Statement of Compliance

The consolidated financial statements have been prepared in compliance with Philippine Financial Reporting Standards (PFRS). PFRS are based on International Financial Reporting Standards (IFRS) issued by the International Accounting Standards Board (IASB). PFRS, issued by the Philippine Financial Reporting Standards, consist of PFRS, Philippine Accounting Standards (PAS) and Philippine Interpretations.

The consolidated financial statements were approved and authorized for issuance by the BOD on July 15, 2020.

Basis of Measurement

The consolidated financial statements of the Group have been prepared on a historical cost basis except for investment in equity securities which are carried at fair value.

Functional and Presentation Currency

The consolidated financial statements are presented in Philippine peso, which is also the Group's functional currency. All financial information expressed in Philippine peso is rounded off to the nearest thousand peso, except when otherwise indicated.

Basis of Consolidation

The consolidated financial statements include the financial statements of the Parent Company and its subsidiaries.

Subsidiaries are entities controlled by the Group. In accordance with PFRS 10, Consolidated Financial Statements, the Group controls an entity when it is exposed to, or has the rights to, variable returns from its involvement with the entity and has the ability to affect those returns through its power over the entity. The financial statements of the subsidiaries are included in the consolidated financial statements from the date when the Group obtains control and continue to be consolidated until the date when such control ceases.

The consolidated financial statements are prepared for the same reporting period as the Parent Company, using uniform accounting policies for like transactions and other events in similar circumstances. Intergroup balances and transactions, including intergroup unrealized profits and losses, are eliminated in preparing the consolidated financial statements.

3. Summary of Significant Accounting Policies

The accounting policies set out below have been applied consistently to all periods presented in the consolidated financial statements, except for the changes in accounting policies as explained below.

Adoption of New and Amended Standards and Interpretation

The Philippine Financial Reporting Standards Council (FRSC) approved the adoption of a number of new and amended standards and interpretation as part of PFRS.

The Group has adopted the following new standards, amendments to standards and interpretations starting January 1, 2019 and accordingly, changed its accounting policies. Except as otherwise indicated, the adoption of the new and amended standards and interpretation did not have any significant impact on the consolidated financial statements.

PFRS 16, Leases, supersedes PAS 17, Leases, and the related Philippine Interpretations. The new standard introduces a single lease accounting model for lessees under which all major leases are recognized on-balance sheet, removing the lease classification test. Lease accounting for lessors essentially remains unchanged except for a number of details including the application of the new lease definition, new sale-and-leaseback guidance, new sub-lease guidance and new disclosure requirements. Practical expedients and targeted reliefs were introduced including an optional lessee exemption for short-term leases (leases with a term of 12 months or less) and low-value items, as well as the permission of portfolio-level accounting instead of applying the requirements to individual leases. New estimates and judgmental thresholds that affect the identification, classification and measurement of lease transactions, as well as requirements to reassess certain key estimates and judgments at each reporting date were also introduced.

The Group has adopted PFRS 16 using the modified retrospective approach, under which the cumulative effect of initial application is recognized in retained earnings as of January 1, 2019. Accordingly, the comparative information has not been restated and is presented, as previously reported, under PAS 17 and related interpretations.

The adoption of PFRS 16 has no significant impact on the consolidated financial statements since the Group is a lessor in its lease agreement.

Philippine Interpretation IFRIC 23, Uncertainty over Income Tax Treatments. The interpretation clarifies how to apply the recognition and measurement requirements in PAS 12, Income Taxes, when there is uncertainty over income tax treatments. Under the interpretation, whether the amounts recorded in the consolidated financial statements will differ to that in the tax return, and whether the uncertainty is disclosed or reflected in the measurement, depends on whether it is probable that the tax authority will accept the chosen tax treatment. If it is not probable that the tax authority will accept the chosen tax treatment, the uncertainty is reflected using the measure that provides the better prediction of the resolution of the uncertainty - either the most likely amount or the expected value.

The interpretation also requires the reassessment of judgments and estimates applied if facts and circumstances change - e.g., as a result of examination or action by tax authorities, following changes in tax rules or when a tax authority's right to challenge a treatment expires.

- Prepayment Features with Negative Compensation (Amendment to PFRS 9, Financial Instruments).
 - Prepayment Features with Negative Compensation. The amendment clarifies that a financial asset with a prepayment feature could be eligible for measurement at amortized cost or FVOCI irrespective of the event or circumstance that causes the early termination of the contract, which may be within or beyond the control of the parties, and a party may either pay or receive reasonable compensation for the early termination.
 - Modification of Financial Liabilities. The amendment to the Basis for Conclusions on PFRS 9 clarifies that the standard provide an adequate basis for an entity to account for modifications and exchanges of financial liabilities that do not result in derecognition and the treatment is consistent with the requirements for adjusting the gross carrying amount of a financial asset when a modification does not result in the derecognition of the financial asset i.e. the amortized cost of the modified financial liability is recalculated by discounting the modified contractual cash flows using the original effective interest rate and any adjustment is recognized in the consolidated statements of comprehensive income.
- Plan Amendment, Curtailment or Settlement (Amendments to PAS 19, Employee Benefits). The amendments clarify that on amendment, curtailment or settlement of a defined benefit plan, an entity now uses updated actuarial assumptions to determine its current service cost and net interest for the period. The effect of the asset ceiling is disregarded when calculating the gain or loss on any settlement of the plan and is dealt with separately in other comprehensive income.
- Annual Improvements to PFRS Cycles 2015 2017 contain changes to four standards to which the following are applicable to the Group:
 - Income Tax Consequences of Payments on Financial Instrument Classified as Equity (Amendments to PAS 12). The amendments clarify that all income tax consequences of dividends, including payments on financial instruments classified as equity, are recognized consistently with the transactions that generated the distributable profits - i.e., in profit or loss, other comprehensive income or equity.

Borrowing Costs Eligible for Capitalization (Amendments to PAS 23, Borrowing Costs). The amendments clarify that the general borrowings pool used to calculate eligible borrowing costs excludes borrowings that specifically finance qualifying assets that are still under development or construction.

Borrowings that were intended to specifically finance qualifying assets that are now ready for their intended use or sale, or any non-qualifying assets, are included in that general pool.

Amended Standards and Framework Issued But Not Yet Adopted

A number of amended standards and framework are effective for annual periods beginning after January 1, 2019 and have not been applied in preparing the consolidated financial statements. Unless otherwise indicated, none of these is expected to have a significant impact on the consolidated financial statements.

The Group will adopt the following amended standards and framework on the respective effective dates:

- Amendments to References to Conceptual Framework in PFRS sets out amendments to PFRS, their accompanying documents and PFRS practice statements to reflect the issuance of the revised Conceptual Framework for Financial Reporting in 2018 (2018 Conceptual Framework). The 2018 Conceptual Framework includes:
 - (a) a new chapter on measurement;
 - (b) guidance on reporting financial performance;
 - (c) improved definitions of an asset and a liability, and guidance supporting these definitions; and clarifications in important areas, such as the roles of stewardship, prudence and measurement uncertainty in financial reporting.

Some standards, their accompanying documents and PFRS practice statements contain references to, or quotations from, the International Accounting Standards Committee's Framework for the Preparation and Presentation of Financial Statements adopted by the IASB in 2001 or the Conceptual Framework for Financial Reporting issued in 2010. The amendments update some of those references and quotations so that they refer to the 2018 Conceptual Framework, and makes other amendments to clarify which version of the Conceptual Framework is referred to in particular documents.

The amendments are effective for annual periods beginning on or after January 1, 2020.

Definition of a Business (Amendments to PFRS 3, Business Combination). The amendments narrowed and clarified the definition of a business. The amendments also permit a simplified assessment of whether an acquired set of activities and assets is a group of assets rather than a business. The amendments: (a) confirmed that a business must include inputs and a process, and clarified that the process must be substantive and the inputs and process must together significantly contribute to creating outputs; (b) narrowed the definitions of a business by focusing the definition of outputs on goods and services provided to customers and other income from ordinary activities, rather than on providing dividends or other economic benefits directly to investors or lowering costs; and (c) added a test that makes it easier to conclude that a company has acquired a group of assets, rather than a business, if the value of the assets acquired is substantially all concentrated in a single asset or group of similar assets.

The amendments apply to business combinations and asset acquisitions in annual reporting periods beginning on or after January 1, 2020, with early application permitted.

Definition of Material (Amendments to PAS 1, Presentation of Financial Statements and PAS 8, Accounting Policies, Changes in Accounting Estimates and Errors). The amendments refine the definition of what is considered material. The amended definition of what is considered material states that such information is material if omitting, misstating or obscuring it could reasonably be expected to influence the decisions that the primary users of general purpose financial statements make on the basis of those financial statements, which provide financial information about a specific reporting entity. The amendments clarify the definition of what is considered material and its application by: (a) raising the threshold at which information becomes material by replacing the term 'could influence' with 'could reasonably be expected to influence'; (b) including the concept of 'obscuring information' alongside the concept of 'omitting' and 'misstating' information in the definition; (c) clarifying that the users to which the definition refers are the primary users of general purpose financial statements referred to in the Conceptual Framework; (d) clarifying the explanatory paragraphs accompanying the definition; and (e) aligning the wording of the definition of what is considered material across PFRS and other publications. The amendments are expected to help entities make better materiality judgments without substantively changing existing requirements.

The amendments apply prospectively for annual periods beginning on or after January 1, 2020, with early application permitted.

Deferral of the local implementation of Amendments to PFRS 10, Consolidated Financial Statements, and PAS 28 Investment in Associates: Sale or Contribution of Assets between an Investor and its Associate or Joint Venture

Sale or Contribution of Assets between an Investor and its Associate or Joint Venture (Amendments to PFRS 10 and PAS 28). The amendments address an inconsistency in the requirements in PFRS 10 and PAS 28 in dealing with the sale or contribution of assets between an investor and its associate or joint venture. The amendments require that a full gain or loss is recognized when a transaction involves a business (whether it is housed in a subsidiary or not).

A partial gain or loss is recognized when a transaction involves assets that do not constitute a business, even if these assets are housed in a subsidiary.

Originally, the amendments apply prospectively for annual periods beginning on or after January 1, 2016, with early adoption permitted. However, on January 13, 2016, the FRSC decided to postpone the effective date until the IASB has completed its broader review of the research project on equity accounting that may result in the simplification of accounting for such transactions and of other aspects of accounting for associates and joint ventures.

Current versus Noncurrent Classification

The Group presents assets and liabilities in the consolidated statements of financial position based on current and noncurrent classification. An asset is current when it is: (a) expected to be realized or intended to be sold or consumed in the normal operating cycle; (b) held primarily for the purpose of trading; (c) expected to be realized within 12 months after the reporting period; or (d) cash or cash equivalent unless restricted from being exchanged or used to settle a liability for at least 12 months after the reporting period.

A liability is current when: (a) it is expected to be settled in the normal operating cycle; (b) it is held primarily for trading; (c) it is due to be settled within 12 months after the reporting period; or (d) there is no unconditional right to defer the settlement of the liability for at least 12 months after the reporting period.

The Group classifies all other assets and liabilities as noncurrent. Deferred tax assets and liabilities are classified as noncurrent.

Financial Instruments

Recognition and Initial Measurement. A financial instrument is any contract that gives rise to a financial asset of one entity and a financial liability or equity instrument of another entity.

The Group recognizes a financial asset or a financial liability in the consolidated statements of financial position when it becomes a party to the contractual provisions of the instrument.

A financial asset (unless a receivable without significant financing component) or financial liability is initially measured at the fair value of the consideration given or received. The initial measurement of financial instruments, except for those designated as at fair value through profit or loss (FVPL), includes transaction costs. A receivable without a significant financing component is initially measured at the transaction price.

Financial Assets

The Group classifies its financial assets, at initial recognition, and subsequently measured at amortized cost, fair value through other comprehensive income (FVOCI) and FVPL. The classification depends on the contractual cash flow characteristics of the financial assets and the business model of the Group for managing the financial assets.

Subsequent to initial recognition, financial assets are not reclassified unless the Group changes the business model for managing financial assets. All affected financial assets are reclassified on the first day of the reporting period following the change in the business model.

The business model refers to how the Group manages the financial assets in order to generate cash flows. The business model determines whether cash flows will result from collecting contractual cash flows, selling the financial assets, or both.

The Group considers the following information in assessing the objective of the business model in which a financial asset is held at a portfolio level, which reflects the way the business is managed and information is provided to management:

- the stated policies and objectives for the portfolio and the operation of those policies in practice;
- how the performance of the portfolio is evaluated and reported to the Group's management;
- the risks that affect the performance of the business model (and the financial assets held within that business model) and how those risks are managed;
- how employees of the business are compensated; and
- the frequency, volume and timing of sales of financial assets in prior periods, the reasons for such sales and expectations about future sales activity.

The Group considers the contractual terms of the instrument in assessing whether the contractual cash flows are solely payments of principal and interest. For purposes of this assessment, "Principal" is defined as the fair value of the financial asset on initial recognition. "Interest" account is defined as consideration for the time value of money and for the credit risk associated with the principal amount outstanding during a particular period of time for other basic lending risks and costs (e.g. liquidity risk and administrative costs), as well as profit margin. The assessment includes whether the financial asset contains a contractual term that could change the timing or amount of contractual cash flows such that it would not meet this condition. The Group considers the following in making the assessment:

- contingent events that would change the amount or timing of cash flows;
- terms that may adjust the contractual coupon rate, including variable rate features;
- prepayment and extension features; and
- terms that limit the Group's claim to cash flows from specified assets.

A prepayment feature is consistent with the solely payments of principal and interest criterion if the prepayment amount substantially represents unpaid amounts of principal and interest on the principal amount outstanding, which may include reasonable additional compensation for early termination of the contract. Additionally, for a financial asset acquired at a discount or premium to its contractual par amount, a feature that permits or requires prepayment at an amount that substantially represents the contractual par amount plus accrued (but unpaid) contractual interest (which may also include reasonable additional compensation for early termination) is treated as consistent with this criterion if the fair value of the prepayment feature is insignificant at initial recognition.

For purposes of subsequent measurement, financial assets are classified in the following categories: financial assets at amortized cost, financial assets at FVOCI (with or without recycling of cumulative gains and losses) and financial assets at FVPL.

Financial Assets at Amortized Cost. A financial asset is measured at amortized cost if it meets both of the following conditions and is not designated as at FVPL:

- it is held within a business model with the objective of holding financial assets to collect contractual cash flows; and
- its contractual terms give rise on specified dates to cash flows that are solely payments of principal and interest on the principal amount outstanding.

Financial assets at amortized cost are subsequently measured using the effective interest method and are subject to impairment. Gains and losses are recognized in profit or loss when the financial asset is derecognized, modified or impaired.

The Group's cash in banks and receivables are included under this category.

Cash in banks are stated at face value.

Financial Assets at FVOCI. Investment in debt instruments is measured at FVOCI if it meets both of the following conditions and is not designated as at FVPL:

- it is held within a business model whose objective is achieved by both collecting contractual cash flows and selling the financial assets; and
- its contractual terms give rise on specified dates to cash flows that are solely payments of principal and interest on the principal amount outstanding.

At initial recognition of an investment in equity instrument that is not held for trading, the Group may irrevocably elect to present subsequent changes in the fair value in other comprehensive income. This election is made on an instrument-by-instrument basis.

Financial assets at FVOCI are subsequently measured at fair value. Changes in fair value are recognized in other comprehensive income.

Interest income calculated using the effective interest method, foreign exchange gains and losses and impairment on investment in equity instruments are recognized in profit or loss. When investment in debt instruments at FVOCI is derecognized, the related accumulated gains or losses previously reported in the consolidated statements of changes in equity are transferred to and recognized in profit or loss.

Dividends earned on holding an investment in equity instrument are recognized as dividend income in the consolidated statements of comprehensive income when the right to receive the payment has been established, unless the dividend clearly represents a recovery of the part of the cost of the investment.

When investment in equity instruments at FVOCI is derecognized, the related accumulated gains or losses previously reported in the consolidated statements of changes in equity are never reclassified to profit or loss.

The Group's investments in equity instruments are classified under this category.

Financial Liabilities

The Group classifies its financial liabilities, at initial recognition, in the following categories: financial liabilities at FVPL and other financial liabilities. The Group determines the classification of its financial liabilities at initial recognition. All financial liabilities are recognized initially at fair value and, in the case of loans and borrowings, net of directly attributable transaction costs.

Other Financial Liabilities. This category pertains to financial liabilities that are not designated or classified as at FVPL. After initial measurement, other financial liabilities are carried at amortized cost using the effective interest method. Amortized cost is calculated by taking into account any premium or discount and any directly attributable transaction costs that are considered an integral part of the effective interest rate of the liability. The effective interest rate amortization is included in "Interest expense" account in the consolidated statements of comprehensive income. Gains and losses are recognized in the consolidated statements of comprehensive income when the liabilities are derecognized as well as through the amortization process.

Debt issue costs are considered as an adjustment to the effective yield of the related debt and are deferred and amortized using the effective interest method. When a loan is paid, the related unamortized debt issue costs at the date of repayment are recognized in the consolidated statements of comprehensive income.

The Group's trade payables and other current liabilities, amounts owed to related parties and borrowings are included under this category.

Derecognition of Financial Assets and Financial Liabilities

Financial Assets. A financial asset (or, where applicable, a part of a financial asset or part of a group of similar financial assets) is primarily derecognized when:

- the rights to receive cash flows from the asset have expired; or
- the Group has transferred its rights to receive cash flows from the asset or has assumed an obligation to pay them in full without material delay to a third party under a "pass-through" arrangement; and either: (a) has transferred substantially all the risks and rewards of the asset; or (b) has neither transferred nor retained substantially all the risks and rewards of the asset, but has transferred control of the asset.

When the Group has transferred its rights to receive cash flows from an asset or has entered into a pass-through arrangement, it evaluates if and to what extent it has retained the risks and rewards of ownership. When it has neither transferred nor retained substantially all the risks and rewards of the asset nor transferred control of the asset, the Group continues to recognize the transferred asset to the extent of the Group's continuing involvement. In that case, the Group also recognizes the associated liability. The transferred asset and the associated liability are measured on the basis that reflects the rights and obligations that the Group has retained.

Continuing involvement that takes the form of a guarantee over the transferred asset is measured at the lower of the original carrying amount of the asset and the maximum amount of consideration that the Group is required to repay.

Financial Liabilities. A financial liability is derecognized when the obligation under the liability is discharged or cancelled, or has expired. When an existing financial liability is replaced by another from the same lender on substantially different terms, or the terms of an existing liability are substantially modified, such an exchange or modification is treated as a derecognition of the original liability and the recognition of a new liability. The difference in the respective carrying amounts is recognized in the consolidated statements of comprehensive income.

Impairment of Financial Assets

The Group recognizes allowance for expected credit loss (ECL) on financial assets at amortized cost.

ECLs are probability-weighted estimates of credit losses. Credit losses are measured as the present value of all cash shortfalls (i.e., the difference between the cash flows due to the Group in accordance with the contract and the cash flows that the Group expects to receive), discounted at the effective interest rate of the financial asset, and reflects reasonable and supportable information that is available without undue cost or effort about past events, current conditions and forecasts of future economic conditions.

The Group recognizes an allowance for impairment based on either 12-month or lifetime ECLs, depending on whether there has been a significant increase in credit risk since initial recognition.

When determining whether the credit risk of a financial asset has increased significantly since initial recognition and when estimating ECLs, the Group considers reasonable and supportable information that is relevant and available without undue cost or effort. This includes both quantitative and qualitative information and analysis, based on the Group's historical experience and informed credit assessment and including forward-looking information.

The Group recognizes lifetime ECLs for receivables that do not contain significant financing component. The Group uses provision matrix that is based on the Group's historical credit loss experience, adjusted for forward-looking factors specific to the borrowers and the economic environment.

At each reporting date, the Group assesses whether these financial assets at amortized cost are credit-impaired. A financial asset is credit-impaired when one or more events that have a detrimental impact on the estimated future cash flows of the financial asset have occurred. Evidence that a financial asset is credit-impaired include observable data about the following events:

- (a) significant financial difficulty of the issuer or the borrower;
- (b) a breach of contract, such as a default or past due event;
- (c) the restructuring of financial asset by the Group on terms that the Group would not consider otherwise;
- (d) it is becoming probable that the borrower will enter bankruptcy or other financial reorganization; or
- (e) the disappearance of an active market for that financial asset because of financial difficulties.

The Group considers a financial asset to be in default when a counterparty fails to pay its contractual obligations, or there is a breach of other contractual terms, such as covenants.

The Group directly reduces the gross carrying amount of a financial asset when there is no reasonable expectation of recovering the contractual cash flows on a financial asset, either partially or in full. This is generally the case when the Group determines that the borrower does not have assets or sources of income that could generate sufficient cash flows to repay the amounts subject to the write-off. However, financial assets that are written off could still be subject to enforcement activities in order to comply with the Group's procedures for recovery of amounts due.

The ECLs on financial assets at amortized cost are recognized as allowance for impairment losses against the gross carrying amount of the financial asset, with the resulting impairment losses (or reversals) recognized in the consolidated statements of comprehensive income. The ECLs on investments in debt instruments at FVOCI are recognized as accumulated impairment losses, with the resulting impairment losses (or reversals) recognized in the consolidated statements of comprehensive income.

Classification of Financial Instruments between Liability and Equity

Financial instruments are classified as liability or equity in accordance with the substance of the contractual arrangement. Interest, dividends, gains and losses relating to a financial instrument or a component that is a financial liability, are reported as expense or income. Distributions to holders of financial instruments classified as equity are charged directly to equity, net of any related income tax benefits.

A financial instrument is classified as liability if it provides for a contractual obligation to:

- deliver cash or another financial asset to another entity;
- exchange financial assets or financial liabilities with another entity under conditions that are potentially unfavorable to the Group; or
- satisfy the obligation other than by the exchange of a fixed amount of cash or another financial asset for a fixed number of own equity shares.

If the Group does not have an unconditional right to avoid delivering cash or another financial asset to settle its contractual obligation, the obligation meets the definition of a financial liability.

The components of issued financial instruments that contain both liability and equity elements are accounted for separately, with the equity component being assigned the residual amount after deducting from the instrument as a whole or in part, the amount separately determined as the fair value of the liability component on the date of issue.

Offsetting Financial Instruments

Financial assets and financial liabilities are offset and the net amount is reported in the consolidated statements of financial position if, and only if, there is a currently enforceable legal right to offset the recognized amounts and there is an intention to settle on a net basis, or to realize the assets and settle the liabilities simultaneously.

Prepaid Expenses and Other Current Assets

This account comprises of prepayments, creditable withholding taxes (CWT) and input taxes. Prepayments are expenses paid in advance and recorded as assets before they are utilized. Prepayments that are expected to be realized for no more than 12 months after the reporting period are classified as current assets; otherwise these are classified as other noncurrent asset.

CWT pertains to the amount withheld by suppliers which can be applied against income tax due. It is carried at face value less allowance for unrecoverable tax credits. The Group maintains an allowance for the amount which can no longer be claimed or applied against income tax due.

Property and Equipment

Property and equipment are recorded at cost less accumulated depreciation, and impairment losses, if any.

The initial cost of property and equipment consists of its purchase, including import duties taxes and any directly attributable costs of bringing the asset to its working condition and location for its intended use.

Subsequent costs are included in the asset's carrying amount or recognized as a separate asset, as appropriate, only when it is probable that future economic benefits associated with the item will flow to the Group and the cost of the item can be measured reliably. The carrying amount of the replaced part is derecognized. All other repairs and maintenance costs are charged to profit or loss during the period in which these are incurred.

Major renovations are depreciated over the remaining useful life of the related asset or to the date of the next major renovation, whichever is sooner.

Depreciation, which commences when the assets are available for their intended use, is calculated using the straight-line method over its estimated useful life as follows:

	Number of Years
Machinery and equipment	3 - 10
Computer equipment	3 - 5

The asset's residual values, estimated useful lives and depreciation method are reviewed periodically, and adjusted if appropriate, at each reporting date to ensure that method and period of depreciation and are consistent with the expected pattern of economic benefits from items of property and equipment.

The carrying amounts of property and equipment are reviewed for impairment when events or changes in circumstances indicate that the carrying amounts may not be recoverable.

Fully depreciated assets are retained in the accounts until they are no longer in use.

An item of property, and equipment is derecognized when either it has been disposed of or when it is permanently withdrawn from use and no future economic benefits are expected from its use or disposal. Any gain or loss arising from the retirement and disposal of an item of property, and equipment (calculated as the difference between the net disposal proceeds and the carrying amount of the asset) is recognized in the consolidated statements of comprehensive income in the period of retirement and disposal.

Asset Held-for-Sale

Assets are classified as assets held-for-sale and stated at the lower of carrying amount and fair value less costs to sell if their carrying amount is recovered primarily through a sale transaction rather than continuing use. When the sale is expected to occur beyond one year, the entity shall measure the costs to sell at their present value. Any increase in the present value of the cost to sell that arises from the passage of time shall be presented as part of the operating expenses in profit or loss.

An impairment loss is recognized for any initial or subsequent write-down of the asset to fair value less costs to sell. The Group recognizes a gain for any subsequent increase in fair value less costs to sell of an asset, not in excess of the cumulative impairment loss that has been recognized.

Once classified as held-for-sale, property and equipment are no longer amortized or depreciated and any equity-accounted investee is no longer equity accounted.

When changes to the plan of sale are made and the Group ceases to classify the asset as held-for-sale, the Group remeasures the asset at the lower of its carrying amount before the asset was classified as held-for-sale, adjusted for any depreciation, amortization or revaluation that would have been recognized had the asset not been classified as held-for-sale, and its recoverable amount at the date of the subsequent decision not to sell. Gain or loss recognized on measurement of a non-current asset classified as held-for-sale is presented under the operating income (expense) in the consolidated statements of comprehensive income.

An item of asset held-for-sale is derecognized when either it has been disposed of or when it is permanently withdrawn from use and no future economic benefits are expected from its use or disposal. Any gain or loss arising on the retirement and disposal of an item of asset held-for-sale (calculated as the difference between the net disposal proceeds and the carrying amount of the asset) is included in profit or loss in the period of retirement or disposal.

Impairment of Nonfinancial Assets

The carrying amounts of prepaid expenses and other current assets, asset held-forsale and property and equipment, are reviewed for impairment when events or changes in circumstances indicate that the carrying amount may not be recoverable. If any such indication exists, and if the carrying amount exceeds the estimated recoverable amount, the assets or cash-generating units are written down to their recoverable amounts. The recoverable amount of the asset is the greater of fair value less costs to sell and value in use. The fair value less costs to sell is the amount obtainable from the sale of an asset in an arm's length transaction between knowledgeable, willing parties, less costs of disposal. In assessing value in use, the estimated future cash flows are discounted to their present value using a pre-tax discount rate that reflects current market assessments of the time value of money and the risks specific to the asset. For an asset that does not generate largely independent cash inflows, the recoverable amount is determined for the cashgenerating unit to which the asset belongs. Impairment losses are recognized in profit or loss in those expense categories consistent with the function of the impaired asset.

An assessment is made at each reporting date as to whether there is any indication that previously recognized impairment losses may no longer exist or may have decreased. If such indication exists, the recoverable amount is estimated. A previously recognized impairment loss is reversed only if there has been a change in the estimates used to determine the asset's recoverable amount since the last impairment loss was recognized. If that is the case, the carrying amount of the asset is increased to its recoverable amount. That increased amount cannot exceed the carrying amount that would have been determined, net of depreciation, had no impairment loss been recognized for the asset in prior years. Such reversal is recognized in profit or loss. After such reversal, the depreciation charge is adjusted in future periods to allocate the asset's revised carrying amount, less any residual value, on a systematic basis over its remaining useful life.

Fair Value Measurements

Fair value is the price that would be received to sell an asset or paid to transfer a liability in an orderly transaction between market participants at the measurement date. The fair value measurement is based on the presumption that the transaction to sell the asset or transfer the liability takes place either: (a) in the principal market for the asset or liability; or (b) in the absence of a principal market, in the most advantageous market for the asset or liability.

The principal or most advantageous market must be accessible to the Group.

The fair value of an asset or liability is measured using the assumptions that market participants would use when pricing the asset or liability, assuming that market participants act in their economic best interest.

The Group uses valuation techniques that are appropriate in the circumstances and for which sufficient data are available to measure fair value, maximizing the use of relevant observable inputs and minimizing the use of unobservable inputs.

All assets and liabilities for which fair value is measured or disclosed in the consolidated financial statements are categorized within the fair value hierarchy, described as follows, based on the lowest level input that is significant to the fair value measurement as a whole:

- Level 1: quoted prices (unadjusted) in active markets for identical assets or liabilities;
- Level 2: inputs other than quoted prices included within Level 1 that are observable for the asset or liability, either directly or indirectly; and
- Level 3: inputs for the asset or liability that are not based on observable market data.

For assets and liabilities that are recognized in the consolidated financial statements on a recurring basis, the Group determines whether transfers have occurred between levels in the hierarchy by re-assessing the categorization at the end of each reporting period.

For purposes of fair value disclosures, the Group has determined classes of assets and liabilities on the basis of the nature, characteristics and risks of the asset or liability and the level of the fair value hierarchy.

Retirement Benefits

Republic Act (RA) 7641 "Philippine Retirement Law" requires the Group to pay a minimum retirement benefits to employees who retire after reaching the mandatory age of 65 years old or optional retirement age of 60 years old with at least five (5) years of service to the Group.

Management determined that the present value of the obligation arising from RA 7641 is not material to the consolidated financial statements.

Capital Stock

Capital stock consists of common shares and is classified as equity. Incremental costs directly attributable to the issuance of common shares are recognized as a deduction from equity, net of any tax effects.

Additional Paid-in Capital

Additional paid-in capital represents the excess of consideration received over the par value of capital stock.

Retained Earnings (Deficit)

Retained earnings (deficit) represent the accumulated net income or losses, net of any dividend distributions and other capital adjustments.

Revenue Recognition

The Group recognizes revenue from contract with customers when control of the goods or services are transferred to the customer at an amount that reflects the consideration to which the expects to be entitled in exchange for these goods or services, excluding amounts collected on behalf of third parties.

The following specific recognition criteria must also be met before revenue is recognized:

Rent Income

Rent income from operating leases are recognized in profit or loss on a straight-line basis over the term of the lease agreement. Lease incentives granted are recognized as an integral part of the total rent income over the term of the lease.

Dividend Income

Dividend income is recognized when the right to receive the payment is established.

Interest Income

Interest income is recognized as the interest accrues, taking into account the effective yield on the asset.

Other Income

Other Income is recognized when earned.

Cost and Expenses

Costs and expenses are decreases in economic benefits during the reporting period in the form of outflows or decrease of assets or incurrence of liabilities that result in decrease in equity, other than those relating to distributions to equity participants. Expense are recognized when incurred.

Borrowing Costs

Borrowing costs directly attributable to the acquisition or construction of an asset that necessarily takes a substantial period of time to get ready for its intended use are capitalized as part of the cost of the respective assets. All other borrowing costs are expensed in the period they occur.

Leases

Policy Applicable from January 1, 2019

At inception of a contract, the Group assesses whether a contract is, or contains, a lease. A contract is, or contains, a lease if the contract conveys the right to control the use of an identified asset for a period of time in exchange for consideration. To assess whether a contract conveys the right to control the use of an identified asset for a period of time, the Group assesses whether, throughout the period of use:

- the Group has the right to obtain substantially all the economic benefits from use of the identified asset, and
- the Group has the right to direct the use of the identified asset.

Group as Lessor

The Group determines at lease inception whether each lease is a finance lease or an operating lease.

To classify each lease, the Group makes an overall assessment of whether the lease transfers substantially all of the risks and rewards incidental to ownership of the underlying asset. If this is the case, the lease is classified as a finance lease; if not, it is classified as an operating lease. As part of the assessment, the Group considers certain indicators such as whether the lease is for the major part of the economic life of the asset.

When the Group is an intermediate lessor, it accounts for the head lease and the sublease separately. It assesses the lease classification of a sublease with reference to the right-of-use asset arising from the head lease. If a head lease is a short-term lease to which the Group applies the recognition exemption, it classifies the sublease as an operating lease.

If an arrangement contains lease and non-lease components, the Group applies PFRS 15, Revenue from Contracts with Customers to allocate the consideration in the contract.

The Group recognizes lease payments received under operating leases as rent income on a straight-line basis over the lease term.

Policy Applicable before January 1, 2019

The determination of whether an arrangement is, or contains, a lease is based on the substance of the arrangement and requires an assessment of whether the fulfillment of the arrangement is dependent on the use of a specific asset or assets and the arrangement conveys a right to use the asset. A reassessment is made after the inception of the lease only if one of the following applies:

- (a) there is a change in contractual terms, other than a renewal or extension of the arrangement;
- (b) a renewal option is exercised or an extension is granted, unless the term of the renewal or extension was initially included in the lease term;
- (c) there is a change in the determination of whether fulfillment is dependent on a specific asset; or
- (d) there is a substantial change to the asset.

Where a reassessment is made, lease accounting shall commence or cease from the date when the change in circumstances gives rise to the reassessment for scenarios (a), (c) or (d), and at the date of renewal or extension period for scenario (b) above.

Operating Lease

Group as Lessor. Leases where the Group does not transfer substantially all the risks and rewards of ownership of the assets are classified as operating leases. Rent income from operating leases is recognized as income on a straight-line basis over the lease term. Initial direct costs incurred in negotiating an operating lease are added to the carrying amount of the leased asset and recognized as an expense over the lease term on the same basis as rent income. Contingent rents are recognized as income in the period in which they are earned.

Basic and Diluted Earnings Per Share (EPS)

Basic EPS is computed by dividing the net income for the period attributable to equity holders of the Parent Company by the weighted-average number of issued and outstanding common shares during the period.

For the purpose of computing diluted EPS, the net income for the period attributable to equity holders of the Parent Company and the weighted-average number of issued and outstanding common shares are adjusted for the effects of all potential dilutive instruments

Foreign Currency Transactions and Translation

Transactions and Balances

Foreign currency transactions are translated into the functional currency using the exchange rates prevailing at the dates of the transactions. Foreign exchange gains and losses resulting from the settlement of such transactions and from the translation at year-end exchange rate of outstanding monetary assets and liabilities denominated in foreign currencies are recognized in profit or loss under other expenses/income.

Taxes

Income tax expense for the year is composed of current and deferred tax. Income tax expense is recognized in profit or loss except to the extent that it relates to items recognized directly in equity or other comprehensive income, in which case it is recognized in equity or other comprehensive income. The Group periodically evaluates positions taken in the tax returns with respect to situations in which applicable tax regulations are subject to interpretations and establishes provisions where appropriate.

Current tax is the expected tax payable on the taxable income for the year, using tax rates enacted or substantively enacted at the reporting date, and any adjustment to tax payable in respect of previous years.

Deferred tax is recognized using the liability method in respect of temporary differences between the carrying amounts of assets and liabilities for financial reporting purposes and the amounts used for taxation purposes.

Deferred tax liabilities are recognized for all taxable temporary differences, except:

- where the deferred tax liability arises from the initial recognition of goodwill or of an asset or liability in a transaction that is not a business combination and, at the time of the transaction, affects neither the accounting profit nor taxable profit or loss; and
- with respect to taxable temporary differences associated with investments in subsidiaries, associates and interests in joint ventures, where the timing of the reversal of the temporary differences can be controlled and it is probable that the temporary differences will not reverse in the foreseeable future.

Deferred tax assets are recognized for all deductible temporary differences, carryforward benefits of unused tax credits - Minimum Corporate Income Tax (MCIT) and unused tax losses - Net Operating Loss Carry Over (NOLCO), to the extent that it is probable that taxable profit will be available against which the deductible temporary differences, and the carryforward benefits of MCIT and NOLCO can be utilized, except:

 where the deferred tax asset relating to the deductible temporary difference arises from the initial recognition of an asset or liability in a transaction that is not a business combination and, at the time of the transaction, affects neither the accounting profit nor taxable profit or loss; and with respect to deductible temporary differences associated with investments in shares of stock of subsidiaries, associates and interests in joint ventures, deferred tax assets are recognized only to the extent that it is probable that the temporary differences will reverse in the foreseeable future and taxable profit will be available against which the temporary differences can be utilized.

The carrying amount of deferred tax assets is reviewed at each reporting date and reduced to the extent that it is no longer probable that sufficient taxable profit will be available to allow all or part of the deferred tax asset to be utilized. Unrecognized deferred tax assets are reassessed at each reporting date and are recognized to the extent that it has become probable that future taxable profit will allow the deferred tax asset to be recover.

The measurement of deferred tax reflects the tax consequences that would follow the manner in which the Group expects, at the end of the reporting period, to recover or settle the carrying amount of its assets and liabilities.

Deferred tax assets and liabilities are offset, if a legally enforceable right exists to set off current tax assets against current tax liabilities and the deferred taxes relate to the same taxable entity and the same taxation authority.

Deferred tax assets and liabilities are measured at the tax rates that are expected to apply in the year when the asset is realized or the liability is settled, based on tax rates (and tax laws) that have been enacted or substantively enacted at the reporting date.

Value-added Tax (VAT). Revenues, expenses and assets are recognized net of the amount of VAT, except:

- where the tax incurred on a purchase of assets or services is not recoverable from the taxation authority, in which case the tax is recognized as part of the cost of acquisition of the asset or as part of the expense item as applicable; and
- receivables and payables that are stated with the amount of tax included.

The net amount of tax recoverable from, or payable to, the taxation authority is included as part of "Prepaid expenses and other current assets" or "Trade payables and other current liabilities" accounts in the consolidated statements of financial position.

Related Party Transactions

Parties are considered to be related if one party has the ability, directly or indirectly, to control the other party or exercise significant influence over the other party in making financial and operating decisions. Parties are also considered to be related if they are subject to common control and significant influence. Related parties may be individuals or corporate entities.

Operating Segments

The Group's operating segments are organized and managed separately according to the nature of the products and services provided, with each segment representing a strategic business unit that offers different products and serves different markets.

The only reporting subsidiary of STN is SCPC. As such, SCPC is the sole operating company of the Group and is primarily engaged in the manufacturing, processing and selling of all kinds of paper products, paper board and corrugated carton containers, and lease of properties. The other components of the Group, STN and TPC has ceased operations in 2006 and 2008, respectively. TPC has merged with SCPC in 2018.

Hence, SCPC represents the only reportable segment of the Group. Operations of SCPC was limited only to leasing of properties in 2019 and 2018.

Provisions

Provisions are recognized when: (a) the Group has a present obligation (legal or constructive) as a result of past events; (b) it is probable (i.e., more likely than not) that an outflow of resources embodying economic benefits will be required to settle the obligation; and (c) a reliable estimate of the amount of the obligation can be made. Where some or all of the expenditure required to settle a provision is expected to be reimbursed by another party, the reimbursement is recognized as a separate asset only when it is virtually certain that reimbursement will be received. The amount recognized for the reimbursement shall not exceed the amount of the provision. Provisions are reviewed at each reporting date and adjusted to reflect the current best estimate.

If the effect of the time value of money is material, provisions are determined by discounting the expected future cash flows at a pre-tax rate that reflects current market assessment of the time value of money and the risks specific to the liability. Where discounting is used, the increase in the provision due to the passage of time is recognized as interest expense.

Contingencies

Contingent liabilities are not recognized in the consolidated financial statements but are disclosed in the notes to the consolidated financial statements unless the possibility of an outflow of resources embodying economic benefits is remote. Contingent assets are not recognized in the consolidated financial statements but are disclosed in the notes to the consolidated financial statements when an inflow of economic benefits is probable.

Events After the Reporting Date

Post year-end events that provide additional information about the Group's position at the reporting date (adjusting events) are recognized in the consolidated financial statements. Post year-end events that are not adjusting events are disclosed in the notes to the consolidated financial statements when material.

4. Management's Use of Judgments, Estimates and Assumptions

The preparation of the consolidated financial statements in accordance with PFRS requires management to make judgments, estimates and assumptions that affect the application of accounting policies and the amounts of assets, liabilities, income and expenses reported in the consolidated financial statements at the reporting date. However, uncertainty about these judgments, estimates and assumptions could result in an outcome that could require a material adjustment to the carrying amount of the affected asset or liability in the future.

Judgments and estimates are continually evaluated and are based on historical experience and other factors, including expectations of future events that are believed to be reasonable under the circumstances. Revisions are recognized in the period in which the judgments and estimates are revised and in any future period affected.

Judgments

In the process of applying the accounting policies, management has made the following judgments, apart from those involving estimations, which have the most significant effect on the amounts recognized in the consolidated financial statements:

Operating Lease Commitments - Group as Lessor

The Group has entered into an operating lease agreement as a lessor. The Group had determined that it retains all the significant risks and rewards of ownership of the properties leased out on the operating lease.

Rent income recognized in profit or loss amounted to P60.000 million, P36.000 million and P60.771 million in 2019, 2018 and 2017, respectively (Note 13 and 14).

Classification of Financial Instruments

The Group exercises judgments in classifying financial instrument, or its component parts, on initial recognition as a financial asset, a financial liability, or an equity instrument in accordance with the substance of the contractual arrangement and the definitions of a financial asset, a financial liability or an equity instrument. The substance of a financial instrument, rather than its legal form, governs its classification in the consolidated statements of financial position.

The Group uses its judgment in determining the classification of financial assets based on its business model in which assets are managed and their cash flow characteristics. The classification and fair values of financial assets and financial liabilities are presented in Note 20.

Business Model. The Group makes an assessment of the objective of the business model in which a financial asset is held at a portfolio level because this best reflects the way the business is managed, and information is provided to the management. The information considered includes:

- the stated policies and objectives for the portfolio and the operation of those policies in practice. These include whether management's strategy focuses on earning contractual interest income, maintaining a particular interest rate profile, matching the duration of the financial assets to the duration of any related liabilities or expected cash outflows or realizing cash flows through the sale of the assets;
- how the performance of the portfolio is evaluated and reported to the Group's management;
- the risks that affect the performance of the business model (and the financial assets held within that business model) and how those risks are managed;
- how managers of the business are compensated e.g. whether compensation is based on the fair value of the assets managed or the contractual cash flows collected; and
- the frequency, volume and timing of sales of financial assets in prior periods, the reasons for such sales and expectations about future salary activity.

Cash Flow Characteristics - Payments of Principal and Interest. For the purposes of this assessment, "principal" is defined as the fair value of the financial asset on initial recognition. "Interest" is defined as consideration for the time value of money and for the credit risk associated with the principal amount outstanding during a particular period of time and for other basis lending risks and costs (e.g. liquidity risk and administrative costs), as well as profit margin.

In assessing whether the contractual cash flows are solely payments of principal and interest, the Group considers contractual terms of the instrument. This includes assessing whether the financial asset contains a contractual term that could change the timing or amount of the contractual cash flows such that it would not meet these conditions. In making this assessment, the Group considers:

- contingent events that would change the amount or timing of cash flows;
- terms that may adjust the contractual coupon rate, including variable rate features;
- prepayment and extension features; and
- terms that limit the Group's claim to cash flows from specified assets (e.g. non-recourse features).

The Group determines that the business model for financial assets at amortized cost is held to collect contractual cash flows and meets the solely principal and interest criterion as at December 31, 2019 and 2018.

Measurement of Fair Values

A number of the Group's accounting policies and disclosures require the measurement of fair values, for both financial and non-financial assets and liabilities.

The Group uses market observable data when measuring the fair value of an asset or liability. Fair values are categorized into different levels in a fair value hierarchy based on the inputs used in the valuation techniques (Note 3).

If the inputs used to measure the fair value of an asset or a liability might be categorized in different levels of the fair value hierarchy, then the fair value measurement is categorized in its entirety in the same level of the fair value hierarchy based on the lowest level input that is significant to the entire measurement.

The Group recognizes transfers between levels of the fair value hierarchy at the end of the reporting period during which the change has occurred.

The fair values of the Group's financial instruments are disclosed in Note 20.

Goina Concern

Management prepares the Group's consolidated financial statements on a going concern basis, which contemplates the realization of assets and settlement of liabilities in the normal course of business. The management plans to continue the Group as a going concern are discussed in Note 1.

Estimates and Assumptions

The key estimates and assumptions used in the consolidated financial statements are based upon management's evaluation of relevant facts and circumstances as of the date of the consolidated financial statements. Actual results could differ from such estimates.

Assessment for ECL on Receivables. The Group, applying the simplified approach in the computation of ECL, initially uses a provision matrix based on historical default rates for trade and other receivables. The Group also uses appropriate groupings if its historical credit loss experience show significantly different loss patterns for different customer segments. The Group then adjusts the historical credit loss experience with forward-looking information on the basis of current observable data affecting each customer segment to reflect the effects of current and forecasted economic conditions.

The Group adjusts historical default rates to forward-looking default rate by determining the closely related economic factor affecting each customer segment. The Group regularly reviews the methodology and assumptions used for estimating ECL to reduce any differences between estimates and actual credit loss experience. The determination of the relationship between historical default rates and forecasted economic conditions is a significant accounting estimate.

The Group has assessed that the forward-looking default rate component of its ECL on receivables are not material because substantial amount of receivables has been collected. Moreover, based on management's assessment, current conditions and forward-looking information does not indicate a significant increase in credit risk exposure of the Group from its receivables.

Allowance for impairment losses on receivables amounted to P35.480 million as at December 31, 2019 and 2018. The carrying amount of receivables amounted to P63.462 million and P19.368 million as at December 31, 2019 and 2018, respectively (Note 6).

Assessment for ECL on Other Financial Assets at Amortized Cost. The Group determines the allowance for ECL using general approach based on the probability-weighted estimate of the present value of all cash shortfalls over the expected life of financial assets at amortized cost. ECL is provided for credit losses that result from possible default events within the next 12-months unless there has been a significant increase in credit risk since initial recognition in which case ECL is provided based on lifetime ECL.

When determining if there has been a significant increase in credit risk, the Group considers reasonable and supportable information that is available without undue cost or effort and that is relevant for the particular financial instrument being assessed such as, but not limited to, the following factors:

- Actual or expected external and internal credit rating downgrade;
- Existing or forecasted adverse changes in business, financial or economic conditions; and
- Actual or expected significant adverse changes in the operating results of the borrower.

The Group also considers financial assets at day one to be the latest point at which lifetime ECL should be recognized unless it can demonstrate that this does not represent a significant risk in credit risk such as when non-payment was an administrative oversight rather than resulting from financial difficulty of the borrower.

The Group has assessed that the ECL on other financial assets at amortized cost is not material because the transactions with respect to these financial assets were entered into by the Group only with reputable banks. Accordingly, no additional provision for ECL on other financial assets at amortized cost was recognized in 2019 and 2018. The carrying amounts of other financial assets at amortized cost amounted to P13.025 million and P4.316 million as at December 31, 2019 and 2018, respectively (Notes 5 and 20).

Estimation of Useful Lives of Property and Equipment

The Groups estimates the useful lives of property and equipment based on the period over which the assets are expected to be available for use. The estimated useful lives of property and equipment are reviewed periodically and are updated if expectations differ from previous estimates due to physical wear and tear, technical or commercial obsolescence and legal or other limits on the use of the assets.

In addition, estimation of the useful lives of property and equipment is based on collective assessment of industry practice, internal technical evaluation and experience with similar assets. It is possible, however, that future financial performance could be materially affected by changes in estimates brought about by changes in factors mentioned above. The amounts and timing of recorded expenses for any period would be affected by changes in these factors and circumstances. A reduction in the estimated useful lives of property and equipment would increase recorded costs and expenses and decrease noncurrent assets

The carrying amount of the 's property and equipment amounted to P5.738 million and P18.051 million as at December 31, 2019 and 2018, respectively (Note 9).

Determination of Impairment of Nonfinancial Assets

PFRS requires that an impairment review be performed on prepaid expenses and other current assets, asset held-for-sale and property and equipment when events or changes in circumstances indicate that the carrying amount may not be recoverable. Determining the recoverable amounts of these assets requires the estimation of cash flows expected to be generated from the continued use and ultimate disposition of such assets. While it is believed that the assumptions used in the estimation of fair values reflected in the consolidated financial statements are appropriate and reasonable, significant changes in these assumptions may materially affect the assessment of recoverable amounts and any resulting impairment loss could have a material adverse impact on the financial performance.

Based on the assessment of the Group, certain nonfinancial assets are to be provided with allowance for impairment.

Allowance for impairment losses on advances to suppliers amounted to P1.843 million as at December 31, 2019 and 2018. Allowance for unrecoverable tax credits amounted to P7.993 million as at December 31, 2019 and 2018 (Note 7).

Allowance for impairment losses on asset held-for-sale amounted to P199.958 million as at December 31, 2019 and 2018 (Note 8).

No impairment loss was recognized on property and equipment as at December 31, 2019 and 2018 (Note 9).

Estimation of Realizability of Deferred Tax Assets

The Group reviews its deferred tax assets at each reporting period and reduces the carrying amount to the extent that it is no longer probable that sufficient taxable profit will be available to allow all or part of the deferred tax assets to be utilized. The Group's assessment on the recognition of deferred tax assets on deductible temporary differences and carry-forward benefits of NOLCO is based on the projected taxable income in the following periods.

Deferred tax assets have not been recognized as at December 31, 2019 and 2018 because management believes that it is not probable that future taxable profit will be available against which the deferred tax assets may be utilized (Note 18).

Provisions and Contingencies

The Group, in the ordinary course of business, sets up appropriate provisions for its present legal or constructive obligations, if any, in accordance with its policies on provisions and contingencies. In recognizing and measuring provisions, management takes risk and uncertainties into account.

The Group has not recognized any provisions in 2019 and 2018.

5. Cash in Banks

The Group's cash in banks earns annual interest at the respective bank deposit rates.

Interest income from cash in banks amounted to P0.003 million, P0.006 million, P0.007 million in 2019, 2018 and 2017, respectively (Note 17).

6. Receivables

This account consists of:

	Note	2019	2018
Trade receivables:			
Third parties		P35,480	P35,480
Related party	13	63,340	19,260
Non-trade receivables:			
Related party	13	125	108
		98,945	54,848
Less allowance for impairment losses on:			
Trade receivables - third parties		(35,480)	(35,480)
	20	P63,465	P19,368

Trade receivables from a related party are non-interest bearing and are generally with 60-day term.

Trade receivables from third parties as at December 31, 2019 and 2018 are fully impaired.

Non-trade receivables pertain to reimbursements of costs incurred on behalf of entity under common control.

No additional impairment losses were recognized in 2019 and 2018.

7. Prepaid Expenses and Other Current Assets

This account consists of:

	2019	2018
Advances to suppliers	P1,843	P1,843 (1,843)
Allowance for impairment losses	(1,843)	(1,043) -
Creditable withholding taxes (CWT) Allowance for unrecoverable tax credits	53,944 (7,993)	65,347 (7,993)
Input VAT	45,951 44,800	57,354 51,854
	P90,751	P109,208

Creditable withholding taxes pertain to taxes withheld by the Group's customers which can be applied against future income tax liability.

Input VAT represents accumulated input taxes from purchases of goods and services for business operations which can be applied against future output VAT.

8. Asset Held-for-sale

Investment in associate (SLC) represents 249,500 common shares and 4,920 voting preferred shares with a par value of P1 per share and P10 per share, respectively. The Parent Company's percentage of interest in SLC is based on its direct 10.22% equity plus the 29.49% equity in SLC held by its two (2) wholly-owned subsidiaries. All the shares are included in the dacion en pago in compliance with the approved loan restructuring (Note 1). This arrangement materialized in 2010 and the amount was reclassified from investment in associate to asset held-for-sale.

The ownership of the Group in SLC is measured at lower of the carrying amount and fair value less cost to sell. In 2012, the preferred shares held by the Parent Company in SLC amounting to P0.049 million were transferred to Greenkraft in relation to dacion en pago (Note 1) and reduced the loan for the same amount.

As at December 31, 2012, the carrying amount of the shares related to the Parent Company's preferred shares in SLC based on par value was also reduced to P0.249 million after issuance of the certificate authorizing registration.

The carrying amount related to the shares of SCPC in SLC amounted to P120.600 million, the transfer of which is expected to be completed in 2020.

The movements and balances of the asset held-for-sale as at December 31, 2019 and 2018 are as follows:

Investment in an Associate	
Cost January 1, 2010	P417,779
Accumulated Share in Net Losses January 1, 2010 Share in financial performance for the year	(28,013) (55,197)
Allowance for impairment	(83,210) (199,958)
Carrying amount reclassified as asset held-for-sale in 2010 Assigned/written-off in 2012 Disposal	134,611 (13,762) (249)
Asset Held-for-Sale December 31, 2019 and 2018	P120,600

9. Property and Equipment

The movements and balances of property and equipment as at December 31, 2019 and 2018 are as follows:

	Machinery and Equipment	Computer Equipment	Total
Cost	P77,322	P604	P77,926
Accumulated Depreciation January 1, 2018 Depreciation	45,095 14,187	585 8	45,680 14,195
December 31, 2018 Depreciation	59,282 12,304	593 9	59,875 12,313
December 31, 2019	71,586	602	72,188
Carrying Amount December 31, 2018	P18,040	P11	P18,051
December 31, 2019	P5,736	P2	P5,738

Depreciation is recognized as follows:

	Note	2019	2018	2017
Cost of services Operating expenses	15 16	P10,385 1,928	P12,268 1,927	P12,268 1,927
Operating experience		P12,313	P14,195	P14,195

10. Investments in Equity Instruments

The account consists of investments in shares of stock of utility companies and golf/country club memberships which were designated as financial assets at FVOCI.

These investments were measured at fair value based on quoted prices as at December 31, 2019 and 2018.

The movements in investments in equity instruments are as follows:

	Note	2019	2018
Cost Balance at beginning of year		P61,967	P46,279
Additions		7,104	19,831
Disposals		(1,453)	(4,143)
Balance at end of year		67,618	61,967
Changes in Fair Value			0.447
Balance at beginning of year		(401)	6,117
Changes in fair value		(20,112)	(3,824)
Transfer of fair value reserve for investments in equity instruments			
designated at FVOCI		(448)	(2,694)
Balance at end of year		(20,961)	(401)
	20	P46,657	P61,566

Dividend income earned in 2019, 2018 and 2017 amounted to P2.368 million, P1.988 million and P7.913 million, respectively (Note 17).

11. Trade Payables and Other Current Liabilities

This account consists of:

	Note	2019	2018
Trade payables	20	P13,923	P14,161
Non-trade payables	20	1,114	482
Accrued expenses	20	1,110	1,361
Payable to government agencies		179	151
		P16,326	P16,155

Trade payables mainly pertain to purchase of investment in equity securities held by the Group. Trade payables have a credit term which generally ranges from 15 to 30 days.

Accrued expenses include repairs and maintenance, professional, security and other services, and utility payables.

12. Borrowings

This account consists of:

	Note	2019	2018
Current portion:			
Greenkraft Corporation		P190,552	P190,380
Roxburgh Investment Limited			7,509
		190,552	197,889
Net of current portion:			
Greenkraft Corporation		10,917	12,508
Roxburgh Investment Limited		138,093	134,338
		149,010	146,846
	1, 13	P339,562	P344,735

The above secured loans were originally obtained from lending banks under the Omnibus Agreement's revolving working capital facility subject to annual interest rates prior to assignment of the loan to third parties in 2006. The said creditors/lenders are now considered related parties of STN following the dacion en pago arrangements and reassessment of related party relationships in 2010.

The property and equipment of the Group and present and future receivables of the subsidiaries are used as collateral in accordance with the Amended Agreement. In 2012, the total fair value of assets pledged as security, which includes investment in an associate, land and land improvements and building and building improvements, declined from P290 million to P289.88 million (Note 1). In 2014, the land and land improvements and building and building improvements of SCPC were transferred to the creditors/lenders.

Furthermore, the Amended Agreement provides for certain affirmative and negative covenants subject for compliance by the Company and payment terms as discussed in Note 1 which is due after completion of dacion en pago that is expected to be completed in 2020.

Upon approval of the Amended Agreement, the above creditors are aware of the Group's non-compliance with covenant due to the Group's financial condition and such will not be a ground to default from the Amended Agreement.

As discussed in Note 1, the accrued interest amounting to P294.6 million which was capitalized as part of the loan principal in 2010 in accordance with the Amended Agreement, was condoned by its major creditors in 2011. In addition, the accrued interest in 2010 amounting to P13.1 million was also reversed in 2011 in relation to the 2-year grace period provided by its creditors. These were all offset against advances to SCPC as the proceeds of the original loan were loaned by the Parent Company to SCPC, subject to the same interest rates.

In 2012, TPC and SCPC's investment in shares of stock with SLC amounting to P0.64 million was assigned to Greenkraft as part of the dacion en pago arrangements (Note 1) resulting to a reduction of the borrowing balance.

In 2013, the creditors/lenders granted STN two (2) years extension of principal repayment, reduction of interest rate from 6% p.a. to 2% p.a. for the first five (5) years and further waive interest charges until January 1, 2016. In 2018, the creditors have further waived the interest expense from January 1 to December 31, 2018. In 2019, the Parent Company and its creditors agreed to suspend principal payments on long-term debts from July 1, 2019 to December 31, 2020 and waived accruing interest charges from January 1, 2019 to December 31, 2020. Accordingly, no interest expense was recognized in 2019 and 2018 (Note 14).

On July 17, 2019, the BOD and Stockholders of the Parent Company approved the conversion of loans from Greenkraft and Roxburgh into common shares in STN. The minority shareholders present or represented at the meeting unanimously voted to waive the requirement to conduct a right or public offering of the shares to be issued by virtue of debt-to-equity conversion (Note 19).

Changes in liabilities arising from financing activities are as follows:

	2019	2018	
Balance at beginning of year Payments of borrowings	P344,735 (5,173)	P412,214 (67,479)	
Balance at end of year	P339,562	P344,735	

13. Related Party Transactions

Parties are considered to be related if one party has the ability, directly or indirectly, to control the other party. Parties are also considered to be related if they are subject to common control. Related parties may be individuals or corporate entities.

In the normal course of business, the Group has transactions and balances with its related parties, summarized as follows:

Outstanding Rajanca

				Out	standing Bal	ance		
					Amounts			
					Owed to			
			Amount of		Related			
	Year	Note	Transaction	Receivables	Parties	Borrowings	Terms	Conditions
Entity Under Common								
Control		_	P-	₽-	P73,796	P -	Payable on demand;	Unsecured
Advances	2019 2018	а	۲.	F -	73,796		non-interest bearing	
Rent income	2019	6, 14	60,000	63,340	-	-	Collectible within 60	Unsecured;
	2018	,	36,000	19,260	-	-	days; non- interest bearing	no impairment
Reimbursements	2019	6. b	17	125	_	_	Collectible on demand;	Unsecured;
Melitingisements	2018	<i>0, 1</i>	- "	108	-	-	non-interest bearing	no impairment
Associate								14
Advances	2019	â	-	•	19,981	-	Payable on demand;	Unsecured
,,,	2018		-	-	19,981	-	non-interest bearing	
Shareholders								
Borrowings	2019 2018	12	-		-	339,562 344,735	Payable in quarterly installments for 25 years; interest-bearing at 2% p.a. on the first five years, 6% p.a. on the 6 th until the 15 th year, and 8% p.a. on the 16 th year onwards until maturity	Secured by various current and noncurrent assets of the Group
Key Management Personnel								
Short-term benefits	2019 2018	16	1,118 1,142	-				
	2019			P63,465	P93,777	P339,562		
	2018			P19,368	P93,777	P344,735		

- a. Amounts owed to related parties consist mainly of non-interest bearing advances for working capital requirements with no definite repayment dates. These are expected to be settled through realization of the dacion en pago in payment of the investment in shares of stocks of SCPC in SLC.
- b. Reimbursement of various expenses were paid in advance by the Parent Company and charged to the related party. These are expected to be settled in cash
- c. Compensation of the Group's key management personnel is comprised of short-term benefits amounting to P1.118 million and P1.142 million in 2019 and 2018, respectively, recognized as part of "Professional fees, security and outside services" account under Operating expenses (Note 16).

14. Operating Lease Agreement

The Group as a lessor, entered into a lease contract with SMPC, a company under common control, for certain machinery and equipment. The lease contract is for a period of one year renewable for another year, subject to terms and conditions mutually agreed by the parties. In 2018, SCPC and SMPC agreed to lower the monthly rent for the leased asset from P5 million to P3 million. However, in 2019, both parties agreed to revert the monthly rent to P5 million.

Rent income amounted to P60.000 million and P36.000 million and P60.771 million in 2019, 2018 and 2017, respectively (Note 13).

15. Cost of Services

This account consists of:

	Note	2019	2018	2017
Depreciation Repairs and maintena	9 ance	P10,385 -	P12,268 1,500	P12,268 3,000
		P10,385	P13,768	P15,268

16. Operating Expenses

This account consists of:

	Note	2019	2018	2017
Depreciation	9	P1,928	P1,927	P1,927
Professional fees, security and outside				
services	13	1,717	2,824	2,189
Salaries, wages and		rro	816	683
employee benefits Insurance, taxes and		559	010	003
licenses		423	698	795
Listing fees		250	256	258
Trainings and seminar		73	15	-
Representation and entertainment		64	70	198
Transportation and				0.4
travel		44	207	61
Utilities and office		.=	404	74
expenses		37	104	
Others		249	328	317
		P5,344	P7,245	P6,502

17. Other Income (Charges)

This account consists of:

	Note	2019	2018	2017
Dividend income	10	P2,368	P1,988	P7,913
Interest income	5	8	6	7
Unrealized foreign exchange gain		(2)	18	1
Gain on sale on AFS financial assets		-		921
Others		(1)	730	=
		P2,373	P2,742	P8,842

In 2018, others include reversal of long outstanding payables.

18. Income Taxes

Income tax expense pertains to current tax expense amounting to P14.403 million, P5.733 million and P12.890 million in 2019, 2018 and 2017, respectively.

The reconciliation of the income tax expense computed at the statutory income tax rates to the income tax expense recognized in profit or loss is as follows:

	2019	2018	2017
Income before income tax	P46,644	P17,729	P47,843
Tax statutory tax rate of 30% Adjustments to income tax resulting from tax effects of: Movement in unrecognized	P13,993	P5,319	P14,353
deferred tax asset Dividend income	1,123 (710)	1,012 (596)	1,163 (2,374)
Interest income subjected to final tax	(3)	(2)	(2)
Non-deductible expenses Gain on sale of AFS financial assets	-	-	26 (276)
833013	P14,403	P5,733	P12,890

As at December 31, 2019 and 2018, deferred tax assets have not been recognized in respect of the temporary differences and NOLCO as management believes that it is not probable that sufficient taxable profit will be available against which all deferred tax assets may be utilized.

	2019	2018
Temporary differences:		
Allowance for impairment losses of assets		
held-for-sale (previously recognized as		
investment in an associate)	P199,958	P199,958
Allowance for impairment losses of		
receivables	35,480	35,480
Allowance for unrecoverable tax credits	7,993	7,993
Allowance for impairments losses of advances		
to suppliers	1,843	1,843
	245,274	245,274
NOLCO	8,657	13,568
	P253,931	P258,842

The Group has NOLCO amounting to P8.657 million as at December 31, 2019, which can be carried forward as deduction against future taxable income as follows:

Year Incurred	Amount	Expired/ Applied	Balance	Date of Expiry
2019	P3,743	P -	P3,743	2022
2018	1,036	-	1,036	2021
2017	3,878		3,878	2020
2016	8,654	(8,654)	_	2019
	P17,311	(P8,654)	P8,657	

19. Capital Deficiency

Capital Stock

This account consists of:

	No. of Common Shares	Par Value Per Share	Amount in Thousand
Authorized	1,000,000,000	1	P1,000,000 P1,000,000
Issued and outstanding	1,000,000,000	l	F 1,000,000

On July 17, 2019, the BOD and Stockholders of the Parent Company approved the acquisition of shares of SMPC through a share swap transaction wherein all shareholders of SMPC will exchange all their shares in SMPC for shares of STN. On the same date, the BOD and Stockholders also approved the conversion of loans from Greenkraft and Roxburgh into common shares in STN (Notes 1 and 12).

To accommodate the transactions discussed above, the BOD and Stockholders approved the amendment of the Articles of Incorporation (AOI) to increase the authorized capital stock from P1 billion, divided into one billion common shares to P2 billion, divided into two billion common shares with par value of P1 per share.

As at December 31, 2019, STN has submitted the application for amendment of AOI with the SEC. As at July 14, 2020 the Parent Company is awaiting approval of the SEC on the amended AOI.

Additional Paid-in Capital

The Parent Company's loans were restructured in October 2010 and the 123,818,000 unissued shares amounting to P123.82 million were issued to a creditor to settle portion of the loan amounting to P247.63 million. The excess of the amount settled over the amount of issued shares (P123.81 million) was recognized as part of additional paid-in capital (Note 1).

Earnings Per Share

Basic earnings per common share in centavos for the years ended December 31 is calculated as follows:

	2019	2018	2017
Net income	P32,241	P11,996	P34,953
Divided by weighted average number of common shares,			
in thousands	1,000,000	1,000,000	1,000,000
Basic and diluted earnings per			D0 0050
share	P0.0322	P0.0120	P0.0350

There are no dilutive shares used in the computation of the earnings per shares, hence, basic earnings per share is the same with the dilutive earnings per share.

20. Financial Risk and Capital Management Objectives and Policies

Objectives and Policies

The Group's financial assets and liabilities, comprising mainly of cash in banks, receivables, investment in equity instruments, trade payables and other current liabilities, amounts owed to related parties and borrowings, are exposed to a variety of financial risks: liquidity risk, credit risk and market risk (includes foreign currency risk, and interest rate risk). Management ensures that it has sound policies and strategies in place to minimize potential adverse effects of these risks on the Group's financial performance.

Risk management is carried out through the policies approved by the BOD. They identify and evaluate financial risk. The BOD provides principles on overall risk management and on specific areas such as liquidity risk, credit risk and market risk.

Liquidity Risk

Liquidity risk pertains to the failure of the Group's to discharge its obligations and commitments. The tight cash position limits its obligation to take advantage of increasing demands. The Group's financial liabilities include trade payables and other current liabilities, amounts owed to related parties and borrowings (Notes 11, 12 and 13).

The table below summarizes the maturity profile of the Group's financial liabilities based on contractual undiscounted payments used for liquidity management.

December 31, 2019	Carrying Amount	Contractual Cash Flow	Less than 1 Year	More than 1 Year
Current Liabilities				
Trade payables and other current liabilities* Amounts owed to related parties Current portion of borrowings	P16,147 93,777 190,552	P16,147 93,777 190,552	P16,147 93,777 190,552	P - - -
Noncurrent Liability Borrowings, net of current portion	149,010	207,632	-	207,632
<u> </u>	P449,486	P508,108	P300,476	P207,632

^{*}Carrying amount excludes payable to government agencies amounting to P179.

December 31, 2018	Carrying Amount	Contractual Cash Flow	Less than 1 Year	More than 1 Year
Current Liabilities				
Trade payables and other current liabilities* Amounts owed to related parties Current portion of borrowings	P16,004 93,777 197,889	P16,004 93,777 197,889	P16,004 93,777 197,889	P - - -
Noncurrent Liability Borrowings, net of current portion	146,846	217,079	-	217,079
	P454,516	P524,749	P307,670	P217,079

^{*}Carrying amount excludes payable to government agencies amounting to P151.

Owing to the existence of conditions which cast material uncertainty on the Group's ability to continue as a going concern in the near future, as discussed in Note 1, the Group is considerably exposed to the risk of not being able to raise on a timely basis sufficient funds to meet its loan and other commitments. The Group regularly monitors its cash position, continuously negotiates with creditors for new credit terms and depends on the financial support from its operating subsidiary and shareholders to meet its obligation as they fall due.

The remaining assets subject to dacion en pago under the provisions of the Amended Agreement pertain to investment in common and preferred shares of SLC with fair value of P190.55 million with reference to the municipality zonal value of land owned by SLC. Upon completion of this transaction, the balance of borrowings will be significantly reduced.

Credit Risk

Credit risk is the risk of financial loss to the Group if a counterparty to a financial instrument fails to meet its contractual obligations. Credit risk arises from deposits with banks and receivables. Cash transactions are limited to high-credit-quality financial institutions.

The Group has established controls and procedures in its credit policy to determine and monitor the credit worthiness of its counterparties. The Group manages its credit risk mainly through the application of transaction limits and close risk monitoring. It is the Group's policy to enter into transactions with a wide diversity of creditworthy counterparties to mitigate any significant concentration of credit risk.

The gross maximum exposure of the Group to credit risk as at December 31, 2019 and 2018, without considering the effects of collaterals and other risk mitigation techniques, is presented below.

	Note	2019	2018
Cash in banks	5	P13,025	P4,316
Receivables - gross	6	98,945	54,848
		P111,970	P59,164

The table below shows the credit quality of the Group's financial assets as at December 31, 2019 and 2018:

	Ne	Neither Past Due nor Impaired			Past Due		
December 31, 2019	High Grade	Medium Grade	Low Grade	Total	but not Impaired	Impaired	Totai
Cash in banks Receivables	P13,025	P - 13,175	P -	P13,025 13,17 <u>5</u>	P - 50,290	P - 35,480	P13,025 98,945
	P13,025	P13,175	Р-	P26,200	P50,290	P35,480	P111,970
	N	either Past Due	e nor Impaired		Past Due		
December 31, 2018	High Grade	Medium Grade	Low Grade	Total	but not Impaired	Impaired	Total
Cash in banks Receivables	P4,316	P - 3,318	P -	P4,316 3,318	P - 16,050	P - 35,480	P4,316 54,848
,,,,,,,,,,,,,,,,,,,,,,,,,,,,,,,,,,,,,,,	P4,316	P3,318	P -	P7,634	P16,050	P35,480	P59,164

The Group computes impairment loss on receivables based on past collection experience, current circumstances and the impact of future economic conditions, if any, available at the reporting period.

There are no significant changes in the credit quality of the counterparties' during the year.

It is the Group's policy to maintain accurate and consistent risk ratings across the financial assets which facilitates focused management of applicable risks. The Group utilizes an internal credit rating system based on its assessment of the quality of the financial assets.

The Group classifies its unimpaired receivables into the following credit grades:

High Grade - This pertains to accounts with a very low probability of default as demonstrated by the customer/debtor long history of stability, profitability and diversity. The customer/debtor has the ability to raise substantial amounts of funds through the public markets. The customer/debtor has a strong debt service record and a moderate use of leverage.

Medium Grade - The customer/debtor has no history of default. The customer/debtor has sufficient liquidity to fully service its debt over the medium term. The customer/debtor has adequate capital to readily absorb any potential losses from its operations and any reasonably foreseeable contingencies. The customer/debtor reported profitable operations for at least the past 3 years.

Low Grade - The customer/debtor is expected to be able to adjust to the cyclical downturns in its operations. Any prolonged adverse economic conditions would however ostensibly create profitability and liquidity issues. Operating performance could be marginal or on the decline. The customer/debtor may have a history of default in interest but must have regularized its service record to date.

The table below presents the Group's exposure to credit risk and shows the credit quality of the financial assets by indicating whether the financial assets are subjected to 12-month ECL or lifetime ECL. Assets that are credit-impaired are separately presented.

	Financial	_		
December 31, 2019	12-Month ECL	Lifetime ECL not Credit Impaired	Lifetime ECL Credit Impaired	Total
Cash in banks Receivables - net	P13,025	P - 63,465	P - 35,480	P13,025 98,945
	P13,025	P63,465	P35,480	P111,970
	Financia	al Assets at Amort	ized Cost	_
		Lifetime ECL	Lifetime ECL	
	12-Month	not Credit	Credit	
December 31, 2018	ECL	Impaired	Impaired	Total
Cash in hanks	P4.316	P -	Р -	P4,316

The Group believes that the unimpaired amounts are past due by more than 60 days are still collectible based on historical payment behavioral analyses of the underlying counterparties' credit ratings.

P4,316

P4,316

Cash in banks

Receivables - net

19,368

P19,368

35,480

P35,480

54,848

P59,164

Market Risk

Market risk is the risk that the changes in market prices, such as foreign exchange rates, interest rates and other market prices, will affect the Group's income or the value of its holdings in financial instruments. The objective of market risk management is to manage and control market risk exposures within acceptable parameters, while optimizing the return.

Foreign Currency Risk

The Group is exposed to foreign currency risk on its cash in banks that is denominated in US Dollars. The Group regularly monitors the outstanding balance of its cash in banks that is denominated in US Dollars and maintains them at a level responsive to the current exchange rates so as to minimize the risks related to this foreign currency denominated asset.

The Group expects that the effects of this foreign currency risk are immaterial to the consolidated financial statements.

Interest Rate Risk

Interest rate risk is the risk that the future cash flows of a financial instrument will fluctuate because of changes in market interest rates. The Group's exposures to interest rate risk relates primarily to the Group's borrowings. The Group manages its interest rate risk by limiting its borrowings to long-term loans with fixed interest rates over the term of the loan.

Share Price Changes of Investments in Equity Instruments.

The Group has investments in equity instruments traded in the Philippine Stock Exchange and are exposed to share price changes. Share price changes of investments in equity instruments arises from future commercial transactions and recognized assets and liabilities.

The following table demonstrates the sensitivity to a reasonably possible change in the fair value of investments in equity instruments, with all other variables held constant, of the Group's capital deficiency:

		Effect on Capit	al Deficiency	
	2019		2018	
	6% Increase	6% Decrease	4% Increase	4% Decrease
Investment in equity instruments	P2,648	(P2,648)	P2,205	P2,205

Fair Value Estimation of Financial Assets and Liabilities

Cash in Banks and Receivables. The carrying amounts of cash in banks and receivables approximate fair values due to the relatively short-term maturities of these financial instruments.

Investments in Equity Instruments. The fair value of quoted investments in equity instruments is determined by reference to their quoted bid prices at the reporting date (Level 1). The fair values of golf shares and country club memberships are based on cost since there is no realizable basis for fair value.

Trade Payables and Other Current Liabilities, Amounts Owed to Related Parties and Current Portion of Borrowings. The carrying amounts of trade payables and other current liabilities, amounts owed to related parties and current portion of borrowings approximate fair value due to the relatively short-term maturities of these financial instruments.

Borrowings, Net of Current Portion. Borrowings, net of current portion are reported at their present values, which approximate the cash amounts that would fully satisfy the obligations as of reporting date. The carrying amounts of the borrowings with annual interest approximate their fair values.

Capital Management

The primary objective of the Group's capital management is to ensure that it maintains a strong credit rating and healthy capital ratios in order to support its business and maximize shareholder value.

The Group manages its capital structure and makes adjustments in the light of changes in economic conditions.

The BOD has overall responsibility for monitoring capital in proportion to risk. Profiles for capital ratios are set in the light of changes in the Group's external environment and risks underlying the Group's business, operation and industry.

The Group monitors capital on the basis of debt-to-equity ratio, which is calculated as total debt divided by total equity. Total debt is defined as total liabilities, while equity is total equity as shown in the consolidated statements of financial position. The Parent Company being a listed entity is covered by the PSE requirement of 10% minimum public ownership. The Parent Company is under suspended trading status in PSE since 2006 pursuant to the PSE's Implementing Guidelines for Companies under Corporate Rehabilitation when the Company notified the PSE in a disclosure that the stockholders have approved entering into rehabilitation proceedings (Note 1).

There were no changes in the Group's approach to capital management during the year. The Group's approach to address capital deficiency is disclosed in Note 1 of the consolidated financial statements.

The Group is not subject to externally imposed capitalization requirements.

21. Events After Reporting Date

On March 8, 2020, under Proclamation 922, the Office of the President has declared a state of public health emergency and subsequently on March 16, 2020, under Proclamation 929, a state of calamity throughout the Philippines due to the spread of the Corona Virus Disease 2019 (COVID-19). To manage the spread of the disease, the entire Luzon has been placed under an Enhanced Community Quarantine (ECQ), effective from March 17, 2020 until April 12, 2020, extended until May 15, 2020. Starting May 16, 2020, the National Capital Region has been placed in a Modified Enhanced Community Quarantine (MECQ). Both the ECQ and MECQ involved several measures including travel restrictions, home quarantine and temporary suspension or regulation of business operations, among others, limiting activities related to the provision of essential goods and services.

The Group, whose significant activity is rental of properties, has not been affected by the aforesaid declaration. The Group continues its business operations and does not expect any decrease in its rent income.

As at July 15, 2020, the management assessed that the above has no significant financial impact to the Group. Management will continue to assess the impact of this calamity in 2020.



R.G. Manabat & Co. The KPMG Center, 9/F 6787 Ayala Avenue, Makati City

Philippines 1226

+63 (2) 8885 7000 Telephone +63 (2) 8894 1985 Fax Website home.kpmg/ph

Email ph-inquiry@kpmg.com

REPORT OF INDEPENDENT AUDITORS ON COMPONENTS OF FINANCIAL SOUNDNESS INDICATORS

The Board of Directors and Stockholders Steniel Manufacturing Corporation Gateway Business Park Brgy, Javalera, General Trias, Cavite

We have audited, in accordance with Philippine Standards on Auditing, the consolidated financial statements of Steniel Manufacturing Corporation and a Subsidiary (the "Group") as at December 31, 2019 and 2018 and for each of the three years in the period ended December 31, 2019, and have issued our report dated July 15, 2020.

Our audits were made for the purpose of forming an opinion on the basic consolidated financial statements taken as a whole. The Supplementary Schedule on Financial Soundness Indicators, including their definitions formulas, calculation, and their appropriateness or usefulness to the intended users, are the responsibility of the Group's management. These financial soundness indicators are not measures of operating performance defined by Philippine Financial Reporting Standards (PFRS) and may not be comparable to similarly titled measures presented by other companies.

This schedule is presented for purposes of complying with the Revised Securities Regulation Code Rule 68 issued by the Securities and Exchange Commission, and is not a required part of the basic consolidated financial statements prepared in accordance with PFRS. The components of these financial soundness indicators have been traced to the Group's consolidated financial statements as at December 31, 2019 and 2018, and for each of the three years in the period ended December 31, 2019 and no material exceptions were noted.

R.G. MANABAT & CO.

Partner

JOHN MOLINA

CPA License No. 0092632

SEC Accreditation No. 1101-AR-2, Group A, valid until August 10, 2020

Tax Identification No. 109-916-107

BIR Accreditation No. 08-001987-023-2019

Issued August 7, 2019; valid until August 6, 2022

PTR No. MKT 8116776

Issued January 2, 2020 at Makati City

July 15, 2020

Makati City, Metro Manila



R.G. Manabat & Co. The KPMG Center, 9/F 6787 Ayala Avenue, Makati City

Philippines 1226

Telephone +63 (2) 8885 7000 Fax +63 (2) 8894 1985 Website home.kpmg/ph

Email ph-inquiry@kpmg.com

REPORT OF INDEPENDENT AUDITORS ON SUPPLEMENTARY INFORMATION

The Board of Directors and Stockholders Steniel Manufacturing Corporation Gateway Business Park Brgy. Javalera, General Trias, Cavite

We have audited in accordance with Philippine Standards on Auditing, the consolidated financial statements of Steniel Manufacturing Corporation and a Subsidiary (the "Group"), as at December 31, 2019 and 2018 and for each of the three years in the period ended December 31, 2019, included in this Form 17-A, and have rendered our report dated July 15, 2020.

Our audits were made for the purpose of forming an opinion on the basic consolidated financial statements of the Group taken as a whole. The supplementary information included in the following accompanying additional components is the responsibility of the Group's management. Such additional components include:

- Map of the Conglomerate
- Supplementary Schedules of Annex 68-J
- Reconciliation of Retained Earnings Available for Dividend Declaration

The supplementary information are presented for purposes of complying with the Revised Securities Regulation Code Rule 68 issued by the Securities and Exchange Commission, and is not a required part of the basic consolidated financial statements. Such supplementary information have been subjected to auditing procedures applied in the audits of the basic consolidated financial statements and, in our opinion, is fairly stated, in all material respects, in relation to the basic consolidated financial statements taken as a whole.

R.G. MANABAT & CO.

JOHN MOLINA

Partner

CPA License No. 0092632

SEC Accreditation No. 1101-AR-2, Group A, valid until August 10, 2020

Tax Identification No. 109-916-107

BIR Accreditation No. 08-001987-023-2019

Issued August 7, 2019; valid until August 6, 2022

PTR No. MKT 8116776

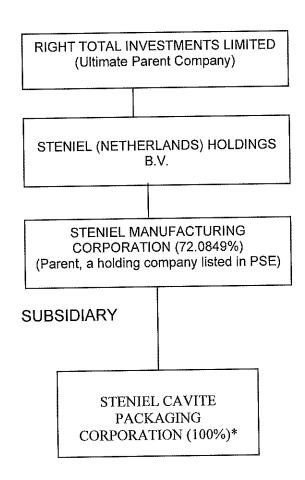
Issued January 2, 2020 at Makati City

July 15, 2020

Makati City, Metro Manila

STENIEL MANUFACTURING CORPORATION AND A SUBSIDIARY

MAP OF CONGLOMERATE



^{*} Treasure Packaging Corporation is a wholly-owned subsidiary of Steniel Manufacturing Corporation which was merged with Steniel Cavite Packaging Corporation effective May 30, 2018.

STENIEL MANUFACTURING CORPORATION AND A SUBSIDIARY INDEX TO FINANCIAL STATEMENTS AND SUPPLEMENTARY SCHEDULES DECEMBER 31, 2019 AND 2018

SCHEDULE	
A - FINANCIAL ASSETS	
B - AMOUNTS RECEIVABLE FROM DIRECTORS, OFFICERS, EMPLOYEES, RELATED PARTIES AND PRINCIPAL STOCKHOLDERS (OTHER THAN RELATED PARTIES)	NOT APPLICABLE
C - AMOUNTS RECEIVABLE FROM RELATED PARTIES WHICH ARE ELIMINATED DURING THE CONSOLIDATION OF FINANCIAL STATEMENTS	
D - LONG-TERM DEBT	
 E - INDEBTEDNESS TO RELATED PARTIES (LONG- TERM LOANS FROM RELATED COMPANIES) 	
F - GUARANTEES OF SECURITIES OF OTHER ISSUERS	NOT APPLICABLE
G - CAPITAL STOCK	

STENIEL MANUFACTURING CORPORATION AND A SUBSIDIARY SCHEDULE A - FINANCIAL ASSETS DECEMBER 31, 2019

		Amount shown in the	
		December 31, 2019 Consolidated	Income Received and
Name of Issuing Entity	Number of Shares	Statement of Financial Position	Accrued
	13.775	P850,350	P43,200
ירון יי		540.000	1
FII-Estate	- 000	8 449 472	420.976
Meralco	017,07	4 : t, Ot t, O	1000
Bookwell I and Corn	45,700	93,228	3,798
Aboitin Down	45,000	1,539,000	66,150
Abolitz rowei	861,000	8,990,453	675,287
Maniia Water Corp.	300,000	480 000	1
Global Estate Resorts Inc.	000,000	017 00 V V	290.328
Metro Pacific Investments Corp.	3,218,900	7: + '00+'	000000
Dhinmo Comoration	545.200	5,484,712	436,160
	250,000	497,500	30,000
Belle Resources	77 000	329,820	6 155
Rizal Commercial Banking Corp.	000,51	040,040	22.0
Semirara Mining and Power Corp	269,000	5,918,000	330,230
Deminia vining and corp.	1,180,000	672,600	59,283
	10,000	120,600	ı
Castwest Dailying Colp.	50000	1,252,500	ı
China Banking Colp.			792 796 60
	6,928,592	P46,656,64/	FZ,301,301
TOTAL		(discillation)	

STENIEL MANUFACTURING CORPORATION AND A SUBSIDIARY SCHEDULE B - AMOUNTS RECEIVABLE FROM DIRECTORS, OFFICERS, EMPLOYEES, RELATED PARTIES AND PRINCIPAL STOCKHOLDERS (OTHER THAN RELATED PARTIES) DECEMBER 31, 2019

Ending Balance	1	
Not Current	מ	- 4
Current		The state of the s
Amounts Written Off	ABLE	Variety and the state of the st
Amounts Collected	NOT APPLICABLE	
Additions	ON	
Beginning Balance		
Name and Designation of Debtor		

STENIEL MANUFACTURING CORPORATION AND A SUBSIDIARY SCHEDULE C - AMOUNTS RECEIVABLE FROM RELATED PARTIES WHICH ARE ELIMINATED DURING THE CONSOLIDATION OF FINANCIAL STATEMENTS DECEMBER 31, 2019 (Amounts in thousands)

Name and Designation of Debtor	Beginning Balance	Additions	Assignment/ Condonation Written Off	Written Off	Current	Not Current	Ending Balance
Trade Receivables SCPC	о.	ı G	ď	Ъ-	<u>С</u>	<u>.</u>	1 d
All property and the second se	***************************************	Γ	•	ŧ	ı	ι	1
		•	٠	ı	1	ı	1
Tade Payables	93.573	1	1	4	93,573	****	93,573
	93,573		1	1	93,573	1	93,573
Advances to subsidiaries,						1	I
at gross		1	1 1	(!	i 1	ı 1	ı
SCPC	and the section of th	I start	William I		1	E	E
	ı	•					***
	P93,573	L	т.	- d	P93,573	٠ •	P93,573

STENIEL MANUFACTURING CORPORATION AND A SUBSIDIARY SCHEDULE D - LONG-TERM DEBT DECEMBER 31, 2019 (Amounts in thousands)

P149,040	P190,522	P339,562	orrowings
financial position	financial position	Indenture	obligation
"Current portion of Long- I erm Debt" in related statement of	"Current portion of Long-Term Debt" in related statement of	Amount Authorized by	Title of issued and thing of
Amount shown under caption	Amount shown under caption		

STENIEL MANUFACTURING CORPORATION AND A SUBSIDIARY SCHEDULE E- INDEBTEDNESS TO RELATED PARTIES (LONG TERM LOANS FROM RELATED COMPANIES) DECEMBER 31, 2019 (Amounts in thousands)

Balance at the end of the period	5 P339,562	is P339,562	100 A
Balance at the beginning period	P344,735	P344,735	
Name of related party	Shareholders	- HAVE -	the state of the s

STENIEL MANUFACTURING CORPORATION AND A SUBSIDIARY SCHEDULE F- GUARANTIES OF SECURITIES OF OTHER ISSUER DECEMBER 31, 2019 (Amounts in thousands)

December 31, 2019

,	Nature of	Guarantee
Amount owed by	Person for which	statement is filed
Total amount of	Guaranteed and	Outstanding
Title of issues of each class of	securities	guaranteed
Name of issuing entity of securities quaranteed by the	Company for which this	statement is filed

NOT APPLICABLE

STENIEL MANUFACTURING CORPORATION AND A SUBSIDIARY SCHEDULE G - CAPITAL STOCK DECEMBER 31, 2019

	<u>1 by:</u>			Others	1,000,000,000
	Number of Shares Held by:	Directors,	Officers and	Employees	-
	Num		Related	Parties	F
Number of Shares Reserved for	Options,	Warrants,	Conversion and	Other Rights	1
		Number of Shares	Issued, subscribed	and outstanding	1,000,000,000
		Number of	Shares	Authorized	1,000,000,000
				Title of Issue	Common shares

STENIEL MANUFACTURING CORPORATION AND A SUBSIDIARY Gateway Business Park

Brgy. Javalera, General Trias, Cavite

FINANCIAL SOUNDNESS INDICATORS

The following are the major performance measures that the Group uses. Analyses are employed by comparisons and measurements based on the financial data of the periods indicated below.

KPI	As of December 31, 2019	As of December 31, 2018
Liquidity: Current Ratio	0.96	0.82
Solvency: Debt to Equity Ratio Asset to Equity Ratio	(4.11) (3.11)	(3.74) (2.74)
Profitability: Return on Average Equity Attributable to Equity Holders of the Parent Company	(28%)	(10%)
	For the Year Ended December 31, 2019	For the Year Ended December 31, 2018
Operating Efficiency: Operating Margin Return on Equity Return on Assets	78% 29% 9%	49% 10% 4%

The manner by which the Group calculates the above indicators is as follows:

KPI	Formula
Current Ratio	Current Assets Current Liabilities
Debt to Equity Ratio	<u>Total Liabilities</u> (Current + Noncurrent) Equity
Asset to Equity Ratio	T <u>otal Assets (Current + Noncurrent)</u> Equity
Return on Average Equity Attributable to Equity Holders of the Parent Company	Net Income Attributable to Equity Holders of the Parent Company Average Equity Attributable to Equity Holders of the Parent Company
Operating Margin	Income from Operating Activities Net Sales
Return on Equity	Net Income Equity
Return on Assets	Net Income Total Assets

STENIEL MANUFACTURING CORPORATION Gateway Business Park, Brgy. Javalera, General Trias, Cavite, Philippines SCHEDULE OF RECONCILIATION OF RETAINED EARNINGS AVAILABLE FOR DIVIDEND DECLARATION AS AT DECEMBER 31, 2019

Figures based on functional currency audited financial statements

Statements
(P1,788,599)
(2,809)
(P1,791,408)

 ^{*} According to Section 5 of SEC Memorandum Circular No. 11 (Series of 2008), a corporation cannot declare dividends when it has zero or negative Retained Earnings (otherwise known as Deficit).

^{**} Pursuant to the Restated and Amended Omnibus Agreement signed by the Company (as borrower) and lenders/creditor in October 2010, the Company is prohibited from declaring dividends to its owners until full payment of all amounts payable, unless consented in writing by the lenders/creditors.

Annex "C"
t for period ended er 30, 2020

COVER SHEET

														2	3		7	3	6		
													SE	C F	Regi	istr	atio	on I	Nui	nbe	r
S T E N I E L M	Α	N	U	F	Α	C	; T	Į	J	R	I	N	G								
CORPORA	Т	ı	0)	1																
														Τ		Т			Т	\top	
	-																		+	_	
			(C	omp	any's	s Full	Nan	ne)													
G a t e w a y B	u	S	i	n	е	s	s		Р	а	r	k	ι,								
Javalera,	G	е	r	. .		Т	r	i	а	s			С		а	v	ı	Τ,	t	е	
	<u>u</u>				<u> </u>	-1	-	ļ <u>-</u>		J	,		, ,		-		<u> </u>		-	<u> </u>	
		(C	OIN	hiete	Bus	1168	s Ad	ures	5)												
								_													
Eliza C. Macuray												+6	3 (2	3 (61-	90	61				
Contact Person								L			(Com	pan	у Те	elep	hor	ne N	Nun	nbe	r	
1 2 3 1	-	S E	ΕΤ	С	1	7		Q													
Month Day	_				n Ty		-			1							İ	Mor	nth	I	Day
									_												
	S	econ	dar	y Lic	ense	Тур	e, if	appl	icabl	е											
										ſ											
Dept. Requiring this Doc.												Am	end	ed /	Artic	les	Nu	mb	er/S	Secti	on
Dept. Requiring this Doc.										[To	otal		end							Secti	on
							[Am						ngs	3		on
Dept. Requiring this Doc. Total No. of Stockhelders							[To		Am						ngs			on
Total No. of Stockholders]			Dom	esti	Am c	nour					ngs	3		on
	acco	mpli	ish	 ed k	by S	EC	[rson		Dom	esti	Am c	nour					ngs	3		on
Total No. of Stockholders To be a	acco	mpli			by S	EC	[rson		Dom	esti	Am c	nour					ngs	3		on
Total No. of Stockholders	acco	mpli		ed k	 >yy S	EC	[Per	rson		Dom	esti	Am c	nour					ngs	3		on
Total No. of Stockholders To be a	acco		LO	CU		EC	Per	rson		Dom	esti	Am c	nour					ngs	3		on
Total No. of Stockholders To be a	acco		LO			EC	Per	rson		Dom	esti	Am c	nour					ngs	3		on
Total No. of Stockholders To be a	acco		LO	CU		:EC	[Per	rson		Dom	esti	Am c	nour					ngs	3		on
Total No. of Stockholders To be a	acco		LO	CU		EC	Per	rson		Dom	esti	Am c	nour					ngs	3		on

SEC Number 23736	
File Number	

Steniel Manufacturing Corporation

(Company's Full Name)

Gateway Business Park. Javalera, General Trias, Cavite

(Company's Address)

(046) 433-0066

(Telephone)

Not Applicable

(Fiscal Year Ending) (month & day)

Form 17-Q

Form Type

Not Applicable

Amendment Designation (If applicable)

September 30, 2020

Period Date Ended

Not Applicable

Secondary License Type and File Number

SECURITIES AND EXCHANGE COMMISSION

Form 17-Q

STENIEL MANUFACTURING CORPORATION

Quarterly Report Pursuant to Section 17 of the Securities Regulation Code and SRC Rule 17(2)(b) Thereunder

1. For the quarterly period ended : September 30, 2020

2. SEC Identification Number : 23736

3. BIR Tax Identification Number : 000-099-128

4. Exact Name of Registrant : Steniel Manufacturing Corporation

5. Country of Incorporation : Metro Manila, Philippines

6. Industry Classification Code :

7. Address of principal office : Gateway Business Park

Javalera, Gen. Trias, Cavite

8. Registrant's telephone number : (46) 433-0066

Securities registered pursuant to Sections 8 and 12 of Code, or Sections 4 and 8 of the RSA

Title of class

Number of shares outstanding

Common shares 1,000,000,000*1

- 10. The Registrant's common shares are listed on the Philippine Stock Exchange.
- 11. (a) The Registrant has filed all reports required to be filed pursuant to Section 17 of the Code and SRC Rule 17 thereunder or Sections 11 of the RSA and RSA Rule 11(a)-1 thereunder, and Sections 26 and 141 of the Corporation Code of the Philippines during the preceding 12 months.
 - (b) The Registrant has been subject to such filing requirements for the past 90 days.

^{*1} Reported by the stock transfer agent as of September 30, 2020

TABLE OF CONTENTS

		<u>Page</u>
Exhibit 1	Unaudited Interim Consolidated Financial Statements	7
Exhibit 2	Notes to Unaudited Interim Consolidated Financial Statements	11
Exhibit 3	Performance Indicators and Management's Discussion and Analysis of Financial Condition and Results of Operations	19

SIGNATURES

Pursuant to the requirements of the Securities Regulation Code, the Registrant has duly caused this report to be signed on its behalf by the undersigned hereto duly authorized.

Registrant

Steniel Manufacturing Corporation

Ву

Signature

:

Eliza C Maculay

Title

.

.

Treasurér

Date

October 29, 2020

Distribution :

3 copies - Securities & Exchange Commission

1 copy - File/receiving copy

CONSOLIDATED STATEMENTS OF TOTAL COMPREHENSIVE INCOME (Amounts in Thousands, except basic and diluted earnings per share)

	Nine Months Ended		Three Months Ended	
	30-Sep-20	30-Sep-19	30-Sep-20	30-Sep-19
Revenues				
Rent Income	40,000	45,000	10,000	15,000
Product Sales				
Total revenues	40,000	45,000	10,000	15,000
Cost of sales and services	(3,692)	(10,648)	(2,009)	(4,513)
Gross profit	36,308	34,352	7,991	10,487
Operating expenses	(975)	(2,778)	(334)	256
Other income (expenses), net	1,596	2,124	382	132
Income provision for income tax	36,929	33,698	8,039	10,874
Income Tax Expense	11,561	10,408	2,818	3,507
Net Income (Loss)	25,369	23,290	5,222	7,367
Other Comprehensive Income (Loss)				
Item that may be reclassified to profit or loss			-	
Changes in the fair value of available-for-sale			-	
financial assets	(21,481)	(4,168)	(2,007)	(2,163)
	(21,481)	(4,168)	(2,007)	(2,163)
Total Comprehensive Income (Loss)	3,888	19,122	3,214	5,204
Pagin and Diluted Fornings (Loss) Par				
Basic and Diluted Earnings (Loss) Per Common Share	0.0254	0.0233	0.0052	0.0074

Please refer to the accompanying Notes to Unaudited Interim Consolidated Financial Statements.

Steniel Manufacturing Corporation & Subsidiaries Consolidated Statements of Financial Position

(Amounts in Thousands)

	30-Sep- 2020	31-Dec- 2019	30-Sep- 2019
ASSETS			
Current Assets			
Cash & Short-term Investments	10,065	13,025	2,005
Receivables – net	95,065	63,465	59,439
Prepaid Expenses and other current assets-net	76,203	90,753	95,793
Assets held for Sale	120,601	120,601	120,601
Total current assets	301,933	287,843	277,837
Non Current Assets			
Property, Plant & Equipment – net	3,324	5,735	7,400
Available-for-sale financial assets	61,228	46,656	61,585
Other Non Current Assets	20	20	20
Total non-current	04.570	50.440	
assets	64,573	52,412	69,006
Total Assets	366,505	340,255	346,842
LIABILITIES & CAPITAL DEFICIENCY	_	_	_
Current Liabilities			
Trade Payables and other current liabilities	17,727	16,325	15,518
Amounts owed to a related party	93,777	93,777	93,777
Current portion of	100 550	100 550	105.000
borrowings Total current liabilities	190,552	190,552	195,303
Non-current Liabilities	302,056	300,654	304,598
Borrowings, net of current portion	149,010	149,010	144,260
Total Liabilities	451,066	449,664	448,857
Stockholders' Equity			,
Capital Stock	1,000,000	1,000,000	1,000,000
Additional paid-in capital	414,632	414,632	414,632
Unrealized gain(loss) on AFS	(21,481)	(20,961)	(4,168)
Deficit	(1,477,712)	(1,503,080)	(1,512,479)
Total Capital Deficiency	(84,560)	(109,409)	(102,015)
Total liabilities and stockholder's equity	366,505	340,255	346,842

Please refer to the accompanying Notes to Unaudited Interim Consolidated Financial Statements.

CONSOLIDATED STATEMENTS OF CAPITAL DEFICIENCY (Amounts in Thousands)

	30-Sep-20	31-Dec-19	30-Sep-19
Capital stocks			
Authorized – 1 billion common shares,			
P1 per share			
Issued and outstanding	1,000,000	1,000,000	1,000,000
Additional paid-in capital	414,632	414,632	414,632
Unrealized gain/(loss) on available-for-sale			
financial assets			
Beginning	(20,961)	(401)	(401)
Changes in fair value of available-for-sale	(520)	(20,560)	(3,767)
financial assets	(320)	(20,300)	(0,707)
	(21,481)	(20,961)	(4,168)
Total Capital Deficiency			
Beginning	(1,503,080)	(1,535,769)	(1,535,769)
Net income/(loss) for the period	25,369	32,689	23,290
Ending	(1,477,711)	(1,503,080)	(1,512,479)
Stockholders' Equity	(84,560)	(109,409)	(102,015)

Please refer to the accompanying Notes to Unaudited Interim Consolidated Financial Statements.

CONSOLIDATED STATEMENTS OF CASH FLOWS (Amounts in Thousands)

	30-Sep-20	31-Dec-19	30-Sep-19
	•		•
Cash flows from operating activities			
Income (loss) before income tax	36,929	46,645	33,698
Adjustments for:			
Depreciation & amortization	2,411	12,313	10,648
Payables written off	-	-	
Interest Income	(15)	(9)	(3
Unrealized foreign exchange gain	-	2	2
Gain on sale of available-for-sale financial assets	-		(121
Dividend Income	(1,653)	(2,368)	(1,745
Operating income before working capital changes	37,672	56,583	42,480
Decrease (increase) in:			
Receivables	(31,600)	(44,097)	(40,074
Prepaid expense and other current assets	2,991	4,054	3,00
Increase (decrease) in:			
Trade Payables and other current liabilities	1,402	170	(637
Amounts owed to related parties	-	-	`
Cash generated from (absorbed by) operations	10,465	16,710	4,776
Dividend received	1,653	2,368	1,745
Interest received	15	9	(
Net cash provided by (used in) operating activities	12,133	19,087	6,524
Cash flows from investing activities			
Proceeds from sale of AFS financial assets	-	1,901	496
Acquisition of AFS financial assets	(15,092)	(7,104)	(4,158
Additions to property, plant and equipment			
Net cash provided by (used in) investing activities	(15,092)	(5,203)	(3,662)
Cash flows from a financing activity			
Payment of borrowings	-	(5,173)	(5,170
Net cash used in financing activity	-	(5,173)	(5,170
Effects of Foreign Exchange Rates on Cash in Banks	-	(2)	(2
Net increase (decrease) in cash in banks	(2,959)	8,709	(2,311)
Cash in banks at beginning of year	13,025	4,316	4,310
Cash in banks at end of year	10,065	13,025	2,009

NOTES TO UNAUDITED INTERIM CONSOLIDATED FINANCIAL STATEMENTS FOR THE NINE MONTHS ENDED SEPTEMBER 30, 2020 AND 2019

1. Corporate information

Steniel Manufacturing Corporation (STN or the "Parent Company") was incorporated and registered with the Philippine Securities and Exchange Commission (SEC) on September 13, 1963. The Parent Company and its subsidiaries (the "Group)" are engaged in the manufacturing, processing, and selling of all kinds of paper products, paper board and corrugated carton containers, and all other allied products and processes. The Parent Company shares of stocks are listed for trading at the Philippine Stock Exchange Inc. (PSE).

On September 11, 2013, the SEC approved the Amended Articles of Incorporation of the Parent Company, extending the corporate life for another fifty (50) years from September 13, 2013.

On February 20, 2019, the President of the Philippines signed into law the Republic Act No. 11232 or the Revised Corporation Code of the Philippines (Revised Code). The Revised Code expressly repeals Batas Pambansa Blg. 68 or the Corporation Code of the Philippines. Section 11 of the Revised Code states that a corporation shall have perpetual existence unless the articles of incorporation provides otherwise. Corporations with certificates of incorporation issued prior to the effectivity of this Revised Code, and which continue to exist, shall have perpetual existence, unless the corporation, upon vote of its stockholders representing a majority of its outstanding capital stock, notifies the SEC that it elects to retain its specific corporate term pursuant to its articles of incorporation: Provided, that any change in the corporate term under this section is without prejudice to the appraisal right of dissenting stockholders in accordance with the provisions of this Revised Code. The Revised Code took effect on February 23, 2019.

Following a decision made by the Board of Directors (BOD) in 1996 to reorganize the Group, the Parent Company ceased manufacturing operations in June 1997 due to continuing business losses. As a result, reorganization of the Group was carried out and completed with the Parent Company's principal activity now limited to holding of investments.

The ultimate parent of the Group is Steniel (Netherlands) Holdings B.V. (SNHBV), incorporated in the Netherlands and is the registered owner of 82.2716% of the shares of the Group. The remaining 17.7284% of the shares are widely held.

Consequent to the restructuring of the loan in 2010, remaining unissued capital stock of the Parent Company totaling 123,818,000 shares were issued to Roxburgh Investment Limited (Roxburgh) to reduce the Parent Company's outstanding debts (Notes 12 and19). The issuance of shares resulted to recognition of additional paid in capital. As a result, Roxburgh owns 12.3818% of the Parent Company, while the ownership of SNHBV as well as the public have been reduced to 72.0849% and 15.5333%, respectively.

The Parent Company Company's registered address and principal office is located at Gateway Business Park, Barrio Javalera, Gen. Trias, Cavite, Philippines.

The unaudited interim consolidated financial statements of the Company and its subsidiaries have been approved and authorized for issuance by the Company's Board of Directors on October 29, 2020

2. Basis of Preparation

The accompanying unaudited interim consolidated financial statements have been prepared in compliance with Philippine Financial Reporting Standards (PFRSs). PFRSs are based on International Financial Reporting Standards (IFRS) issued by the International Accounting Standards Board (IASB). PFRS, which are issued by the Philippine Financial Reporting Standards Council (FRSC), consist of PFRS, Philippine Accounting Standards (PAS), and Philippine Interpretations.

The preparation of the financial statements in compliance with Philippine Financial Reporting Standards (PFRS) requires management to make estimates and assumptions that affect the amounts reported in the financial statements and accompanying notes. The estimates and assumptions used in the accompanying unaudited interim consolidated financial statements are based upon management's evaluation of relevant facts and circumstances as of the date of the unaudited condensed consolidated financial statements. Actual results could differ from such estimates.

The unaudited interim consolidated financial statements include the accounts of Steniel Manufacturing Corporation and its subsidiaries. The unaudited consolidated financial statements are presented in Philippine peso (Php), and all values are rounded to the nearest thousands except when otherwise indicated.

3. Summary of Significant Accounting Policies

The accounting policies set out below have been applied consistently to all periods presented in the consolidated financial statements, except for the changes in accounting policies as explained below.

Adoption of New and Amended Standards and Interpretation

The Philippine Financial Reporting Standards Council (FRSC) approved the adoption of a number of new and amended standards and interpretation as part of PFRS.

The Group has adopted the following new standards, amendments to standards and interpretations starting January 1, 2019 and accordingly, changed its accounting policies. Except as otherwise indicated, the adoption of the new and amended standards and interpretation did not have any significant impact on the consolidated financial statements.

■ PFRS 16, Leases, supersedes PAS 17, Leases, and the related Philippine Interpretations. The new standard introduces a single lease accounting model for lessees under which all major leases are recognized on-balance sheet, removing the lease classification test. Lease accounting for lessors essentially remains unchanged except for a number of details including the application of the new lease definition, new sale-and-leaseback guidance, new sub-lease guidance and new disclosure requirements. Practical expedients and targeted reliefs were introduced including an optional lessee exemption for short-term leases (leases with a term of 12 months or less) and low-value items, as well as the permission of portfolio-level accounting instead of applying the requirements to individual leases. New estimates and judgmental thresholds that affect the identification, classification and measurement of lease transactions, as well as requirements to reassess certain key estimates and judgments at each reporting date were also introduced.

The Group has adopted PFRS 16 using the modified retrospective approach, under which the cumulative effect of initial application is recognized in retained earnings as of January 1, 2019. Accordingly, the comparative information has not been restated and is presented, as previously reported, under PAS 17 and related interpretations.

The adoption of PFRS 16 has no significant impact on the consolidated financial

statements since the Group is a lessor in its lease agreement.

Philippine Interpretation IFRIC 23, *Uncertainty over Income Tax Treatments*. The interpretation clarifies how to apply the recognition and measurement requirements in PAS 12, *Income Taxes*, when there is uncertainty over income tax treatments. Under the interpretation, whether the amounts recorded in the consolidated financial statements will differ to that in the tax return, and whether the uncertainty is disclosed or reflected in the measurement, depends on whether it is probable that the tax authority will accept the chosen tax treatment. If it is not probable that the tax authority will accept the chosen tax treatment, the uncertainty is reflected using the measure that provides the better prediction of the resolution of the uncertainty - either the most likely amount or the expected value.

The interpretation also requires the reassessment of judgments and estimates applied if facts and circumstances change - e.g., as a result of examination or action by tax authorities, following changes in tax rules or when a tax authority's right to challenge a treatment expires.

- Prepayment Features with Negative Compensation (Amendment to PFRS 9, Financial Instruments).
 - Prepayment Features with Negative Compensation. The amendment clarifies that a
 financial asset with a prepayment feature could be eligible for measurement at
 amortized cost or FVOCI irrespective of the event or circumstance that causes the
 early termination of the contract, which may be within or beyond the control of the
 parties, and a party may either pay or receive reasonable compensation for the early
 termination.
 - Modification of Financial Liabilities. The amendment to the Basis for Conclusions on PFRS 9 clarifies that the standard provide an adequate basis for an entity to account for modifications and exchanges of financial liabilities that do not result in derecognition and the treatment is consistent with the requirements for adjusting the gross carrying amount of a financial asset when a modification does not result in the derecognition of the financial asset - i.e. the amortized cost of the modified financial liability is recalculated by discounting the modified contractual cash flows using the original effective interest rate and any adjustment is recognized in the consolidated statements of comprehensive income.
- Plan Amendment, Curtailment or Settlement (Amendments to PAS 19, Employee Benefits). The amendments clarify that on amendment, curtailment or settlement of a defined benefit plan, an entity now uses updated actuarial assumptions to determine its current service cost and net interest for the period. The effect of the asset ceiling is disregarded when calculating the gain or loss on any settlement of the plan and is dealt with separately in other comprehensive income.
- Annual Improvements to PFRS Cycles 2015 2017 contain changes to four standards to which the following are applicable to the Group:
 - Income Tax Consequences of Payments on Financial Instrument Classified as Equity (Amendments to PAS 12). The amendments clarify that all income tax consequences of dividends, including payments on financial instruments classified as equity, are recognized consistently with the transactions that generated the distributable profits i.e., in profit or loss, other comprehensive income or equity.
 - Borrowing Costs Eligible for Capitalization (Amendments to PAS 23, Borrowing Costs).

The amendments clarify that the general borrowings pool used to calculate eligible borrowing costs excludes borrowings that specifically finance qualifying assets that are still under development or construction.

Borrowings that were intended to specifically finance qualifying assets that are now ready for their intended use or sale, or any non-qualifying assets, are included in that general pool.

Amended Standards and Framework Issued But Not Yet Adopted

A number of amended standards and framework are effective for annual periods beginning after January 1, 2019 and have not been applied in preparing the consolidated financial statements. Unless otherwise indicated, none of these is expected to have a significant impact on the consolidated financial statements.

The Group will adopt the following amended standards and framework on the respective effective dates:

- Amendments to References to Conceptual Framework in PFRS sets out amendments to PFRS, their accompanying documents and PFRS practice statements to reflect the issuance of the revised Conceptual Framework for Financial Reporting in 2018 (2018 Conceptual Framework). The 2018 Conceptual Framework includes:
 - (a) a new chapter on measurement;
 - (b) guidance on reporting financial performance;
 - (c) improved definitions of an asset and a liability, and guidance supporting these definitions; and clarifications in important areas, such as the roles of stewardship, prudence and measurement uncertainty in financial reporting.

Some standards, their accompanying documents and PFRS practice statements contain references to, or quotations from, the International Accounting Standards Committee's Framework for the Preparation and Presentation of Financial Statements adopted by the IASB in 2001 or the Conceptual Framework for Financial Reporting issued in 2010. The amendments update some of those references and quotations so that they refer to the 2018 Conceptual Framework, and makes other amendments to clarify which version of the Conceptual Framework is referred to in particular documents.

The amendments are effective for annual periods beginning on or after January 1, 2020.

Definition of a Business (Amendments to PFRS 3, Business Combination). The amendments narrowed and clarified the definition of a business. The amendments also permit a simplified assessment of whether an acquired set of activities and assets is a group of assets rather than a business. The amendments: (a) confirmed that a business must include inputs and a process, and clarified that the process must be substantive and the inputs and process must together significantly contribute to creating outputs; (b) narrowed the definitions of a business by focusing the definition of outputs on goods and services provided to customers and other income from ordinary activities, rather than on providing dividends or other economic benefits directly to investors or lowering costs; and (c) added a test that makes it easier to conclude that a company has acquired a group of assets, rather than a business, if the value of the assets acquired is substantially all concentrated in a single asset or group of similar assets.

The amendments apply to business combinations and asset acquisitions in annual reporting periods beginning on or after January 1, 2020, with early application permitted.

 Definition of Material (Amendments to PAS 1, Presentation of Financial Statements and PAS 8, Accounting Policies, Changes in Accounting Estimates and Errors). The amendments refine the definition of what is considered material. The amended definition of what is considered material states that such information is material if omitting. misstating or obscuring it could reasonably be expected to influence the decisions that the primary users of general purpose financial statements make on the basis of those financial statements, which provide financial information about a specific reporting entity. The amendments clarify the definition of what is considered material and its application by: (a) raising the threshold at which information becomes material by replacing the term expected 'could influence' with 'could reasonably be to influence': (b) including the concept of 'obscuring information' alongside the concept of 'omitting' and 'misstating' information in the definition; (c) clarifying that the users to which the definition refers are the primary users of general purpose financial statements referred to in the Conceptual Framework; (d) clarifying the explanatory paragraphs accompanying the definition; and (e) aligning the wording of the definition of what is considered material across PFRS and other publications. The amendments are expected to help entities make better materiality judgments without substantively changing existing requirements.

The amendments apply prospectively for annual periods beginning on or after January 1, 2020, with early application permitted.

4. Cash and cash equivalents

Cash at September 30 consist of cash on hand and in banks. Cash in banks earn interest at the prevailing bank deposit rates between 0.225% to 0.625%.

5. Trade and other receivables

Trade receivables consist of:

	Sept. 30, 2020	Dec. 31, 2019	Sept. 30, 2019
Trade Receivables	35,480	35,480	35,480
Allowance for doubtful accounts	35,480	(35,480)	(35,480)
	-	70,960	70,960
Non-trade receivables:			
Other receivables	95,065	63,465	59,439
Allowance for doubtful accounts			
	95,065	63,465	59,439

6. **Prepaid Expenses and Other Current Assets**

Prepaid expenses and other current assets consist of:

	Sept. 30, 2020	Dec. 31, 2019	Sept. 30, 2019
Creditable withholding taxes	50,387	61,448	60,696
Input VAT	41,310	44,800	43,090
Advances to suppliers			
Other prepayments			
	91,697	106,248	103,786
Allowance for doubtful accounts	(15,494)	(15,494)	(7,993)
	76,203	90,754	95,793

7. Assets held-for-sale

This pertains to remaining assets and shares of stocks in an associate held for sale pursuant to the provisions of the Amended Agreement. The assets and shares are measured at lower of the carrying amount and fair value less cost to sell.

8. Accounts payables and other liabilities

Accounts payables and other liabilities consist of:

	Sept. 30, 2020	Dec. 31, 2019	Sept. 30, 2019
Trade Payables	16,995	15,585	14,919
Accruals and others	732	740	600
	17,727	16,325	15,518

9. Long-term Borrowings

Long-term borrowings consist of:

	Sept. 30, 2020	Dec. 31, 2019	Sept. 30, 2019
Current portion:			
Greenkraft Corporation	190,552	190,552	189,671
Roxburgh Investments Limited			5,632
	190,552	190,552	195,302
Net of Current portion:			
Greenkraft Corporation	10,917	10,917	11,799
Roxburgh Investments Limited	138,093	138,093	132,461
	149,010	149,010	144,259
	339,562	339,562	339,562

The above secured loans were originally obtained from the lenders under the Omnibus Agreement's revolving working capital facility with annual interest rates.

A substantial portion of the property and equipment of the Company and its subsidiaries, and present and future receivables and inventories of its subsidiaries are used as collateral for the term loans and revolving capital facilities in accordance with the Omnibus Agreement. Further, the Omnibus Agreement provides for certain affirmative and negative covenants subject for compliance by the Company and its subsidiaries, with respect to, among others, (a) restriction on the declaration of dividends, incurrence of significant capital expenditures and commitments, and merger or consolidation; and (b) maintenance of current and debt-to-equity ratios of at least 1:1 and 1.5:1, respectively. Requirements on certain financial ratios were not met.

The Company failed to settle its outstanding short-term and long-term loans which were supposed to mature at various dates in 2004, 2005, and 2006 and was declared by the lending banks in default on May 24, 2006. During the last quarter of 2006, a lending bank informed the Company of the assignment and sale of its outstanding balance of the loan to Greenkraft Corporation, a third party. Similarly, another lending bank advised the Company in June 2007 that it has also assigned its titles and rights relative to the loan to Investments 2234 Philippines Fund I (SPV-AMC), Inc. and in 2010, the latter assigned its titles and rights to the loan to Greenkraft Corporation. In 2009, the other lending bank also assigned its title and rights to the loan to Roxburgh Investments Limited.

On October 14, 2010, Greenkraft Corporation assigned its loans receivables amounting to P296,510 thousand to Roxburgh Investments Limited.

Consequently, the Company and its major creditors/lenders signed the Amended Agreement on October 15, 2010. The restructuring of the loan finally resolved the default situation. The Company's accrued interest which was capitalized as part of the loan principal in 2010 in accordance with the Amended Agreement, was condoned during the year by its major creditors amounting to P294,634 thousand. In addition, the accrued interest in 2010 amounting to P13,052 thousand was also reversed in 2011 in relation to the 2-year grace period provided by its creditors. In 2013, the creditors/lenders granted STN two (2) years extension of principal repayment, reduction of interest rate from 6% p.a. to 2% p.a. for the first five (5) years and further waive interest charges until January 1, 2016. In 2017, the creditors have waived the interest expense from January 1, 2017 to December 31, 2017. The creditors continue their support to the company by granting another year of interest free obligation commencing from January 1, 2018.

10. Share capital

Share capital as at June 30, 2020 and December 31, 2019 consist of:

	No. of	Par value	
	Shares	per share	Amount
Authorized	1,000,000,000	1	1,000,000,000
Issued and outstanding	1,000,000,000	1	1,000,000,000

11. Others

(a) Commitments and contingent liabilities

In the normal course of business, the Group has various outstanding commitments and contingent liabilities, such as guarantees, commitments to extend credit facilities, commitments on lease, and suits/claims under litigation which are not shown in the consolidated financial statements.

In the opinion of the management of the Group, based on the advice of its external legal counsels, the ultimate disposition of the foregoing commitments and contingencies will not have a significant effect on the consolidated financial condition or operating results of the Group.

(b) Related party transactions

Related party relationship exists when one party has the ability to control, directly or indirectly through one or more intermediaries, the other party or exercise significant influence over the other party in making financial and operating decisions. Such relationship also exists between and/or among entities which are under common control with the reporting enterprise, or between and/or among the reporting enterprises and their key management personnel, directors, or its shareholders. In considering each possible related party relationship, attention is directed to the substance of the relationship, and not merely the legal form.

* * * * *

Part 1: PERFORMANCE INDICATORS

The following key performance indicators have been identified in measuring the performance of the Company: a) sales revenues, b) operating expenses, c) income from operations, and d) financial ratios. Key performance indicators are expressed in absolute peso amounts. These indicators are monitored on a periodic basis and are compared against targets set at the beginning of each year.

Revenues Consolidated revenue generated for the Nine months ended September 30, 2020 was recorded at Peso 40 million arising from leasing the remaining machineries of the company to a related party. Terms and conditions of the rental agreement was modified to effect the temporary suspension of the leasing charges upon request of the lessee effective September 1, 2020 due to major business reverses brought by COVID 19 pandemic until business will stabilizes in the region.

Operating expenses Operating cost expenses on a consolidated basis was kept sustainably controlled at its minimum.

Income/(loss) from operations Net income from operations for the nine months ended September 30, 2020 was recorded at Php 25.369 million slightly higher compared to Php 23.290 million of the same period last year. No rental income was recognized for the month of September, 2020 however, compensated by lower depreciation. In addition to this, Cash dividends from investments in stocks also contributed to the net income reported.

Financial ratiosConsolidated current assets as at September 30, 2020 amounted to Peso 301.933 million while current assets as at the same reporting date totaled Peso 277.837 million. The increase was due to the extended collection period for the leasing contract. Consolidated current liabilities as at September 30, 2020 totaled Peso 302.056 million while current liabilities as at the same reporting date last year totaled Peso 304.598 million. Repayments of Principal obligations are being suspended until December 31, 2020. Working capital ratio for the current quarter is 1. Working capital ratio is computed as the ratio of current assets over current liabilities. Debt-to-equity ratio is not computed for the current quarter because of the negative equity balance.

Part 2: MANAGEMENT DISCUSSION AND ANALYSIS

General Information and Group Structure

Operating Segments

The Group's operating segments are organized and managed separately according to the nature of the products and services provided, with each segment representing a strategic business unit that offers different products and serves different markets.

The only reporting subsidiary of STN is SCPC. As such, SCPC is the sole operating company of the Group and is primarily engaged in the manufacturing, processing and selling of all kinds of paper products, paper board and corrugated carton containers, and lease of properties. The other components of the Group, STN and TPC has ceased operations in 2006 and 2008, respectively. TPC has merged with SCPC in 2018.

Hence, SCPC represents the only reportable segment of the Group. Operations of SCPC

was limited only to leasing of properties in 2019 and 2018.

Status of Operations

The Group has temporarily ceased its principal operations and has incurred recurring losses in prior years. As at September 30, 2020 and December 31, 2019 a deficit of P1,477.71 million and P P1,503.08 million respectively was registered reducing the capital deficiency of P84.56 million and P P109.41 million as at September 30, 2020 and December 31, 2019, respectively. These conditions, among others, indicate the existence of a material uncertainty which may cast significant doubt about the Group's ability to continue as a going concern. The consolidated financial statements have been prepared on a going concern basis, which assumes that the Group will continue in existence.

With all the above matters, management believes that the Group's ability to continue operating as a going concern depends on the fulfillment of the restructuring plan and its ability to generate sufficient cash flows to meet its maturing obligations and the terms and conditions of the restructuring plan, which will contribute to the positive improvement of the operations; and ultimately to attain profitability. As part of management's plan, the Group will continue to lease out its idle machinery and equipment to generate income. Further, on July 17, 2019, the BOD and Stockholders of the Parent Company approved the acquisition of shares of Steniel Mindanao Packaging Corporation (SMPC) through a share swap transaction wherein all shareholders of SMPC will exchange all their shares in SMPC for shares of the Parent Company. On the same date, the BOD and Stockholders also approved the conversion of loans from Greenkraft Corporation and Roxburgh Investments Limited into common shares in the Parent Company. To accommodate the transactions discussed above, the BOD and Stockholders approved the amendment of the Articles of Incorporation to increase the authorized capital stock from P1 billion, divided into one billion common shares to P2 billion, divided into two billion common shares with par value of P1 per share (Notes 12 and 19).

There are no known trends, events or uncertainties that will have a material impact on the Group's future operations except those that have already been disclosed in the foregoing.

Results of Operations

Consolidated revenue for the Nine months ended September 30, 2020 was recorded at Peso 40 million from the leasing activity.

Operating cost and expenses on a consolidated basis for the nine months ended September 30, 2020 decreased due to fully depreciated machineries. Operating cost are continuously monitored at its minimum.

There are no financing charges recognized during the nine months of 2020 as the creditors waived the interest charges for the year 2020.

Operating Plans

The Company's key strategies are focused towards leasing the remaining machineries and equipment to a related party in Davao at the same time continuously make use of available financial assets to augment revenues.

Financial Conditions

Consolidated current assets as at September 30, 2020 amounted to Peso 301.933 million while current assets as at the same reporting date totaled Peso 277.837 million. The increase was mainly due to the sustained leasing contract with agreed longer terms. Consequently, consolidated current liabilities as at September 30, 2020 totaled Peso 302.056 million while current liabilities as at the same reporting date last year totaled Peso 304.598 million. Payment for the Principal obligations pertaining to the loans were suspended as agreed by the creditors and further extended waiver of all accruing interests thereon until December 31, 2020. Working capital ratio for the current quarter is at 1.01. Working capital ratio is computed as the ratio of current assets over current liabilities. Debt-to-equity ratio is not computed for the current quarter because of the negative equity balance.

There are no significant capital expenditures during the period.

There are no events that will trigger direct or contingent financial obligation that is material to the company and there are no off-balance sheet transactions or arrangements with any unconsolidated entity or other person during the period being reported. Consolidated total assets as at September 30, 2020 amounted to Peso 366.505 million with an improvement compared to Peso 346.842 million as at the same period last year.

Steniel Manufacturing Corporation and Subsidiaries Trade and Other Receivables As at September 30, 2020

	Amount
	(in 000 Php)
Trade Receivables	
1 to 60 days	
61 to 120 days	16,050
Over 120 days	114,495
	130,545
Allowance provision	(35,480)
Net	95,065
	_
Other Receivables	
Creditable withholding taxes	50,387
Input VAT	41,310
Advances to suppliers	
	91,697
Allowance for doubtful accounts	(15,494)
Net	76,203
Total Net	171,268

1. Financial Risk and Capital Management Objectives and Policies

Objectives and Policies

The Group's financial assets and liabilities, comprising mainly of cash in banks, receivables, investment in equity instruments, trade payables and other current liabilities, amounts owed to related parties and borrowings, are exposed to a variety of financial risks: liquidity risk, credit risk and market risk (includes foreign currency risk, and interest rate risk). Management ensures that it has sound policies and strategies in place to minimize potential adverse effects of these risks on the Group's financial performance.

Risk management is carried out through the policies approved by the BOD. They identify and evaluate financial risk. The BOD provides principles on overall risk management and on specific areas such as liquidity risk, credit risk and market risk.

Liquidity Risk

Liquidity risk pertains to the failure of the Group's to discharge its obligations and commitments. The tight cash position limits its obligation to take advantage of increasing demands. The Group's financial liabilities include trade payables and other current liabilities, amounts owed to related parties and borrowings (Notes 11, 12 and 13).

Owing to the existence of conditions which cast material uncertainty on the Group's ability to continue as a going concern in the near future, as discussed in Note 1, the Group is considerably exposed to the risk of not being able to raise on a timely basis sufficient funds to meet its loan and other commitments. The Group regularly monitors its cash position, continuously negotiates with creditors for new credit terms and depends on the financial support from its operating subsidiary and shareholders to meet its obligation as they fall due.

The remaining assets subject to dacion en pago under the provisions of the Amended Agreement pertain to investment in common and preferred shares of SLC with fair value of P190.55 million with reference to the municipality zonal value of land owned by SLC. Upon completion of this transaction, the balance of borrowings will be significantly reduced.

Credit Risk

Credit risk is the risk of financial loss to the Group if a counterparty to a financial instrument fails to meet its contractual obligations. Credit risk arises from deposits with banks and receivables. Cash transactions are limited to high-credit-quality financial institutions.

The Group has established controls and procedures in its credit policy to determine and monitor the credit worthiness of its counterparties. The Group manages its credit risk mainly through the application of transaction limits and close risk monitoring. It is the Group's policy to enter into transactions with a wide diversity of creditworthy counterparties to mitigate any significant concentration of credit risk.

The Group computes impairment loss on receivables based on past collection experience, current circumstances and the impact of future economic conditions, if any, available at the reporting period.

There are no significant changes in the credit quality of the counterparties' during the year.

It is the Group's policy to maintain accurate and consistent risk ratings across the financial assets which facilitates focused management of applicable risks. The Group utilizes an

internal credit rating system based on its assessment of the quality of the financial assets.

The Group classifies its unimpaired receivables into the following credit grades:

High Grade - This pertains to accounts with a very low probability of default as demonstrated by the customer/debtor long history of stability, profitability and diversity. The customer/debtor has the ability to raise substantial amounts of funds through the public markets. The customer/debtor has a strong debt service record and a moderate use of leverage.

Medium Grade - The customer/debtor has no history of default. The customer/debtor has sufficient liquidity to fully service its debt over the medium term. The customer/debtor has adequate capital to readily absorb any potential losses from its operations and any reasonably foreseeable contingencies. The customer/debtor reported profitable operations for at least the past 3 years.

Low Grade - The customer/debtor is expected to be able to adjust to the cyclical downturns in its operations. Any prolonged adverse economic conditions would however ostensibly create profitability and liquidity issues. Operating performance could be marginal or on the decline. The customer/debtor may have a history of default in interest but must have regularized its service record to date.

The Group believes that the unimpaired amounts are past due by more than 60 days are still collectible based on historical payment behavioral analyses of the underlying counterparties' credit ratings.

Market Risk

Market risk is the risk that the changes in market prices, such as foreign exchange rates, interest rates and other market prices, will affect the Group's income or the value of its holdings in financial instruments. The objective of market risk management is to manage and control market risk exposures within acceptable parameters, while optimizing the return.

Foreign Currency Risk

The Group is exposed to foreign currency risk on its cash in banks that is denominated in US Dollars. The Group regularly monitors the outstanding balance of its cash in banks that is denominated in US Dollars and maintains them at a level responsive to the current exchange rates so as to minimize the risks related to this foreign currency denominated asset.

The Group expects that the effects of this foreign currency risk are immaterial to the consolidated financial statements.

Interest Rate Risk

Interest rate risk is the risk that the future cash flows of a financial instrument will fluctuate because of changes in market interest rates. The Group's exposures to interest rate risk relates primarily to the Group's borrowings. The Group manages its interest rate risk by limiting its borrowings to long-term loans with fixed interest rates over the term of the loan.

Share Price Changes of Investments in Equity Instruments.

The Group has investments in equity instruments traded in the Philippine Stock Exchange and are exposed to share price changes. Share price changes of investments in equity instruments arises from future commercial transactions and recognized assets and liabilities.

Fair Value Estimation of Financial Assets and Liabilities

Cash in Banks and Receivables. The carrying amounts of cash in banks and receivables approximate fair values due to the relatively short-term maturities of these financial instruments.

Investments in Equity Instruments. The fair value of quoted investments in equity instruments is determined by reference to their quoted bid prices at the reporting date (Level 1). The fair values of golf shares and country club memberships are based on cost since there is no realizable basis for fair value.

Trade Payables and Other Current Liabilities, Amounts Owed to Related Parties and Current Portion of Borrowings. The carrying amounts of trade payables and other current liabilities, amounts owed to related parties and current portion of borrowings approximate fair value due to the relatively short-term maturities of these financial instruments.

Borrowings, Net of Current Portion. Borrowings, net of current portion are reported at their present values, which approximate the cash amounts that would fully satisfy the obligations as of reporting date. The carrying amounts of the borrowings with annual interest approximate their fair values.

Capital Management

The primary objective of the Group's capital management is to ensure that it maintains a strong credit rating and healthy capital ratios in order to support its business and maximize shareholder value.

The Group manages its capital structure and makes adjustments in the light of changes in economic conditions.

The BOD has overall responsibility for monitoring capital in proportion to risk. Profiles for capital ratios are set in the light of changes in the Group's external environment and risks underlying the Group's business, operation and industry.

The Group monitors capital on the basis of debt-to-equity ratio, which is calculated as total debt divided by total equity. Total debt is defined as total liabilities, while equity is total equity as shown in the consolidated statements of financial position. The Parent Company being a listed entity is covered by the PSE requirement of 10% minimum public ownership. The Parent Company is under suspended trading status in PSE since 2006 pursuant to the PSE's Implementing Guidelines for Companies under Corporate Rehabilitation when the Company notified the PSE in a disclosure that the stockholders have approved entering into rehabilitation proceedings (Note 1).

There were no changes in the Group's approach to capital management during the year. The Group's approach to address capital deficiency is disclosed in Note 1 of the consolidated financial statements.

The Group is not subject to externally imposed capitalization requirements.

2. Events After Reporting Date

On March 8, 2020, under Proclamation 922, the Office of the President has declared a state of public health emergency and subsequently on March 16, 2020, under Proclamation 929, a state of calamity throughout the Philippines due to the spread of the Corona Virus Disease

2019 (COVID-19). To manage the spread of the disease, the entire Luzon has been placed under an Enhanced Community Quarantine (ECQ), effective from March 17, 2020 until April 12, 2020, extended until May 15, 2020. Starting May 16, 2020, the National Capital Region has been placed in a Modified Enhanced Community Quarantine (MECQ). Both the ECQ and MECQ involved several measures including travel restrictions, home quarantine and temporary suspension or regulation of business operations, among others, limiting activities related to the provision of essential goods and services.

The Group, whose significant activity is rental of properties, has not been affected by the aforesaid declaration. The Group continues its business operations and does not expect any decrease in its rent income.

As at August 19, 2020, the management assessed that the above has no significant financial impact to the Group. Management will continue to assess the impact of this calamity in 2020.

		Annex "D"
	ual Stockho	

MINUTES OF THE ANNUAL MEETING OF THE SHAREHOLDERS

OF

STENIEL MANUFACTURING CORPORATION

Held on July 17, 2019 at Gateway Business Park, Brgy. Javalera, General Trias, Cavite at 1 p.m.

STOCKHOLDERS PRESENT:

	No. of Shares	<u>Percentage</u>		
Total shares issued and outstanding Stockholders Present and Represented	1,000,000,000 844,670,040	100% 84.46%		
In Person or by proxy				

DIRECTORS PRESENT:

Nixon Y. Lim - Chairman of the Board

Mark O. Vergara - President/CEO

Eliza C. Macuray - Vice President/CFO
Kenneth George D. Wood - Independent Director
Adam Anthony S. Cabe III - Independent Director
Rhea M. Alarcon - Independent Director

ALSO PRESENT:

Mia M. Ormita - Corporate Secretary

Danniel Roy D. Amorin - Assistant Corporate Secretary

PROCEEDINGS

I. CALL TO ORDER

Mr. Nixon Y. Lim, Chairman of the Board of Directors, called the meeting to order and presided over the same. Atty. Mia M. Ormita, the Corporate Secretary, recorded the minutes of the proceedings.

STENIEL MANUFACTURING CORPORATION

Minutes of the Annual Meeting of the Shareholders Held on July 17, 2019

II. CERTIFICATION OF NOTICE AND QUORUM

At the request of the Chairman, the Corporate Secretary certified that notices of the Annual Meeting of the Shareholders together with the agenda and the Definitive Information Statement of **STENIEL MANUFACTURING CORPORATION** (the "Corporation") were sent out starting June 26, 2019 to all stockholders of record as of June 14, 2019, by personal delivery and by mail. Based on the record of attendance, a total of 844,670,040 common shares, constituting 84.46% of the total outstanding capital stock of the Corporation as of record date are present or represented at the meeting. Thus, the Corporate Secretary certified that there was a quorum to transact business. Thereupon, the Chairman declared the presence of a quorum and called the meeting to order.

III. APPROVAL OF MINUTES OF 2018 ANNUAL SHAREHOLDERS' MEETING

The Chairman presented for approval the Minutes of the Annual Stockholders' Meeting held on July 31, 2018. Upon motion duly made and seconded, the stockholders unanimously approved the minutes of the last meeting of the shareholders held on July 31, 2018.

IV. APPROVAL OF MANAGEMENT'S REPORT AND FINANCIAL STATEMENTS

The Chairman gave a report on the operations of the Corporation for the fiscal year 2018 and on the Audited Financial Statements as of December 31, 2018.

After the report on operations, the floor was opened for questions from the shareholders. There were no questions from the shareholders.

Upon motion duly made and seconded, the shareholders approved Management's Report and the Audited Financial Statements of the Corporation for the year ended December 31, 2018 prepared by KPMG R.G. Manabat & Co.

V. APPROVAL AND RATIFICATION OF ALL ACTS OF THE BOARD OF DIRECTORS AND MANAGEMENT DURING THEIR TERM OF OFFICE

The Chairman presented for approval the acts and proceedings of the Board of Directors, Board Committees and Management of the Corporation during their last term. Upon motion duly made and seconded, the shareholders unanimously ratified and approved all acts of the Board of Directors, its committees and of Management during their term of office.

VI. ELECTION OF DIRECTORS

The Chairman called upon the Corporate Secretary to read the names of the nominees to the Board. The Corporate Secretary presented to the shareholders the following nominees to the Board of Directors of the Corporation for the year 2019 to 2020:

Name Position

Mark O. Vergara Nixon Y. Lim Eliza C. Macuray Esteban C. Ku

Kenneth George D. Wood - Independent Director Adam Anthony S. Cabe III - Independent Director Rhea M. Alarcon - Independent Director

A motion was then made to declare that all unqualified votes be cast in favor of the nominees, considering that there are only seven (7) nominees to the seven (7) seats of the Board. The motion having been duly seconded, the above-named nominees were declared elected members of the Board of Directors for the year 2019 to 2020 and until such time as their respective replacements shall have been elected and qualified.

VII. ACQUISITION OF SHARES OF STENIEL MINDANAO PACKAGING CORPORATION

Upon motion duly made and seconded, the shareholders approved the following resolutions to acquire Steniel Mindanao Packaging Corporation ("SMPC") through a share swap transaction wherein all shareholders of SMPC will exchange all their shares in SMPC for shares in the Corporation:

"RESOLVED, that Steniel Manufacturing Corporation (the Corporation) be authorized to acquire Steniel Mindanao Packaging Corporation (SMPC) through a share swap transaction wherein all shareholders of SMPC will exchange all their shares in SMPC for shares in the Corporation;

RESOLVED, FURTHER, that the Board of Directors be authorized to determine the appropriate swap ratio for said transaction, subject to confirmation by an independent third-party appraiser;

RESOLVED, **FINALLY**, that the President or any director of the Corporation be authorized to transact with or cause the submission of all pertinent documents to the relevant government agencies, to sign, execute and

deliver any and all documents and deeds, and to do any and all acts necessary and proper to give full force and effect to the foregoing resolution."

Further, the shareholders approved the delegation to the Board the authority to determine the appropriate swap ratio for said transaction, subject to confirmation by an independent third-party appraiser.

VIII. CONVERSION OF LOANS OF GREENKRAFT CORPORATION AND ROXBURGH INVESTMENTS INTO EQUITY

Upon motion duly made and seconded, the shareholders approved the following resolutions to convert the outstanding loans of the Corporation from Greenkraft Corporation and Roxburgh Investments Limited into equity in the Corporation:

"RESOLVED, that Steniel Manufacturing Corporation (the Corporation) be authorized to convert the loans of Greenkraft Corporation and Roxburgh Investments Limited amounting to Php342.18 Million into 342.18 Million shares in the Corporation;

RESOLVED, **FURTHER**, that the President or any director of the Corporation be authorized to transact with or cause the submission of all pertinent documents to the relevant government agencies, to sign, execute and deliver any and all documents and deeds, and to do any and all acts necessary and proper to give full force and effect to the foregoing resolutions."

In addition, after voting, the minority shareholders of the Corporation present or represented at the meeting representing 3,175 common shares unanimously voted to waive the requirement to conduct a rights or public offering of the shares to be issued by virtue of the debt-to-equity conversion, in compliance with the rules and regulations of The Philippine Stock Exchange, Inc.

IX. INCREASE IN AUTHORIZED CAPITAL STOCK FROM PHP1 BILLION TO PHP2 BILLION

The Corporate Secretary presented to the shareholders the proposed amendment to the Seventh Article of the Corporation's Articles of Incorporation, increasing the Authorized Capital Stock from Php1 Billion to Php2 Billion.

Upon motion duly made and seconded, the shareholders approved the following resolutions to increase the Corporation's Authorized Capital Stock from Php1 Billion to Php2 Billion:

"RESOLVED, that Steniel Manufacturing Corporation (the "Corporation") be authorized to increase its authorized capital stock from

Minutes of the Annual Meeting of the Shareholders Held on July 17, 2019

One Billion Pesos (Php1,000,000,000.00) divided into One Billion (1,000,000,000) common shares with par value of One Peso (Php1.00) per share to Two Billion Pesos (Php2,000,000,000.00) divided into Two Billion (2,000,000,000) common shares with par value of One Peso (Php1.00) per share;

RESOLVED, **FURTHER**, to amend the Seventh Article of the Articles of Incorporation of the Corporation to read as follows:

'SEVENTH: That the authorized capital stock of said corporation is **Two Billion Pesos (Php2,000,000,000.00)** divided into **Two Billion (2,000,000,000)** common shares of stock, with the par value of ONE PESO (Php1.00) per share.'

RESOLVED, **FURTHER**, that the Corporation be authorized to issue shares pursuant to the share swap and debt to equity conversions approved by the shareholders as subscriptions to the increase in the authorized capital stock in compliance with the rules of the Securities and Exchange Commission (SEC);

RESOLVED, FINALLY, that any one of the President, Corporate Secretary or any director of the Corporation be authorized to submit or cause the submission of the amended Articles of Incorporation, certified by a majority of the directors and Corporate Secretary, to the SEC and any other regulatory agency, to sign, execute and deliver any and all documents and deeds and to do any and all acts necessary and proper to give full force and effect to the foregoing resolutions."

X. APPOINTMENT OF EXTERNAL AUDITOR

The shareholders approved the re-appointment KPMG R.G. Manabat & Co. as the external auditor of the Corporation for the current fiscal year.

XI. ADJOURNMENT

There being no other matters to be discussed, the meeting was, upon motion made and duly seconded, adjourned.

CERT	ITI	ED	CO	IJΙ	ŖΈ	C	г.
	ırı	ヒロノ	w	N	ΝГ	ا . J	Ι:

MIA M. ORMITACorporate Secretary

ATTESTED BY:

NIXON Y. LIM Chairman